draft working paper for peer review only



Atlantic Spiny Dogfish

2023 Management Track Assessment Report

U.S. Department of Commerce
National Oceanic and Atmospheric Administration
National Marine Fisheries Service
Northeast Fisheries Science Center
Woods Hole, Massachusetts

Compiled 09-05-2023

This assessment of the Atlantic Spiny Dogfish (Squalus acanthias) stock is an update of the research track assessment completed in 2022, which used 2019 as the terminal year. This assessment updates commercial and recreational fishery catch data, research survey indices of abundance, and the analytical assessment models through 2022. Additionally, the initial year for this assessment is 1924 compared to 1989 for the research track assessment, and stock projections have been updated through 2026

State of Stock: Based on this updated assessment, the Atlantic Spiny Dogfish (Squalus acanthias) stock is not overfished and overfishing is not occurring (Figures 1-2). Retrospective adjustments were not made to the model results. Spawning Output in 2022 was estimated to be 190.8 (million pups) which is 101% of its target (SSB_{MSY} proxy = 188; Figure 1). The 2022 fully selected fishing mortality was estimated to be 0.02 which is 81% of the overfishing threshold proxy (F_{MSY} proxy = 0.0246; Figure 2).

Table 1: Catch and status table for Atlantic Spiny Dogfish. All weights are in (mt) recruitment is in (million pups) and F_{Full} is the fishing mortality on fully selected ages. Model results are from the current SS3 model with lambda=6.

	2013	2014	2015	2016	2017	2018	2019	2020	2021	2022
Data										
Commercial landings	7,373	10,734	8,687	12,158	8,789	6,923	7,947	8,828	4,780	4,969
Recreational landings	219	120	67	205	141	51	56	101	215	19
Commercial discards	10,226	10,368	6,803	7,078	6,609	5,402	6,964	7,422	5,955	3,884
Recreational discards	5,685	13,327	2,698	4,277	2,032	2,038	3,798	1,815	3,524	1,965
Catch for Assessment	13,222	18,242	12,350	16,289	12,403	9,854	12,059	12,683	8,490	7,122
$Model\ Results$										
Spawning Output	311.4	283.3	253.8	233.5	212.6	200	193.6	188.9	186.6	190.8
F_{Full}	0.03	0.046	0.033	0.044	0.038	0.031	0.042	0.042	0.027	0.02
Recruits	81.8	230.7	70.4	99.5	104.1	78.3	193.5	189.3	186.6	136.2

Table 2: Comparison of reference points estimated in the research track assessment and from the current assessment update. A 60% SPR proxy was used for the overfishing threshold.

	2019	2023
F_{MSY} proxy	0.025	0.025
SSB_{MSY} (million pups)	371	188 (148- 227)
MSY (mt)	N/C	7134 (5631 - 8636)
Recruits (million pups)	N/C	109.9
Over fishing	Yes	No
Overfished	No	No

Projections: Short term projections of biomass were obtained using the SS3 forecast module.

Table 3: Short term projections of total fishery catch and spawning output for Atlantic Spiny Dogfish based on a harvest scenario of fishing at F_{MSY} proxy between 2024 and 2026. The catch in 2023, 7,751 (mt) is the 2023 ACL/ACT

Year	Catch (mt)	SSB (million pups)	F_{Full}
2023	7751	196.9 (167.6 - 226.3)	0.025
Year	Catch (mt)	SSB (million pups)	F_{Full}
2024	7818	202.8 (171.9 - 233.7)	0.025
2025	7956	208.3 (177 - 239.6)	0.025
2026	8085	212.5 (180.9 - 244)	0.025

Special Comments:

• What are the most important sources of uncertainty in this stock assessment? Explain, and describe qualitatively how they affect the assessment results (such as estimates of biomass, F, recruitment, and population projections).

The lack of age and growth data induces considerable uncertainty, particularly when there is evidence that the growth parameters have changed over time. Spiny dogfish discards are uncertain, and are highly uncertain for the period before observer data was available as well as during the first years with observer data due to low sample sizes. Additionally, there is uncertainty in the assumed discard mortality rates. Results also depend on the value of weighting of the survey index (lambda), which also causes substantial uncertainty.

• Does this assessment model have a retrospective pattern? If so, is the pattern minor, or major? (A major retrospective pattern occurs when the adjusted SSB or F_{Full} lies outside of the approximate joint confidence region for SSB and F_{Full}).

This assessment had only a minor retrospective pattern. No retrospective adjustment of spawning output or fishing mortality in 2022 was required.

• Based on this stock assessment, are population projections well determined or uncertain? If this stock is in a rebuilding plan, how do the projections compare to the rebuilding schedule?

Population projections for Atlantic Spiny Dogfish, are reasonably well determined particularly because of the longevity and slow growth of this stock. This stock is not in a rebuilding plan.

• Describe any changes that were made to the current stock assessment, beyond incorporating additional years of data and the effect these changes had on the assessment and stock status.

The data weighting for the survey index was increased to lambda = 6. This both induced a better fit to the survey data and also allowed the model to match the Albatross/Bigelow calibration at large sizes.

If the stock status has changed a lot since the previous assessment, explain why this occurred.

The overfishing status of Atlantic Spiny Dogfish changed because of reduced catches in 2022 compared to the previous terminal year of 2019. This caused F to be below the overfishing threshold in 2022. Overfishing was occurring in 2019 in both the previous and current models.

• Provide qualitative statements describing the condition of the stock that relate to stock status.

Female Atlantic Spiny Dogfish have a truncated size structure, with large females being a much smaller percentage of the population than was observed historically. Although overfishing was not occurring in 2022, it was occurring during every year from 2012-2021. Because the ACL/ACT for 2023 was above the SS3 estimated OFL for that year, and projected discards are likely underestimated, it is probable that overfishing is occurring in 2023 as well.

• Indicate what data or studies are currently lacking and which would be needed most to improve this stock assessment in the future.

The Atlantic Spiny Dogfish assessment could be improved with age and growth data, as well as more studies regarding discard mortality.

• Are there other important issues? References: Chang, J-H., Sosebee, K., Hart, D.R. 2023. Stock Synthesis For Atlantic Spiny Dogfish. Appendix to this report. Spiny Dogfish Research Track Working Group. Research Track Assessment of Northwest Atlantic Spiny Dogfish. NEFSC Center Reference Document, in press.

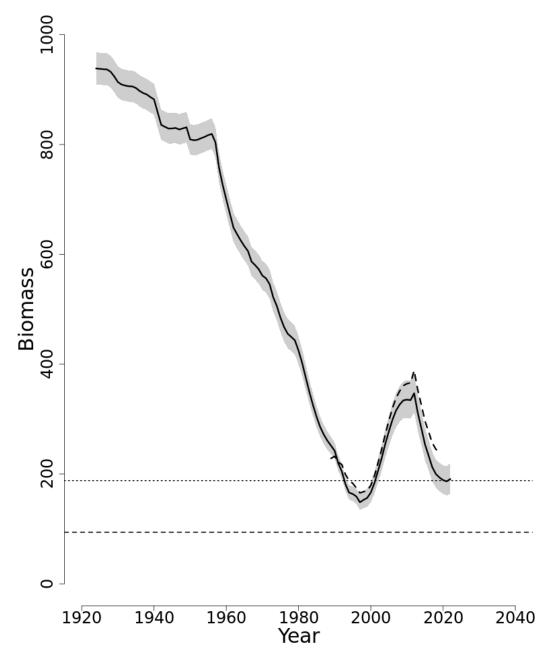


Figure 1: Trends in spawning output of Atlantic Spiny Dogfish between 1924 and 2022 from the current (solid line) and previous (dashed line) assessment and the corresponding $SSB_{Threshold}$ ($\frac{1}{2}$ SSB_{MSY} proxy; horizontal dashed line) as well as SSB_{Target} (SSB_{MSY} proxy; horizontal dotted line) based on the 2023 assessment. The approximate 95% gamma confidence intervals are shown.

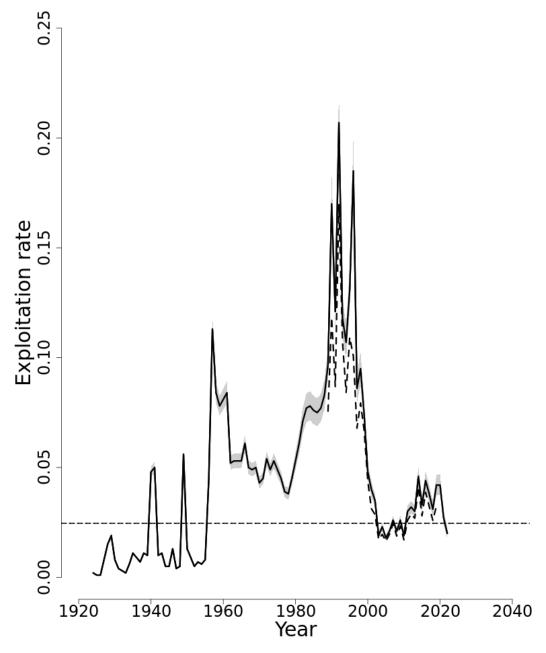


Figure 2: Trends in the fully selected fishing mortality (F_{Full}) of Atlantic Spiny Dogfish between 1924 and 2022 from the current (solid line) and previous (dashed line) assessment and the corresponding $F_{Threshold}$ $(F_{MSY} proxy{=}0.0246$; horizontal dashed line). based on the 2023 assessment. The approximate 95% gamma confidence intervals are shown.

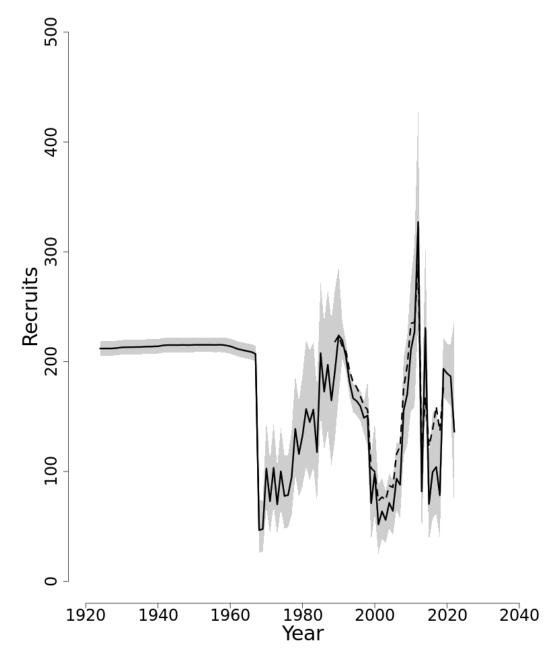


Figure 3: Trends in Recruits (million pups) of Atlantic Spiny Dogfish between 1924 and 2022 from the current (solid line) and previous (dashed line) assessment. The approximate 95% gamma confidence intervals are shown.

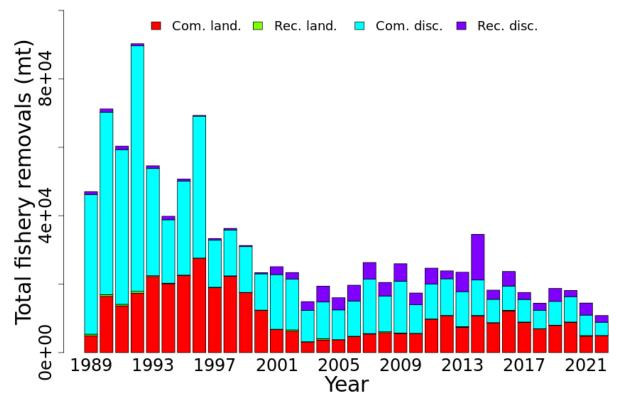


Figure 4: Total catch of Atlantic Spiny Dogfish between 1989 and 2022 by fleet (commercial, recreational, or Canadian) and disposition (landings and discards).

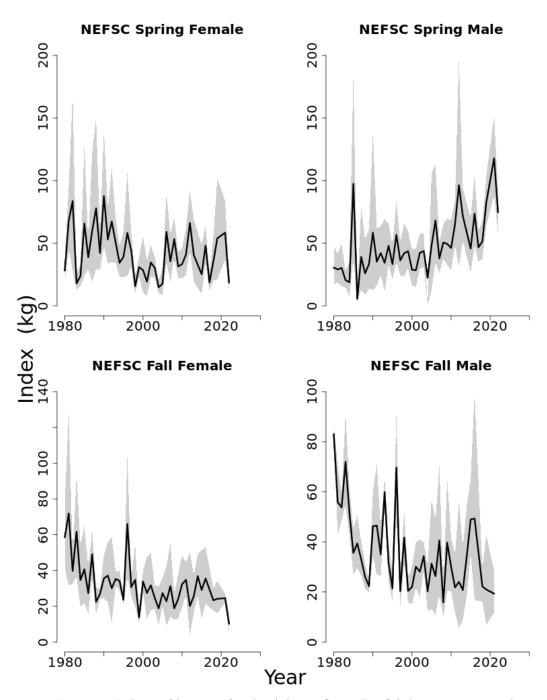


Figure 5: Indices of biomass for the Atlantic Spiny Dogfish between 1980 and 2022 for the Northeast Fisheries Science Center (NEFSC) spring and fall bottom trawl surveys; Females on the left, males on the right. The approximate 95% gamma confidence intervals are shown.