Asking Questions
About Special
Education

What is Special Education?

- Special education is designed to meet the unique needs of a student with a disability
- This is done through an Individualized Education Plan (IEP)
- The IEP can be for one student or multiple students
 - The IEP will also state if a student needs counseling, physical therapy, speech therapy, or transportation to and from school!



How does a student receive Special Education?

- Students qualify for special education services through the "Individuals with Disabilities Education Act" (IDEA)
- Must have one of 13 qualifying disabilities:
 - Autism Spectrum Disorder
 - Deaf-Blindness
 - Deafness
 - Emotional Disturbance
 - Hearing Impairment
 - Intellectual Disability
 - Multiple Disabilities

- Orthopedic Impairment
- Specific Learning Disability
- Speech or Language Impairment
- o Traumatic Brain Injury
- Visual Impairment, including Blindness
- Other Health Impairment



Sample Research Questions:

- Did the COVID-19 pandemic affect the number of students receiving special education services in any school settings?
 - Are there parts of the country with greater prevalence of students needing special education services?

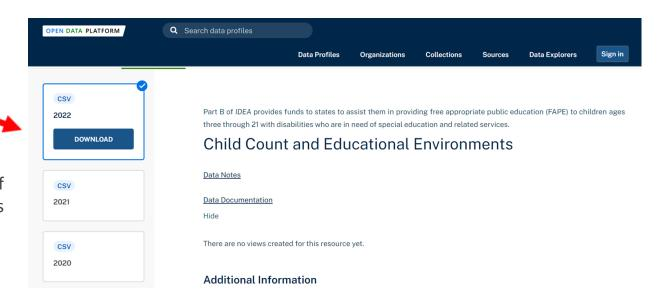


Child Count in Various Educational Environments

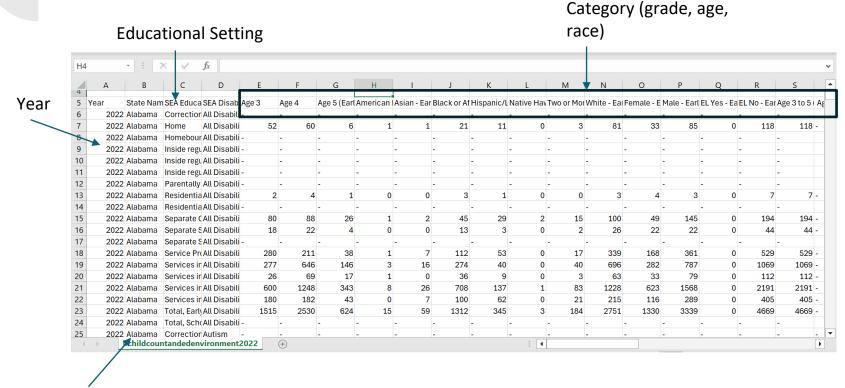
<u>Department of Education Data - Child Count and Educational Environment</u>

- 1. Click the link
- 2. Click on the year's data you want to see
- Download the dataset!

This set will show you the number of children receiving special ed services broken down by state, grade level, and educational setting.



How to Use the Dataset



State

How to Use This Data to Answer Research Questions

- Did the COVID-19 pandemic affect the number of students receiving special education services in any school settings?
 - 1. Under "year," scroll back to find dataset from 2019
 - 2. Find data for which state and school settings you wish to study
 - 3. Compare to datasets from 2020 and 2021 for the same state and school setting
 - 4. Evaluate the data and look at the trends were more or less students receiving services?

How to Use This Data to Answer a Research Question

- Are there parts of the country with greater prevalence of students needing special education services?
 - 1. Choose a few regions of the country you want to study (i.e. the northeast, the south, Midwest, west coast, etc.) and a year of data you wish to look at
 - 2. Look at the prevalence of special education across different regions and compare
 - 3. To dive even deeper... are there certain educational environments in certain regions where more students receive special education?

Sample Research Questions:

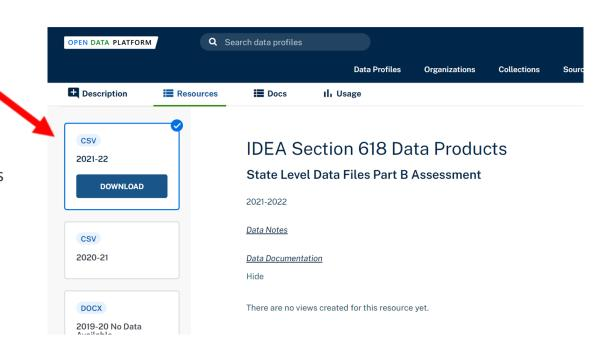
- Does any grade level receive more accommodations in a subject than others? What factors could affect this?
- Are there any states where a grade level receives more accommodations than another?

Children Receiving Special Education Accommodations Broken Down By Subject and Grade Level

Child Count By Subject and Type of Assessment

- 1. Click the link
- 2. Click on the school year you want to see data from
- Download the dataset!

This set will show you what subjects children are receiving services in and if they are receiving accommodations or are exempt from assessment.



How to Use the Dataset

Subject and Type of Accommodations State Reading Math IEP IEP Math IEP Alternate Reading Alternate Regular Assessm Regular Assessm Assessm ent Regular Assessm Reading Reading Alternate Math IEP Math IEP Alternate IEP Assessm Assessm Std Medical Non without Std Medical Non ent with without ent with Achievem Exemptio Participa Achievem Exemptio Participa 5 Year State Grade ent Total ProfandAb ProfandAb ProfandAb odations ent Total Reading IE ns ProfandAb ProfandAb Pro odations odations odations 2021-2022 ALABAMA 628 x 2021-2022 ALABAMA 615 x 2021-2022 ALABAMA 2021-2022 ALABAMA 651 x 10 2021-2022 ALABAMA 663 x 11 2021-2022 ALABAMA 12 2021-2022 ALABAMA HS 13 2021-2022 ALASKA 75 x 56 x School Year 14 2021-2022 ALASKA 36 x 15 2021-2022 ALASKA 65 x 16 2021-2022 ALASKA 17 2021-2022 ALASKA 18 2021-2022 ALASKA 6 x bassessment2021-22 II∢I

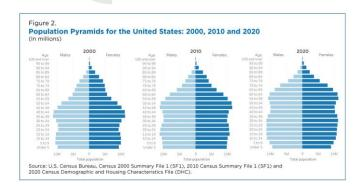
How to Use This Data to Answer a Research Question

- Does any grade level receive more accommodations in a subject than others? What factors could affect this?
 - 1. Choose a school year's data to study and choose 2 (or more) grade levels to compare between.
 - 2. Choose a subject (listed across the top of the dataset) that you want to look at.
 - 3. Compare the number of students in each grade level who received accommodations in the subject (can dive deeper and look at what accommodations they received)

How to Use This Data to Answer a Research Question

- Are there any states where a grade level receives more accommodations than another? (ex. Do third graders in PA or OH receive more accommodations? In which subject do they have more accommodations?)
 - 1. Choose a grade level that you are interested in studying and choose the states you want to compare between.
 - 2. Look at how many students in each grade level receive accommodations and compare
 - 3. To dive deeper... look at each subject and see if there are any differences between them!





The example research questions provided and the ones you may come up with might require you to look at population data to determine prevalence or percentages! You can use these tools to help your research:

Children's Bureau: Child Population Data:

https://cwoutcomes.acf.hhs.gov/cwodatasite/population/index

Public School Enrollment Reports (by grade level):

https://www.education.pa.gov/DataAndReporting/Enrollment/Pages/PublicSchEnrReports.aspx