# Camp No-Be-Bo-Sco



# Leader's Guide To Summer Camp

Northern New Jersey Council, BSA Oakland, NJ





Thank you for choosing Northern New Jersey Council's Camp NoBeBoSco! We are glad you chose to join us this summer, and look forward to helping you have a memorable camp experience.

I hope this guide provides the information that you need to have a successful and enjoyable experience at camp this summer. In addition to all of the rules and regulations of camp, the guide gives you some insights into what programs and activities to expect. Please take some time to examine the merit badge schedule. There are some requirement changes as well as changes in times we offer badges. We have also added in some new badges so please take a look. Please be sure to review adult leadership requirements. Adult registration in the BSA is required for all! Must bring proof of this to camp.

Cell Phones and other electronic devices are not to be used in and around camp. Leaders may use them with discretion in their campsites, scouts may not have them! No exceptions. Please do not allow your scouts to bring an iPhone, iPad or equivalent device to camp. These devices are not in the sport of Scout camping at NoBe.

NoBeBoSco is continuing its nearly 30 year tradition of offering a Trail to Eagle program for your older Scouts. Please realize that there are many prerequisites for the program, and this is one area where we cannot be flexible. If you prefer to have your Scouts work on these badges with a home counselor, then it is your responsibility to not sign their cards for entrance into the badge.

Uniforms: The scout uniform is an important part of scouting. Do your scouts wear jeans on their sports teams? Make sure that the leaders and the scouts in camp come with their summer uniform to wear for dinner each evening. If finances are an issue, used uniforms are often available at thrift shops. Contact your council representative if you have problems. Please do not allow your scouts or leaders to wear multicolored shorts with their scout shirts! Do not put your honor troop award at risk. At a minimum, shorts should be olive drab. Adult Leaders should be uniformed leaders! Don't embarrass your troop.

Please note that we are going to need to limit the number of leaders that each troop can bring due to the number of scouts already signed up. Please don't disappoint your adults by promising them a space at camp without first checking the number guidelines on page 42!

Marc Jenkins and Todd Scheuren will be serving as Assistant Camp Directors. Chris Brzezynski will be this year's Program Director, and Jay Fink returns again as Head Cook. Bill Kane will be back as Head Commissioner, and Bruce Lemken also returns as Range Dir. Please feel free to contact me at anytime--usually you get my machine, so please do leave a message! Email is the best choice to contact me.

Yours In Scouting, Bob Johnson 537 Newtown Road Berwyn, PA 19312 610-687-3152 rjohnson@gvsd.org

Marc Jenkins 55 Hartland Ave. Emerson, NJ 07630 201-310-1830 marc@nobebosco.org Todd Scheuren 336 Tennis Ave Glenside, PA 19038 215-885-2449 tscheuren@umtsd.org

# Updates to The Guide for 2016

### New Merit Badges:

This summer we are adding Photography and Electricity merit badge. See the merit badge list for times.

### Guide Formatting:

Most of the guide has been reformatted to be clearer to read. Check to see if some of the charts and lists are multiple pages now.

### Time Changes:

Climbing Merit Badge has been moved from the afternoon to the morning periods. Free climb has also been moved the morning session.

### A Note On Cooking Merit Badge:

The Boy Scouts have once again changed this badge. Scouts who come to camp with the prerequisites should be able to earn the badge. Scouts who have partials under the previous requirements should speak to the counselors at the beginning of the week. Scouts who stay for the extra cooking period will be able to complete requirement 5.

# **Table of Contents**

2016 Camp Schedule	5
Camp Fees, Reservations, Refunds	5
Camp Leadership	6
Camp Check-In / Check Out Procedures  Suggested Items For A Smooth Check-In  Visitors in Camp  Camp Check Out Procedures	7 8
Camp Health and Safety Information	9
General Information Visitors Trading Post Quartermaster Dining Hall Dietary Needs	14 15 15 15
Typical Daily Schedule	16
Camp Program	16
Merit Badge Information  Merit Badge Sign Up  Advanced Preparation / Merit Badge Partials  Merit Badge Schedule: February Printing  Merit Badge Schedule By Time Period: February Printing  Merit Badge Prerequisites: February Printing	17 17 18 19
CAMP WIDE ACTIVITIES  Campfires  Camp Wide Events  Troop Activities  Patrol Activities  Individual Activities	23 23 24
Trail to EagleTrail to Eagle Prerequisites	
Camp Emergency Procedures	30
Camp Map	33
Directions To Camp	34
Camp Promotional Flyer	41
Summer Camp Roster	
Guide to Number of Leaders and Number of Free Leaders/Refund Info	

# 2016 Camp Schedule

July 3 to July 9	Week 1
July 10 to July 16	Week 2
July 17 to July 23	Week 3
July 24 to July 30	Week 4
July 31 to August 6	Week 5
August 7 to August 13	Week 6

Camp will not open until 1PM each Sunday The Camp office will be closed until then.

# **Camp Fees, Reservations, Refunds**

Scout With Own Troop \$395 per week early bird

\$445 if payment is made after April 15

Scout Without Troop (Provisional) \$445 per week early bird

\$495 if payment is made after April 15

A camp patch is included with each Scout payment. There are NO partial week fees, a Scout always pays for a full week.

**Leader's Fee:** This year's leader fee is \$125. We will follow a system that is like previous years. A chart that lists the exact numbers is on page \_\_\_. It is basically one leader free for each 8 Scouts, but check the chart to be sure.

**Leader's Count:** To allow more Scouts to attend camp the number of leaders allowed for each troop are based on your Scouts attending. Please refer to the chart later in the guide. It is roughly 1 leader per 6 Scout, but check the chart for an exact count. Remember, allowed does not equal free.

**Camp Reservations**: To reserve a site, a troop must pay a nonrefundable hold-a-site fee of \$250. This fee will be applied to your final fee payment.

The hold-a-site fee does not guarantee any Scout spaces. Scout spaces are held when the full fee is paid.

**Refund Policy:** NoBe will be required to strictly adhere to the Council's refund policy. Please see later in this guide for complete information.

# **Camp Leadership**

### Camp Scoutmaster

Current BSA policy requires that each troop be under the leadership of two (2) adults, one at least 21 years of age and the other at least 18 years of age.

It is preferable that the Year-Round Scoutmaster attend, but if this is not possible the troop committee names a "Camp Scoutmaster". Any adult staying with your troop this summer **must be registered** with the Boy Scouts of America. This was a new requirement for 2011-it is necessary for us to comply with NJ Camp codes. The troop will need to bring proof of registration, which can either be copies of both sides of the membership card, or a current troop charter with any leaders names listed.

ANY PARENT OR LEADER STAYING OVER IN CAMP MUST HAVE A CURRENT PHYSICAL COMPLETED ON THE CURRENT BSA FORM! This includes the physician's portion no matter how long you are staying in camp.

Adult leaders should have a Scout uniform to wear.

The Camp Scoutmaster works with the Senior Patrol Leader in developing their camp program. He also should attend the daily camp leader's meetings. The Camp Scoutmaster coordinates all adult leadership in his troop. All troop adult leaders are responsible to the Camp Scoutmaster.

Rotating leadership is possible, but all leaders must be registered members of the Boy Scouts.

### Senior Patrol Leader

Each troop's SPL is part of the Camp Senior Patrol Leaders Council, which meets each day with the Camp Program Director. The SPL works on planning camp wide events as well as coordinating other troop activities. The SPL runs a Patrol Leaders Council meeting within your troop at least once during the week. If your SPL is not able to attend camp, a "Camp" Senior Patrol leader should be appointed.

## **Leadership Training Opportunities**

### **Boy Scout Leader Training**

It is recommended that the Camp Scoutmaster have completed Scoutmaster fundamentals training. It is a requirement that all leaders complete the Youth Protection Training. Talk with your District Executive about this.

### **Pre-Camp Orientation and Leaders' Meeting**

This session is important for the Camp Scoutmaster, who should attend if at all possible. This year's pre-camp meeting will be held at the Rescue Hall on Romaine Street in Fair Lawn, NJ on Monday, June 27th and will start at 7:30 PM. Theme and program items will be given.

### **Camp Leaders Roundtable**

This is a daily meeting with the Camp Director, Asst. Camp Director, or Head Commissioner

### **Camp Senior Patrol Leaders Council**

This is a daily meeting with the Program Director. Plans for camp wide activities, troop activities, and campfires are discussed.

# **Camp Check-In / Check Out Procedures**

### Registration

- All adult leaders and Scouts camping on the property must be current, registered
  members of the Boy Scouts of America. A complete camp roster must be turned in at the
  camp office at check-in. All adults and youth must have parts A, B, and C on the current
  BSA Medical form properly signed to stay at camp. The information must be on the BSA
  medical. No other forms can be used. This includes school physical forms. This is very
  important. This includes parents staying for even one night.
- Parents may want to come with the Scout on check-in for serious medications. At check
  in, the troop must present copies of each adult's BSA registration card, or a copy of the
  current troop charter with each adult listed.

### **Arrival Time**

 CAMP OPENS AT 1:00 PM SUNDAY. PLEASE DO NOT ARRIVE EARLIER. We will not be able to assist anyone until 1:00 PM. NO EXCEPTIONS! The time up until 1 pm is critical to the staff for getting camp ready.

You will not know your site until 1pm on Sunday.

Suggested Items For A Smooth Check-In
2 copies of current signed Scouts medicals - One for the troop, one for the camp
A complete roster of all Scouts attending camp with the troop
Copies of receipts, payments, correspondence with the Council Office
Copies of registration for leaders for the week (or troop charter showing leaders)
Troop checks to settle payment (if necessary), or for end of the week purchases

### **Vehicles**

 Vehicles are NOT permitted on the A-Field. We will allow 1 vehicle per troop to go in ON THE ROAD, unload, and pull out. Vehicles must be returned to the parking lot by 5pm Sunday. Troop trailers can be kept in the troop site for the week.

### **Campsite Host**

- When you arrive at camp, your campsite host will be waiting in the parking lot (starting at 1pm). Your host will show you around the campsite and welcome you and your troop to the camp. The host will take your troop on the camp tour. A leader should report ASAP to the camp office for registration and verification of payment.
- Be advised, you may be sharing a site with another troop, your host will set out what part of the site the troop will use.

### **Medical Forms**

- Please take the time to review all medical forms prior to camp!
- Check for parent and a doctor's signature on the BSA form. It cannot be on a separate form. It must be signed by the doctor within the last year.
- We recommend bringing two copies to camp one for the Health Officer and one for you.
- If you alphabetize the forms prior to arrival, it can speed up the check in process!
- Any Scout taking medications must be in the original packaging and this information must be signed off on the BSA medical form, in section B.

### Sunday Check In

- Plan to arrive after 1 and before 3. The parking lot will be crowded at 1!
- Your host will greet you at the entrance to the parking lot.
- He will then show you to your site, and your tents.
- A Leader should tour site with host, noting condition of the equipment on site check-in form. **Nothing should be hanging over the ridge pole**. Damages that occur during your stay will be charged to the troop.
- Your host will bring the troop medicals for a check by our medical staff.
- Leader reports to camp office with a Troop Roster and any receipts/checks.
- Leader will receive a color-coded wristband for every paid adult in camp.
- While Camp Leader Checks-In, the SPL will supervise troop preparations for tour in consultation with the host.
- Host takes troop for medical rechecks, Dining Hall assignments, camp tour, swim tests, and camp safety lectures.
- Visitors (parent/guardians) should leave camp by 4:30 pm.

### **Visitors in Camp**

All visitors in camp should report to the camp office to sign in. Anyone visiting camp who cannot show proof of registration with the BSA will require an adult escort from the troop. This will be required starting Sunday at 5pm and will continue until 9am Saturday. Thus it will be best to not allow any visitors from your troop during the week. You will need to make sure all parents are aware of this new policy to prevent any unhappy situations from arising during your stay in camp. We are sorry for this inconvenience, but due to state law it will need to be enforced during the summer season.

### **Camp Check Out Procedures**

### **During The Camp Session**

### **Camper**

During the week, campers may only leave with the permission of their Camp Leader. The leader and Scout must come to camp office with the parent to sign out in the camp sign in-sign out book. It is the troop leaders responsibility to verify who the Scout is traveling with.

### Leaders

Adults check out at camp office. If an adult is leaving camp, even for a quick trip, s/he uses the leader's sign-in/sign-out book. This assists us in case we need to get in touch with you. Leaders checking out for good will turn in their wristband. New leaders will get their own band. All leaders must have proof of current registration with BSA.

### **Check Out Procedure at End of Camp**

- Return any tools or supplies tot he Quartermaster
- Closing Ceremonies are held after breakfast Saturday.
- Parents should plan to arrive after 9:30am.
- Campsite Host reports to site after ceremonies and completes check-out form with Scoutmaster, noting any damages or problems.
- Leader reports to camp office to pick up medical forms, medicine, merit badge cards, and other forms. Patches are handed out, please count!
- Leaders settle any financial accounts or pay for any damages at this time.
- Leaders arrange for any awards not given out at closing ceremonies.

# **Camp Health and Safety Information**

The Boy Scouts of America have a long and proud record of concern for the safety of its Scout campers, and share with the Governmental Regulatory agencies the desire to maintain the quality of the camper's experience. The leadership that the leaders and parents in camp provide make a Boy Scout Camp unique among all types of children's camps in the country. Add to this the presence of the staff at program areas and camp wide activities, and Boy Scout Camp becomes a remarkably safe environment for our youth.

In addition, the year-round nature of the Scouting program, the patrol method, and boy leadership give camp leaders a sound basis for determining the trustworthiness and maturity level of all campers within their charge.

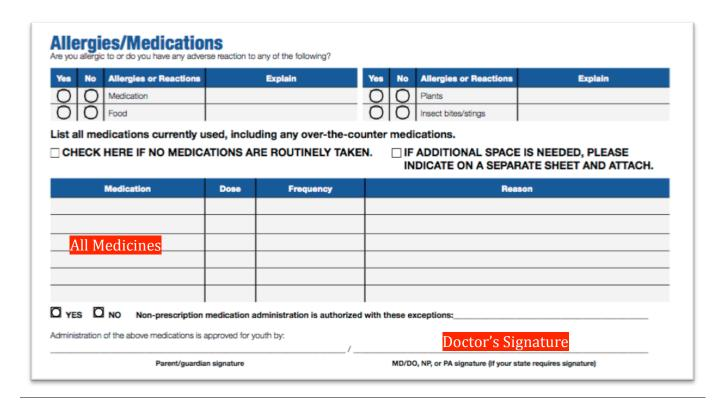
### **Medical Examination / Medical Form - MANDATORY**

Every Scout and adult staying at camp must, upon arrival, present a completed and signed BSA Medical Form. It must be signed on the BSA form by a doctor within the last year. Everyone is given a recheck, but a full examination is not available. We recommend bringing one copy to turn into the health lodge, and one copy for you to hold onto in the site. We also recommend parents keep a copy at home.

### **Medications**

If a Scout requires medication it must be included in section B of his medical form.

If a Scout requires special medication, a parent/guardian may be required to come to camp, meet with the Health Officer, and sign authorization forms. This is very important!! Section B of the Med If it is a unique medication, these parents should call our health officer the week before arrival to clarify this information. The camp number is 908-362-6088.



### **Health Lodge**

A properly qualified Health Officer will be available at all times. A local hospital in the town of Newton is open 24 hours a day for emergencies. The unit is expected to assist in transport of scouts to the hospital. The camp leader must make arrangements to contact the parent/guardian of a scout who must go to the hospital or see a doctor.

### **Accident Insurance**

*In-Council Troops:* In Council Campers and Leaders are covered by the NNJC's accident policy that covers all scouting activities. The same limitations apply at summer camp as during the rest of the year. Claims that exceed the limits of the policy must be borne either by the individual's family policy or any coverage the unit may carry. Sickness is covered by family policy.

Out of Council Troops: Out of council units must provide evidence of coverage by their own council or provide their own coverage. Please send this to Northern New Jersey Council prior to your arrival at camp, and please bring a copy with you to camp and turn in at check in with the camp director.

### **Fireworks**

Fireworks are absolutely not allowed.

### **Fireguard**

In case of fire, notify the camp office IMMEDIATELY. Each unit is required to post a fireguard chart in their campsite, and keep all fire buckets filled. Campfires are normally permitted in the sites, but it is the Troop Leader's responsibility to insure that proper scouting safety rules are followed. Refer to your handbooks for information.

### **Liquid Fuel/Propane**

Camp allows liquid fuel under proper adult supervision. Propane use is suggested, and empty cylinders should be taken home. All liquid and unused bulk propane fuels must be stored in the camp flammables shed. See quartermaster on Sunday.

### **Archery/Rifle/Sheath Knives**

Personal firearms will NOT be allowed to be used at any time. Please do not bring them to camp. If brought by accident, please turn in to the Field Sports Director for storage. We discourage personal archery equipment, but if brought they must be turned in to Field Sports Director immediately on Sunday. He will decide if it may be used, but camp is not responsible for the equipment.

Please do not allow your Scouts to bring anything but a pocketknife to camp.

### Alcohol, Drugs, Etc.

It should not have to be said in our Scouting Family, but we must remind you that Alcohol, illegal drugs, or controlled substances are absolutely forbidden to be brought to or consumed in camp. Violators will be sent home and authorities will be notified. These regulations apply to all scouts, leaders and visitors.

### **Smoking**

There is no smoking allowed in any part of camp except, with limitations, the troop campsite, this includes the use of e-cigarettes. Smoking is not allowed by persons under 18. Smoking is not allowed in any camp buildings or tents. If you do need to smoke, please be very conscious of other people, and of the example you are giving. We do not smoke around Scouts or at any time when scouts can see you smoking!

### **Vehicles**

All Vehicles must be parked in the main parking lot. No vehicles will be allowed to remain in the sites. On check-in/check-out days, 1 vehicle per troop <u>may</u> be allowed onto the road that leads to the a-field sites, but only with a car pass. No one under the age of 18 may drive themselves to camp.

### **Trailers**

Most campsites have a place where your trailer can be left in the site. Please make sure the trailer is secured.

### Pets

State law does not allow for pets in camp, even by visitors.

### **Privacy**

Basic courtesy and common sense are important in camp. The Troop campsite is that troop's home, and other scouts may visit only if invited. Scouts should not cut through campsites. The staff area is off limits to scouts.

### **Electronics / Devices**

Cell phones may only be used by leaders in their campsite. They are not allowed to be used in the rest of the camp. Scouts should not have their own phones, iPads, walkietalkies etc. Outlets are available for Leaders Lounge for Leaders to charge.

### Wifi / Internet Connectivity

We are working on it! Our location has made it difficult to get a strong / reliable connection in camp. Therefore we cannot offer it to leaders at this time. There are several restaurants in town that offer a free connection.

### Footgear

Footgear must be worn in camp at all times, other than the obvious exceptions such as swimming in the lake. Aqua socks are a great idea for lake use.

### **CPAP Machines**

You will be staying in tent campsites, so you must bring your own battery power supply system for any special breathing machines. You may charge them at the QM.

### Generators

Troops may not run generators in their campsites. Anything that needs to be charged, can be done at the Quartermaster

### **Dining Hall Troop Plaques**

Due to our limited space, plaques must be 18 inches or less in diameter, or 18 inches per side in order to be placed in our dining hall.

### **Local Animals in Camp**

We are out in nature, there are animals. Please DO NOT allow Scouts to bring snacks and store them in your site. If you or the troop bring food, please store it in your vehicles.

# **In-Camp Safety Procedures**

- The buddy system is to be in effect at all times. This provides a way for a scout to secure help, should an accident occur. If a Scout should prove untrustworthy, however, closer supervision may be warranted.
- A camper's sign-in/sign-out log should be kept in the campsite. Any time a scout is going on an activity other than with your troop, this should be recorded on the log. This will help you keep track of your scouts' activities.
- Head counts are important in camp. They should occur at Reveille, Taps, and at all troop formations and activities.
- It is the goal of our camp for all scouts to have a safe and healthy stay in camp. It is
  important, therefore, that both staff and leaders pay attention to the health and
  attitudes of the Scouts, in order to make sure that no problems are occurring.
- Mealtime is the ideal opportunity for health surveillance. If a scout is not exhibiting
  the normally very healthy appetite of their age group, and food tastes are not
  involved, it would be prudent to question the scout as to how they are feeling. The
  Health Officer should be contacted and consulted on camper health problems.
- Take time out of each day to ask a scout how he is feeling. In addition, encourage
  and enforce proper hygiene while at camp. Keep soap stocked at your latrines, and
  enforce its use! Waiters will be required to wash their hands before each meal.
- Be mindful of keeping the campsite clean, local wildlife enjoys full trash cans! If any wildlife in camp becomes a problem, please let the office know.

### **General Information**

### **Mailing Address**

Camp NoBeBoSco		
Scout	_, Troop	
11 Sand Pond Road	•	
Blairstown, NJ 07825		

### E-Mail your Scout:

From campnobebosco.org you can email your Scout. This email will be printed out and placed in the troop mailbox. Keep in mind that E-Mail is not considered confidential when sending your message. Please limit this! Camp must connect via a slow connection, or sometimes even by modem! Please do not contact the office to check on the status of emails.

### **Telephone**

The camp telephone is for camp business. Parents may call only in real emergency situations. A calling card phone is available in camp, which leaders may use, and Scouts may use with a leaders permission. Scouts cannot be directly contacted. Please do not send cell phones to camp with Scouts. They will be collected and held by the troop leaders.

### Housing

Campers and leaders sleep 2 per tent. They are provided with platforms, tentage and cots only. Bedding/mattresses are the responsibility of the individual.

### **Visitors**

Normal visitation at camp is limited to Sunday Check in day until 4:30 pm, and Saturday check out day from 9 am until departure. Anyone not registered with the Boy Scouts of America, or not able to produce their BSA membership card, will need an adult escort provided by the troop in order to leave the camp office area. Thus any visits during the week will need to be arranged in advance, and will be severely restricted. We have no provision for anyone other than the troop in camp to be at our campfires. Meals are not available for visitors. Meals are only provided for the number of scouts and adults that are approved and paid for at check in with the camp director.

These rules are to help us comply with state regulations related to summer camp management, and we understand that it is a change for some troops.

### **Trading Post**

Camp provides a trading post which sells souvenirs, merit badge books, candy, soda, slush puppies, ice cream, batteries, flashlights, handicrafts, and Scout supplies. Scouts will need to have some spending money if they wish to purchase these items. (\$30-\$40 depending on your Scout!) This is in addition to any Merit Badge costs.

### Quartermaster

The Quartermaster provides toilet paper and latrine cleaning supplies. Tools and equipment are available for borrowing. Troops should bring their own American flag as well as their troop flag. It also is advisable for troops to bring rope.

### **Dining Hall**

Tables in the Dining Hall will be assigned during the check in process. All food is served family style, please plan a waiter rotation amongst your troop. Staff members will be sitting at your table with you for the week.

### **Dietary Needs**

Leaders: please read and share the following dietary needs with parents of all Scouts.

Camp NoBeBoSco provides a very comprehensive menu, approved by a dietician. This menu will be available online in April.

In addition, for any lunch or dinner with meat as a main course, a vegetarian alternative will be available. All breakfast items are available without breakfast meat. There are no other options provided by the camp. If you or your child has needs that cannot be met by our food offerings, we have refrigeration and microwave ovens available in our Leader's Lounge. You would have to coordinate these special needs with your troop leaders. We do all of our own food ordering and prepare it fresh in camp. We order sufficient quantities for all persons attending camp, therefore there are no food related discounts at summer camp.

7:00 AM

## **Typical Daily Schedule**

**REVEILLE** 

7.00 7.11	112122
7:45	Waiters Report

7:50 Flag Raising

8:00 Breakfast

9:00-12:00 Program Areas Open

12:00 Waiters Report

12:15 pm Lunch

1:00-2:00 pm Siesta

2:00-5:00 Program Areas Open

5:30 Waiters Report

5:50 Retreat (5:40 Sunday)

6:00 pm Dinner

7:00-10:00 Troop and Camp Wide Activities

10:30 Taps

# **Camp Program**

### **Philosophy**

The camp staff exists to serve your troop, and to help your Scouts get the best possible experience at camp. Keep in mind, however, that the staff supplements your troop leadership--it is not a substitute for it.

# **Merit Badge Information**

### **Requirements**

Merit badge requirements are as stated in the current edition of the BSA Merit Badge Requirement Book. It is important that leaders advise the Scouts about requirements, advance preparation, and limitations on specific merit badges. Merit badges may only be worked on during your troops week in camp. You may not return later to finish a badge, or to hand in written requirements.

### **Merit Badge Sign Up**

We feel that it is important for Scouts to choose the merit badges they want. Merit badge signup is very similar to the way a Scout signs up at home for a merit badge. At the scheduled merit badge time on Monday, the Scout simply shows up at the class, and presents his signed merit badge blue card to the counselor. This is all that will be required. Keep in mind that this means a scout must get your signature--and approval--before he can take a badge.

We reserve the right to limit a class size, or to schedule an additional class at a different time to take up overflow from a large class. This is normally not necessary for us to do.

### **Daily Records**

Records will be available in each program area during the day. Leaders are encouraged to check these records as needed. Merit badge cards will be returned in the leaders' mailboxes at the end of each week. Progress reports will be given at midweek.

### **Advanced Preparation / Merit Badge Partials**

Due to the complexities and time requirements of some badges, some need work completed before or after camp. See the prerequisites page for details. Partials will be issued for those who do not complete their badges during the week. Partials are designed for a Scout to finish at home, not to be held for the next year. Partials from other camps will be honored, after demonstrating the skills. Scouts may not return to camp later in the summer to finish badges unless they sign up for another week of camp. It is also not acceptable to send requirements in the mail after you return home. We serve the scouts who are in camp the week they are in camp.

All pre-requisites will collected during the first session of the badge. They should be completed before coming to camp, not completed quickly during camp.

### **Merit Badge Records**

We maintain all counselor records in camp for at least 8 years. If you have lost a completed blue card we can check the records during the summer. It is difficult to check after the summer is over.

Records of merit badge partials are kept at the NNJC office, you should contact Linda Vennik if you need to obtain a new partial. Please try to do so prior to the busy camp season.



# Merit Badge Schedule: April Update

Merit Badge	Area	Time
American Heritage	Office	2 to 3
Archery	Range	9 to 10, 3 to 4
Art	Handicraft	10 to 11, 3 to 4
Astronomy	Nature	9 to 10 plus night time observations
Backpacking	Scoutcraft	Schedule With Staff
Basketry	Handicraft	10 to 11, 11 to 12, 4 to 4:45
Bird Study	Nature	Schedule With Staff
	Scoutcraft	9 to 10, 11 to 12, 2 to 3
Camping Canoeing	Waterfront	10 to 11 or 2 to 3 plus practice time
Climbing	QM	10 to 11 or 11 to 12
<u> </u>	Scoutcraft	3 to 4 with optional cooking demos 4 to 5
Cooking		
Electricity	QM	10 to 11
Emergency Preparedness	Scoutcraft	10 to 11, 3 to 4
Energy	Nature	10 to 11
Environmental Science	Nature	9 to 10, 2 to 3, 3 to 4 plus observation time
First Aid	Health Lodge	10 to 11, 2 to 3
Fish and Wilde Management	Nature	10 to 11
Fishing	Nature	2 to 3
Forestry	Nature	3 to 4
Geocaching	Scoutcraft	10 to 11, 4 to 5
Geology	Nature	3 to 4
Hiking	Scoutcraft	Schedule With Staff
Horsemanship	At the Farm	9 to 11 - 3 days during the week
Indian Lore	Handicraft	9 to 10, 2 to 3, 4 to 5
Insect Study	Nature	Schedule With Staff
Kayaking	Waterfront	9 to 10, 4 to 5
Leatherwork	Handicraft	10 to 11, 11 to 12, 2 to 3, 4 to 4:45
Lifesaving	Waterfront	(2 Hour Badge) 10 to 12 (Bring CPR Card)
Mammal Study	Nature	10 to 11, 4 to 5
Nature	Nature	11 to 12
Orienteering	Scoutcraft	9 to 10, 4 to 5
Pioneering	Scoutcraft	9 to 10, 2 to 3, plus a project hour 10-11 or 3-4
Photography	Outdoor Eng.	10 to 11, 4 to 5
Reptile Study	Nature	11 to 12, 4 to 5
Rifle Shooting	Range	11 to 12, 2 to 3
Robotics	Outdoor Eng.	(2 Hour Badge) 9 to 11
Rowing	Waterfront	9 to 10, 3 to 4
Search and Rescue	Scoutcraft	10 to 11, 3 to 4
Shotgun Shooting	Range	4 to 5
Signs, Signals and Codes	Outdoor Eng.	9 to 10, 2 to 3
Small Boat Sailing	Waterfront	11 to 12, 2 to 3, plus practice time
Soil and Water	Nature	11 to 12, 4 to 5
Space Exploration	Outdoor Eng.	11 to 12, 3 to 4
Swimming	Waterfront	(2 Hour Badge) 9 to 11, or 11 to 12 and 4 to 5
Weather	Nature	9 to 10
Welding	QM	9 to 10, 11 to 12, 4 to 5, plus some project time
	Scoutcraft	11 to 12, 2 to 3, plus shelter building time early on
Wilderness Survival		· · · · · · · · · · · · · · · · · · ·
Wood Carving Woodwork	Handicraft QM	9 to 10, 11 to 12, 3 to 4, 4 to 4:45  11 to 12, 2 to 3

# Merit Badge Schedule By Time Period: April Update

Area	9 to 10	10 to 11	11 to 12	2 to 3	3 to 4	4 to 5
	Swimming*		FCA Swimming Part 1*	Canoeing*	Rowing*	FCA Swimming Part 2*
Waterfront	Rowing*	Lifes	saving	Sailing*		Kayaking*
	Kayaking*	Canoeing*	Sailing		Open Waterfront	
Shooting Sports	Archery*		Rifle Shooting*	Rifle Shooting*	Archery*	Shotgun Shooting
	Orienteering*	Search And Rescue*	Wilderness Survival*	Wilderness Survival*	Cooking	Cooking Demo
Scoutcraft	Camping*	Emergency Preparedness*		Camping*	Emergency Preparedness*	Geocaching
	Pioneering*	Project Hour*	Camping*	Pioneering*	Project Hour*	Orienteering*
	Environmental Science*	Fish and Wildlife Management	Reptile Study*	Environmental Science*	Environmental Science*	Reptile Study*
Nature	Weather	Mammal Study*	Soil and Water Conservation*	Fishing	Geology	Soil and Water Conservation*
	Astronomy	Energy	Nature		Forestry	Mammal Study
	le dia a Laua *			ludion Love*		ludion Loua*
	Indian Lore*	D 1 1 #	<b>D</b> 1	Indian Lore*		Indian Lore*
1.1		Basketry*	Basketry*	1 11 14	A 14	Basketry*
Handicraft		Leatherwork*	Leatherwork*	Leatherwork*	Art*	Leatherwork*
	Woodcarving*	Art*	Woodcarving*		Woodcarving*	Woodcarving*
Health Lodge		First Aid*		First Aid*		
Outdoor Engineering	Robo	otics	Space Exploration*		Space Exploration*	
	Signs Signals and Codes	Photography		Signs, Signals and Codes		
	Welding*	Electricity	Welding*		Welding*	
QM	VVOIGITIS	Licotricity	Woodwork*	Woodwork*	vvoiding	
Office Area			Communications	Citizenship in the World	Citizenship in the Nation	Citizenship in the Community
		Climbing	Climbing	American Heritage		
	* Designates choice of time.					

Merit Badge Prerequisites: February Printing

	it Baago i Toroquiottoo: I Cbraary i Intang	
Merit Badge	Prerequisites / Comments Page 1 of 2	
American Heritage	3c – be prepared to show / discuss family history	
Archery	Need archery skills to pass badge. Requires purchase of arrow kit	
Art	6 – Be prepared to discuss your museum visit	
Backpacking	All requirements should be completed in advance	
Basketry	Requires purchase of two basket kits and 1 stool skit ~\$15	
Bird Study	Reg 8 best pre-camp. Requires extensive knowledge and interest in	
	birds	
Camping	4B, 8D, 9 – a signature verifying completion is fine	
Canoeing	Must pass "red, white & blue" swim test at camp	
Citizenships	See Trail to Eagle page	
Communications	See Trail to Eagle page	
Cooking (2016 reqs)	All of 4, 5 and 6. Bring menus, shopping lists, proof of cooking.	
	There is an optional cooking period following the badge.	
Electricity	2, 8, 9a	
<b>Emergency Preparedness</b>	1, 2c, 8c – a signature stating completion is fine,	
	2b, 6c, 8a, 9 – please bring these written out	
Energy	1 – please bring the article, 4A and B – please bring the log and	
	results	
<b>Environmental Science</b>	Study the pamphlet prior to camp. Observation time required. Can	
	be a difficult badge. Suggested for 2 <sup>nd</sup> year or above.	
First Aid	Needs to teach first aid skills to Scouts in troop – before or during	
	camp. Must be finished with First Class First Aid Skills. Bring the	
	first aid kit with you (Req 2d)	
Fishing	Bring favorite equipment for fishing, limited supply available in camp	
Forestry	Completing a field notebook is required	
Geocaching	Req 9 – a signature verifying completion.	
Geology	Parts of req 4 and 5 can be completed pre-camp	
Hiking	All requirements should be completed.	
Horsemanship	There is a \$45 fee. Takes both the 9 and 10AM slots. 13 years or	
	older. Class size limited at 14 Scouts.	
Indian Lore	Helps to do research pre-camp.	
Insect Study	Requirements 3, 4a, 4b, 7, 9, 11 must be completed prior to camp.	
Kayaking	Must pass "red, white &b blue" swim test at camp	
Leatherwork	Requires purchase of some leather supplies (~\$7)	
Lifesaving	Must be a very strong swimmer. (2 Hour Badge)	
Pioneering	All rope requirements for Tenderfoot and First Class ranks. Skill	
	with rope recommended.	
Photography	You may bring a camera – but it is not necessary.	
Reptile / Amphibian Study		
	verifying completion is expected.	
Rifle Shooting	Requires shooting ability. Difficult for novices to complete in 1 week.	
Rowing	Must pass "red, white & blue" swim test.	
Search and Rescue	4 – be prepared to discuss results, 6 – bring proof of your interview	
Shotgun Shooting	Requires shooting ability. \$20 - \$25 cost. Difficult for novices	

Small Boat Sailing	Must pass "red, white & blue" swim test. Difficult for small Scouts.
Soil and Water	Some options in #7 require pre-camp work. Please bring report.
Swimming	Must pass "red, white & blue" swim test. (2 Hour Badge)
Weather	Requirement 9 should be completed during camp. Please bring the log.
Welding	~\$25 Cost. Age 15+, Class size is limited at 10. Pants and Boots required.
Wilderness Survival	Bring personal survival kit with you to camp. Shelter building time during siesta Monday and Tuesday. Overnight Tuesday night.
Wood Carving	Purchase of carving items (~\$5) Bring or purchase pocket knife, Totin' Chit required.
Wood Work	\$20 to keep your project – no fee if project is for the camp. Not recommended for first year scouts.
	Page 2 of 2

### **General Information By Program Area**

### **Aquatics**

- For merit badge times, consult the merit badge schedule must pass BSA swim test.
- Instructional Swim: Daily, 11am Mon-Fri. (except Weds.)
- Safe Swim Defense / Safety Afloat: Monday at 1:00pm at Waterfront for all leaders
- Open Swim/Open Boating: 3:00 4:45 pm (except Weds.)
- Troop-run Boating and Swims are available during Troop Activities Night.
- · Waterfront badges require instruction AND practice time.
- Scouts may also work on their 2nd and 1st class swimming req. at camp during instructional swim or free swim. They do not need to be in the FCA program.
- Polar Bear Swim: 7:10 to 7:30 Tuesday, Thursday, Friday.

### BSA Lifeguard

- People intending to take part in this, should plan to be at the waterfront all morning and some time in the afternoon.
- Leaders / Scouts must be over 15 to participate in this program.
- You must have Red Cross CPR, AED, First Aid for the professional rescuer prior to attending camp to complete the certification.
- Successful completion of the program will result in a certification

### Mile Swim

- Participants must complete practice laps prior to the swim.
- Monday 8 laps (16 lengths of the swimmers' section)
- Tuesday 16 laps (32 lengths of the swimmers section)
- Weather permitting the swim will be Thursday during lunch.

### BSA Paddle Boarding

- For Scout's 3+ years at a BSA camp you can earn the BSA paddle boarding award.
- Offered 2-3 at the waterfront

### Scoutcraft

- For merit badge times, consult the merit badge schedule.
- Additional project time is required for pioneering merit badge.
- An in-camp overnighter is required for Wilderness Survival weather permitting

### **Nature**

- For merit badge times, consult the merit badge schedule.
- Environmental Science is for advanced scouts. Several hours of observations outside of class.
- A self-guided nature trail is available from the Nature Lodge.
- Conservation projects are encouraged please see commissioner / Nature Director
- Astronomy requires late night work. Weather obviously is a factor.

### **First Class Adventure**

- Our new-Scout program, First Class Adventure, is designed to work on scouting skills, and 1 or 2 Merit Badges. The 11 to 12 and 4 to 5 merit badge periods are left open for badge. Swim instruction is offered 11 to 12 if they did not pass swim test. Swimming merit badge is not recommended unless scout is a strong swimmer already, as it is a 2 hour badge and can be difficult.
- Final Schedule will be released during camp.
- Scouts in the new scout program will be taking an afternoon hike of 5 miles on Thursday. Please bring a canteen or water bottles and appropriate shoes.
- Scouts do not need to be "first year" to take part in the program!

### Handicraft

- · Consult merit badge schedule for merit badge times.
- The lodge is available at any time during Program Times: 9:00-12:00, 2:00-4:45.
- Having the Scouts doing the badge is more important than looks-- It should NOT be done by adults!!!
- There are costs involved in purchasing baskets, stools, carving kits, etc.
- These prices change every year, and we can't guarantee anything in this regard.
- Stool kits are typically \$10, Basket kits \$4, Woodcarving slides \$2 to \$4, Leatherwork kits \$7.

### Field Sports

- For merit badge times, consult the merit badge schedule.
- Camp Awards in Field Sports will be run during camp
- Troop Shoots during Troop Activities: Sign-up with office after Leaders Meeting.
- Free Shoots are available during the day for individuals (see program schedule)
- Field Sports badges are difficult to complete unless the scout is skilled.
  - o These are really not the best choice for first year scouts.
- Scouts in First Class Adventure will get experience in rifle and archery.
- Shotgun and Archery Merit Badges have costs involved.

### **Outdoor Engineering**

- Prior knowledge of programming is helpful for Robotics
- Space Exploration has a small fee for the rocket (~\$10), the rocket will probably get caught
  in a tree.

### **CAMP WIDE ACTIVITIES**

### Overview

A wide variety of camp wide activities will be available for your troop at camp. While the specifics of many of the activities are designed through the creative energies of the Camp Staff and the Senior Patrol Leaders Council, this guide will give you the "flavor" of what to expect this summer. Each summer we have a different theme which is blended into many of the camp activities.

### **Campfires**

Campfires are an exciting part of the summer camp experience, and often the most memorable. You can look forward to very high quality campfires from both the staff and the scouts.

- Sunday Evening Staff Campfire, with original skits performed each summer.
- First Year Campers' Campfire Monday night, an entertaining "perk" for the new in camp. This campfire is specifically geared towards helping the new guys gain that special feeling for our camp.
- Order of the Arrow Callout Wednesday Night, each week the Order of the Arrow holds an Indian pageant to honor all Scouts elected since the previous summer.
- Friday Campfire The Friday campfire is designed by the Senior Patrol Leaders and the Camp Staff, and involves skits, songs, and cheers from both groups. It is different each week of the summer.

### **Camp Wide Events**

Good camp wide events are essential to camp. Camp wide events are what help scouts realize that they are part of something greater than their patrol or their troop--they are part of the brotherhood of scouting. Expect a wide variety of activities.

- Wednesday Games
  - Water Events Fun filled boating and swimming competitions.
  - Field Games Including both competitive activities and teamwork builders, wide games will round out your camp experience.
- Thursday Night Games
  - Troop Run events in a carnival, boardwalk, or fair-type setting.
- **Chapel Services** A scout is Reverent. Each week camp will provide an "All-Faiths" service. (Catholic Mass is available in town when we don't have a priest available on Sunday-troop provides transportation)
- Adventure Hikes Troop run trips to near-camp cool places!

### **Troop Activities**

What would camp be without the opportunity for your troop to work <u>and</u> play together in activities designed just for yourselves? What follows are some of the activities available, but they are not the final word. The sky is the limit--we are here to serve you and will try to assist in any activities you would like.

- **Troop Shoots** Your troop can schedule a time for using the rifle range or the archery range during troop activity nights.
- Troop Swim / Boating enjoy the lake and all the activities the troop provides the lifeguards!
- **Sports** Your troop can play volleyball, or Ultimate Frisbee on our Athletic Field. You can also challenge other troops or the staff!
- Overnighters Hike to a special spot in No-Be, or hike on the Appalachian Trail. We have trail tarps and food available, but troops need their own backpacks, "backpacking" stoves if desired, and cook kits. We border the 100,000-acre Delaware Water Gap National Recreation Area--The sky is the limit! Please let us know in advance if you plan on doing this.
- Nature Trail/Star Hikes Arrange with the Nature staff.
- **Troop Campfires** Any night is a great night for a troop campfire!! We do set aside Tuesday and Thursday evening for this purpose, however.
  - Why not plan a special program and invite another troop or camp staff?
- Troop Treks You can arrange for a "trek" to any of the local spots, including but not limited to: The Glen; Millbrook Historic Village; Delaware Water Gap Rec. Area and on the Appalachian Trail. Please note that any time out of camp could affect your merit badge work.
- **Skill Sessions** You can arrange through your commissioner for instruction in a wide variety of scout skills.
- Conservation Projects Work to improve your teamwork while helping the camp!

### **Patrol Activities**

Camp has many opportunities for you to strengthen your troop's patrols. Almost all of the above activities can be re-tailored to fit a patrol.

We ask that you participate in the Thursday games as a patrol.

Why not consider having a patrol cook a meal in the campsite, taking a patrol on a hike, having a patrol flag competition, taking a patrol fishing expedition, working on patrol conservation projects, or anything else you can think of?

### **Individual Activities**

Camp provides many activities beyond merit badges that a scout or a scout and his buddy can work on. Here are just a few of them:

- Camp Field Sports Awards
- No-Be Achievement Awards
- Fishing
- Mile Swim
- BSA Lifeguard
- Paul Bunyan
- Totin' Chip
- NoBe Adventurer Award
- Ocsobebon Veteran Scout Award

### **Camp Awards**

The No-Be awards program is a unique and important tradition at No-Be. There are some costs involved in purchase of award patches.

- · Achievement Award
- Adventurer Award
- Trail Award
- Honor Patrol
- Honor Troop

Forms for these awards are available at camp, copies are included in this guide for all except the Honor Troop Award. The Honor Troop Award encompasses the summer's "theme", and will be available at camp and at the pre-camp leaders meeting. These are summer awards only, and are not available at any other time. Patches must be purchased at the camp trading post during summer operation.

# **Program Area Activities By Time Period**

	9 to 10	10 to 11	11 to 12	2 to 3	3 to 4	4 to 5
	3 to 10	10 to 11	Instructional Swim	BSA Stand Up Paddle		and Boating
Waterfront			SWIIII	Boarding		
			Mile Swim 12	to 1 Thursday		
		BSA Lifeguard				
Shooting	Open Rifle	FCA Rifle			Open Rifle	
Sports		FCA Archery	Open Archery	Open Archery		Open Archery
First Class	New Scout S	Skill Sessions		New Scout S	Skill Sessions	
Adventure						
Nature	Open fo	or nature hikes, ca	amp historical trai	l, special sessions	, schedule with t	ne staff.
Handicraft			Open instruction	available all day.		
	Open Wall for					
Climbing	Older Scouts					
	and Adults					
				king – All Day		
QM	Serv	vice Projects / Le	aders Projects car	n be scheduled wi	th your Commiss	ioner

### **Trail to Eagle**

### Introduction

The Trail to Eagle program at NoBeBoSco is designed to give your older Scouts an opportunity to continue working on merit badges while at camp in order to encourage them on their "Trail to Eagle". Scouts participating in this program will not only work on merit badges, but will be recognized for their participation in the program.

### Requirements

Trail to Eagle is designed for scouts who have attained the rank of <u>Star</u> (or have finished all requirements), <u>and</u> are attending a summer camp for at <u>least the third summer</u>. Scouts are required to attend the special Trail to Eagle training sessions. If they do not attend, they will not be able to work on the merit badges.

### **Trail to Eagle Orientation**

There will be a meeting after dinner on Sunday night, to sign up for the Trail to Eagle program and collect merit badge perquisites. The prerequisites should be completed before camp, and typed. All Scouts wishing to participate must attend this meeting.

### Trail to Eagle Sessions (1:30 – 2:00 Monday, Tuesday and Thursday)

These sessions will inform Scouts on navigating the paperwork process, selecting meaningful projects, discussing the process with Eagle Scouts, and answering any questions. Participation in these sessions are mandatory for anyone taking the Trail to Eagle badges.

THIS IS A SPECIAL PROGRAM, AND TRAIL TO EAGLE RULES APPLY WHICH CAN BE DIFFERENT THAN THE REGULAR CAMP PROGRAMS.

### **Merit Badges**

Some of the merit badges that are required for Eagle are already included in our regular camp program. They are: Camping, Cooking, Emergency Preparedness, Environmental Science, First Aid, Lifesaving, Hiking and Swimming.

The SPECIAL badges offered in the Trail To Eagle program, and outlined in the schedule that follows are: Communications, Citizenship in the Community, Citizenship in the Nation, and Citizenship in the World.

Eagle Required Camp Badges				
Merit Badge	Area	Time		
Camping	Scoutcraft	9 to 10, 11 to 12, 2 to 3		
Cooking	Scoutcraft	3 to 4		
Emergency Preparedness	Scoutcraft	10 to 11, 3 to 4		
Environmental Science	Nature	9 to 10, 2 to 3, 3 to 4		
First Aid	Health Lodge	10 to 11, 2 to 3		
Lifesaving	Waterfront	10 to 12		
Swimming	Waterfront	9 to 11, 11 to 12 and 4 to 5		
Hiking	Scoutcraft	Schedule with Staff		
Special Trail to Eagle Badges				
Merit Badge	Area	Time		
Citizenship In the Community	Office	4 to 5		
Citizenship in the Nation	Office	3 to 4		
Citizenship in the World	Office	2 to 3		
Communications	Office	11 to 12		

### **Trail to Eagle Prerequisites**

These badges require more advance work than others, and we expect it to be completed at the proper level prior to coming to camp. All prerequisites for these badges will be turned in at the Trail to Eagle orientation after dinner on Sunday night. The counselor will review them to ensure they are done to the proper level. All prerequisites for these badges MUST be typed.

Merit Badge	Prerequisite
	2a, 2b, 3a, 4a, 4b, 5, 7a, 7b, 7c
Citizenship in the Community	Scouts should also bring a map of their town.
	Book not required but strongly recommended.
	2, 3, 6, 8
	Scouts should also bring the front page of newspapers
Citizenship in the Nation	they read, or notes from the evening news.
	Scouts should also bring the typed letter to their Senator
	or Congressman.
	Book not required but strongly recommended.
	3a, 3b, 7 Select and complete any two of the five options
Citizenship in the World	prior to reporting to camp.
	The merit badge pamphlet is required for this badge.
	5, 7, 9 (typed / printed out)
Communications	Req 1, 2, 9 are best done in advance.
	Book is not required, but helpful

All prerequisites must be typed for these badges!

# **Camp NoBeBoSco Older Scout Opportunities**

**Mountain Biking** (age 12 or 2nd year): We have bikes in camp, as well as safety gear. Scouts may not bring their own bikes to camp. The bikes are available to sign out at the QM for use on our trails only. Safety Course and card required.

**Climbing/Rappelling** (age 12 or 2nd year just for open times, not merit badge): We will offer our wall during the week and will announce these times at camp. We will also offer Climbing MB (age 13) this year from 3-4 and 4-5, limited numbers, however.

**OCSOBEBON Award** (4th year at a summer camp or older) This is a self-guided program that will involve activities from all aspects of camp. Scouts will work on their own to complete the activities earning a neckerchief upon completion.

**Kayaking Merit Badge** (age 12 or 2nd year)

**Welding Merit Badge** (age 16 or older) - Based at QM, take the opportunity to learn the trade of welding and create a unique momento of your time at camp!

**BSA Paddle Boarding** (3rd year at a BSA Camp) - 2-3 at Waterfront - try your hand at paddle boarding with a chance to earn the BSA award.

# **Camp Emergency Procedures**

### **Siren Sounds**

- **Wobble Siren**: (Pulsating Siren) This means fire, severe storm, or other natural phenomena, all Scouts report to the A-Field.
- Long, steady siren: This means lost camper or bather, all scouts report back to the A-Field.
- Short Blast: This is the "all clear" signal--everyone resumes activities.

### Fire In Camp

- Send someone immediately to camp office and report findings and location.
- Remove unnecessary persons from area.
- Wobble siren will be sounded
- Everything in camp is to stop, all scouts report to A-Field.
- Leader's take head count of their troops and send SPL to Smith Lodge on the A-Field.
- Staff report to their assigned Fire Destinations.
- When fire is under control, the "all clear" signal will be sounded.
- Local Fire Companies are ONLY contacted by the Camp Director, Ranger, or their designated representative.

### **Lost Bather**

- A long, steady siren is sounded.
- Scouts report to A-Field.
- Troop leaders take head count and send report to the Program Director ASAP.
- Aquatics staff immediately enact "Lost Bather Search Procedure". Others assigned to waterfront begin as they arrive.
- All Clear signal will be sounded when person is found.

### **Lost Camper**

- Scout name, troop number, and campsite are reported to camp office.
- A long, steady siren is sounded.
- Scouts report to A-Field.
- Troop leader takes head count and sends report to Smith Lodge.
- Staff report to same duty assignments as lost bather, and await further instructions.
- Staff begin search procedures as necessary.
- All Clear signal will be sounded when person is found.

### **Sever Weather Procedure / Weather Restrictions**

- Everyone is notified as necessary.
- Restrictions could include closure of waterfront, closure of ranges, closure of program areas.
- Campers will be reminded on a regular basis to consume adequate amounts of fluids during severe heat conditions.
- Troops are provided a list of their emergency shelter location at check-in time.

### **Storm Emergencies/Earthquakes/Tornadoes/Hurricanes/Hazardous Spills**

- Troops report to designated shelter area, as per instructions in Sunday Leaders Packet.
- Runners are sent to the troop sites, and areas are notified if it is during regular hours.

### **Health Lodge Procedures**

- Illness or injuries are reported to Health Lodge.
- Health Lodge is available for emergencies at any time.
- Sick call is immediately after each meal for minor problems.
- Send Scouts with a leader or a buddy when going to Health Lodge.
- It is the leader's responsibility to transport scouts to hospital if required.
- The leader should contact the parents if any hospital/doctor situation should arise.
- <u>Camp Director</u> has final say if there is a question as to whether a Scout should be transported to hospital, sent home, or any other major decision.
- If a camper must stay at Health Lodge more than one day, leader will be notified and parents will be asked to pick up the Scout.
- It is a shared responsibility between the Unit leaders and Health Officer to see that medication is distributed at the appropriate time. This will be done with medicine boxes and logs in the site.

### **Health Emergencies**

- If a scout is injured, immediately notify Health Officer.
- An injured scout should not be moved until Health Officer arrives.
- In a dire emergency, Camp Director may call ambulance or direct staff to transport scout/leader.
- In most circumstances, troop provides transportation to hospital or Doctor if required.

# **What to Bring to Camp**

Available at the Trading Post

Troop Checklist	
American Flag, Troop Flag, Patrol Flag(s)	Troop First Aid Kit
Reference books, merit badge books, etc	Equipment for special events, skits, camp wide games
Trail tents (if needed)	Trail cooking equipment (if needed)
Wood Tools (QM has some to loan)	Rope, Twine, String
Troop Rosters	Troop Advancement Schedule
3 Troop Checks for end of week purchases	Copies of troop medicals!

Scout Checklist:	
Sleeping bag or blankets, mattress	Poncho
Hiking Boots	Sneakers
Complete Summer uniform – including shorts / socks!	Warm jacket
Toilet Kit (soap, toothbrush, comb, etc)	Towels (bathing and swimming)
Sleeping clothes	Socks
Underwear	T-shirts
Shorts	Swim suit
At least 1 pair of long pants	Boy Scout Handbook
Flashlight	Scout Knife
Pillow	Air Mattress /Foam Cushion
Backpack If Needed	Insect Repellent
Fishing Equipment	Pen, Pencil, Paper
Merit Badge Books	Medical Form
Props for troop / patrol skits	Trading Post Spending Money (\$30-40)
No Cell Phones or iPhones!	- Disconnect! Enjoy nature!

### **OTHER POSSIBLE ITEMS:**

Canteen

Individual First Aid Kit

Extra flashlight bulb

Camera and film or digital camera.

Sewing Kit

Utensil/cook kit for troop cook outs

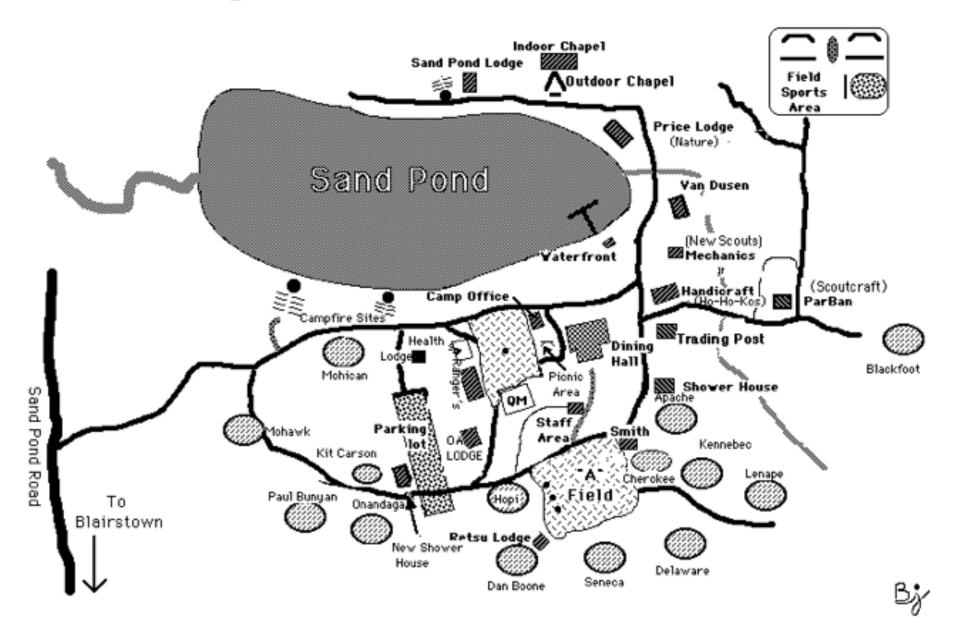
Compass

Mirror

Batteries

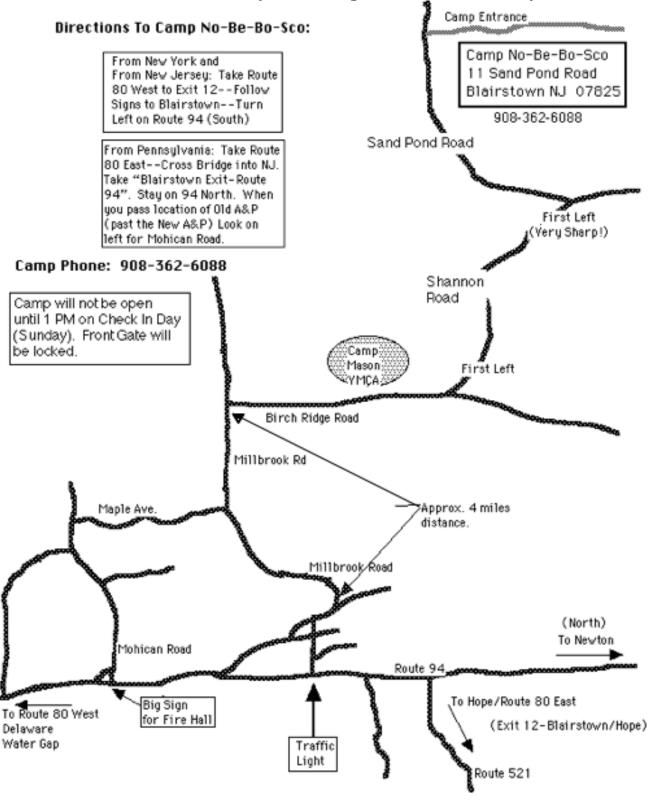
Crazy Outfits for special camp activities

# Camp No-Be-Bo-Sco



## **Directions To Camp**

Some GPS units will take you the wrong direction, be sure to stay alert.



# **ADVENTURER AWARD**

The Adventurer Award is for those scouts who have attended camp for at least three years. Once the scout has completed all the requirements and obtained the proper signatures, the unit leader should present this form to the troop commissioner for verification.

R	F	റ	U	П	₹	F	M	F	N	ΙT	S	•

1. Earn at least two of the following during can a. Archery Award b. Rifle Award c. Mile Swim d. B.S.A. Lifeguard e. Trail Award	
• • • • • • • • • • • • • • • • • • • •	reviously earned, at least two of the following merit following badges this year at camp (a total of three
, ,	i. Lifesaving
b. Soil and Water Conservation	
c. Wilderness Survival	• •
	k. kayaking
d. Rifle Shooting	I. Canoeing
e. Leatherwork	m. Nature
f. Small Boat Sailing	m. Archery
g. ShotGun Shooting	n. Horsemanship
h. Climbing	o. welding
Teach Camping, Cooking or Hiking Skills to a Skills taught:      Scoutmaster's Signature	
in camp: Senior Patrol Leader, Patrol Leader, J Leader or Troop Guide. (If these positions are Scoutmaster may assign another position which	h may qualify as a leadership role.)
Scoutmaster's Signature	
5. Take part in the planning and organization o camp wide game, lake regatta).	f a camp wide or Troop event (i.e., campfire, callout,
6. Spend one night with one or more buddies s made, or show proof of having earned Wilderne	leeping on a ground bed and shelter which you have ess Survival Merit Badge.
Scout's Name Tro	oop
Commissioner Dat	te

# TRAIL AWARD

### Rules:

- 1. All hikes must be under the direction of an adult leader.
- 2. All hikes must be done during your stay in camp this year.
- 3. Hikes may be taken as a part of the Hiking Skill Requirements or Merit Badge, or in conjunction with a troop overnighter or day trip.
- 4. Every hiker must have a buddy--no solo hikes are allowed.

Requirements:	
1. Tell your Scoutmaster the direc	tions to the following locations
around Camp:	
a. Millbrook Village	e. Yellow Trail Loop
b. Van Campens' Glei	n f. Lost Cabin
c. Fairview Lake	g. Catfish Pond Fire Tower
d. Sunfish Pond	h. B-17 Plane Crash Site
2. Take hikes to any three of the	locations listed above.
Hike 1: location	Scoutmaster's initials
Hike 2: location	
Hike 3: location	
3. Help maintain a local trail on o erosion, etc.).	one of your hikes (Post trail signs, clean brush, check
Verifying initials (adult leader o	or staff)
4. Present yourself to your unit le gear and attire suitable for the	eader for inspection prior to your first hike. Have proper type of hike.
Scoutmaster's initials	
5. Earn at Camp, or show proof	that you previously earned, the Totin' Chip Award.
· · · · · · · · · · · · · · · · · · ·	ht basic points of a compass and their degree readings. Ite to your Scoutmaster the actual direction of magnetic
CERTIFICATION OF COMPLETION:	
Applicant's Name	Troop
Scoutmaster's signature	Date
Commissioner's signature	Date

# **ACHIEVEMENT AWARD**

Each scout will have the opportunity to earn an annual Achievement Award during his stay in camp. The award will be a pocket emblem with numbers indicating years of attendance at Camp NoBeBoSco. To be eligible for the one-year award, the scout must complete 4 out of the 12 requirements; for the second-year award, the scout must complete 5 out of 12; for the third year award, the scout must complete 6 out of 12; for the fourth year award, the scout must complete 7 out of 12; and for the Veteran Camper award, the scout must complete 8 out of 12.

Scout's Name:	Troop	Year At Camp:	Commissioner:
REQUIREMENTS:			
1. Earn one merit badge	. (Leaders - help a	a Scout earn)	
2. Complete a camp imp (this requirement may be don			<del></del>
3. Complete 5 new skill r badge (other than the merit badge)			
4. Participate as a memb	er of your troop in	a camp wide event.	
5. Complete a five-mile h	nike while in Camp		
6. Participate with your to camp 7. Participate with your to	• • • •	•	
8. Get a statement from while in Camp.	your Scoutmaster	that you have followed	the Scout Oath and Law
9. Attend a religious serv	rice of your choice	while in Camp.	
10. Earn one of the follow 1. Archery Awa 2. Rifle Range 3. Trail Award 4. Mile Swim 5. Totin' Chip 6. Paul Bunyar 7. Adventurer A 8. Become a s 9. Ocsobebon 10. BSA Lifegu 11. Attend a gu	ard Award  Award  Award  wimmer if you are  Award  ard	: a beginner/non-swimm	er

Award segments are only available at the camp trading post during the summer season. So make sure you purchase during the summer!

\_\_11. Spend 2 hours teaching skills to scouts in your troop working on Tenderfoot through First

Class requirements.

# HONOR PATROL

The Honor Patrol Award will be given to those patrols, which earn at least 350 points from a total of 400 possible points. All points are awarded by the unit leader and verified by the troop's commissioner. No stipulation is made as to the size of the patrol. Points are awarded for patrol activities; therefore, a patrol is not handicapped by having more or less than the recommended eight scouts per patrol.

When a patrol has earned the requisite number of points, the patrol leader should sign this form and present it to his unit leader. The unit leader will review the form and sign it upon approval. The signed form should then be presented to the troop's Commissioner.

NOTE: The Camp reserves the right to not give this award due to any unscout-like behavior

REQUIREMENTS	
1. Name (50 points)	A patrol name decided upon and used by the patrol members
2. Yell (25 points)	An original yell relating to the patrol name
3. Call (25 points)	A few words or sounds that can be used by patrol for recognition
4. Flag (25 points)	A flag made by patrol and flown in patrol site
5. Leadership (25 points)	An elected patrol in camp
6. Spirit (50 points)	Demonstration of spirit by use of name, yell, call and flag
7. Co-operation (50 points)	Patrol cooperates with patrol leader, unit leader and staff
8. Advancement (50 points)	Each member of patrol advances one rank or earns one merit badge or passes 5 skill activities.
9. Participation (50 points)	Patrol enters into troop and camp activities
10. Project (50 points)	Patrol participated in campsite or camp wide mprovement project
PATROL NAME	TROOP CAMPSITE
PATROL LEADER'S SIGNATURE _	
SCOUTMASTER'S SIGNATURE _	
COMMISSIONER'S SIGNATURE	



# Horsemanship 2016

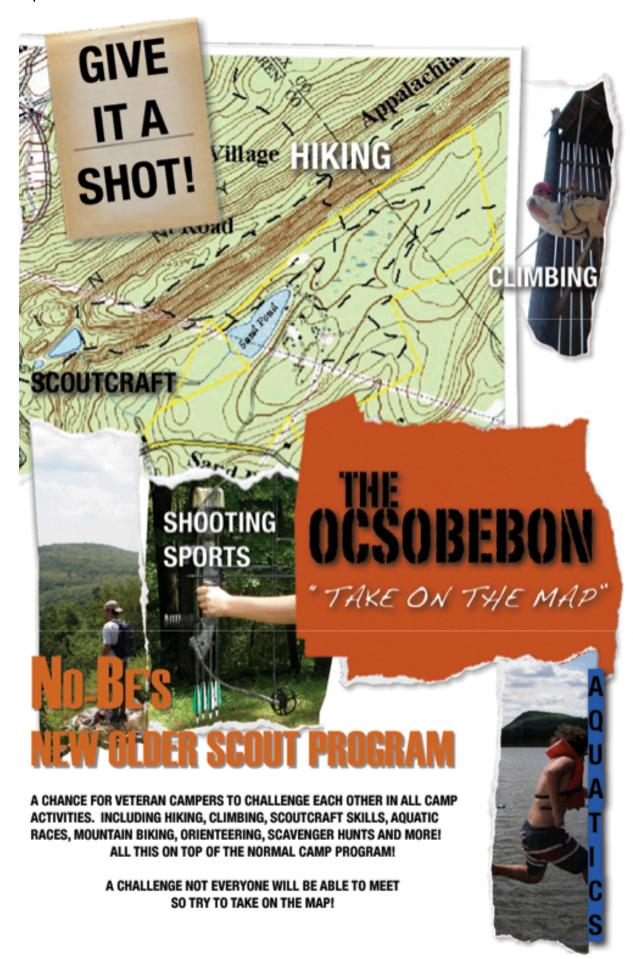
The Horsemanship Merit Badge program is offered at a local farm in Blairstown. Scouts 13 and older are eligible to take part in this program.

Scouts should schedule the 9:00am to 11:00am sessions to participate. You can schedule an 11-12 merit badge.

Long pants and study shoes are necessary.

Sign-up will be immediately after dinner on Sunday. This program costs just \$45.00 per scout for a once in a lifetime opportunity!

We are limited in number of Scouts allowed.



# Camp No-Be-Bo-Sco OFFERING FUN, THRILLS, AND OUTDOOR ADVENTURE!



Campi

No-Be-Bo-Sco

Great Staff!

Great Program!



new opportunities for advancing in the skills of Scouting.

Swimming, boating
and canoeing; field sports
such as riflery, archery and
shotgun, exploration hikes,
programs for new and veteran
Scouts, handicraft, horsemanship
Scoutcraft, a weekly theme
and campfires.

These are just a few of the activities enjoyed by campers in a week





Great food!







# Camp No-Be-Bo-Sco 2016 Leader's Guide Camp No-Be-Bo-Sco

An Adventure In Scouting Excellence Since 1927 www.campnobebosco.org





# For the Whole Troop:

- **Theme Based Program** each summer is guided by an ongoing and engaging theme to keep you working all week!
- Four Campfires Opening, First Year Camper, OA, Closing
- Wednesday Water and Land Games Inter-troop competition at the pond and the A-Field
- Thursday Night Carnival and BBQ Troop led games by the Dining Hall

### For the New Scout:

• **First Class Adventure** – Work on new Scout skills, while experiencing all the Camp has to offer. 4 Hours each day with time to still earn 2 merit badges!

# For the Experienced Scout:

- **Trail to Eagle** required merit badges, by experienced counselors. (Offered every week)
- **The OcSoBeBon** Complete tasks and challenges in each area of NoBe.
- Welding try your hand at producing a metal eagle.
- Horsemanship Visit our off site farm to work on the badge!
- **Mountain Biking** Traverse the trails of camp on one of our many mountain bikes

# Camp Menu

# Sunday

Pot Roast

### Monday

Pancakes Grilled Cheese Spaghetti

### Tuesday

Breakfast Sandwich Make Your Own Tacos Roast Pork

### Wednesday

French Toast Picnic Lunch London Broil

### Thursday

Skillet Breakfast Fresh Pizza Barbecue Chicken

### Friday

Pancakes Meatball Subs Thanksgiving Dinner

### Saturday

Croissandwich

# **Over 45 Merit Badges**

American Heritage – Archery – Art – Astronomy – Backpacking – Basketry – Bird Study – Camping – Canoeing – Climbing – Cooking – Emergency Preparedness – Energy – Environmental Science – First Aid – Fish and Wildlife – Fishing – Forestry – Geocaching – Geology – Hiking – Horsemanship – Indian Lore – Insect Study – Kayaking – Leatherwork – Lifesaving – Mammal Study – Nature – Orienteering – Photography - Pioneering – Reptile Study – Robotics - Rifle Shooting – Rowing – Search and Rescue – Shotgun Shooting – Small Boat Sailing – Soil and Water Conservation – Space Exploration – Swimming Weather – Welding – Wilderness Survival – Wood Carving – Woodworking

# **Summer Camp Roster**

	(	CAMP NO-BE-BO-SCO SUMMER CAMP ROSTER		
TROOP:	Town:	Council:	District:	
WEEK ATTENDING:				
WEEK ATTENDING.	All Loadors must be regio	tered with the BSA and troop must bring proof. She	ould have uniform!	
				Which Days?
Leader:	LEADER'S NAMES:	ADDRESS,CITY, STATE, ZIP:	PHONE #:	which Days?
Assistant:				
	SCOUT NAMES:	ADDRESS, CITY, STATE, ZIP:	PHO	NE #:
SPL: 1				
2				
3				
4				
5				
6				
7				
8				
9				
10				
11				
12				
13				
14				
15				
16				
17				
18				
19				
20				
21				
22				
23				
24				
25				

# Guide to Number of Leaders and Number of Free Leaders/Refund Info

#Scouts	#Free leaders	Total # Leaders Allowed	#Scouts	#Free leaders	Total # Leaders Allowed
4	2	2	33	5	6
5	2	2	34	5	6
6	2	2	35	5	6
7	2	2	36	5	7
8	2	2	37	5	7
9	2	3	38	5	7
10	2	3	39	5	7
11	2	3	40	6	7
12	2	3	41	6	7
13	2	3	42	6	7
14	2	3	43	6	8
15	2	4	44	6	8
16	3	4	45	6	8
17	3	4	46	6	8
18	3	4	47	6	8
19	3	4	48	7	8
20	3	4	49	7	8
21	3	4	50	7	9
22	3	5	51	7	9
23	3	5	52	7	9
24	4	5	53	7	9
25	4	5	54	7	9
26	4	5	55	7	9
27	4	5	56	7	9
28	4	5	57	7	10
29	4	6	58	8	10
30	4	6	59	8	10
31	4	6	60	8	10
32	5	6			
		Contact camp director fo	r counts if over	60 scouts.	

### **PAYMENTS & REFUNDS**

There is a Non-Refundable cancellation fee of \$100.00 for each registered participant or unit who cancels going to camp.

All requests for refund must be in writing. No refunds will be issued without a written request. All requests must be emailed to Linda Vennik at <a href="maileo.linda.vennik@scouting.org">linda.vennik@scouting.org</a> or mailed to PO Box 670, Oakland, NJ 07436, ATTN: Linda Vennik.

Refunds will be issued for medical reasons, death in the family or they will be reviewed and a decision will be made based on the information we receive.

### QUESTIONS AND ANSWERS:

If my scout has paid and decides not to attend camp can he get a "Full" refund? NO. Cancellations have a Non-Refundable cancellation fee of \$100.00 per session.

### Is the cancellation fee ever waived?

Cases are considered on an individual basis and must be requested in writing.

### What about "No Shows"?

It is the Unit Leader's responsibility to notify the council office and the camp that there has been a change in participants before they go to camp. Without prior notification that a scout or unit will not be attending summer camp, that scout or unit will forfeit any deposits or monies that have been paid.

# Prerequisite Verification form. (make copies as needed)

Please use this form to obtain Leader and parent/guardian signatures for requirements that require pre-camp verification. Examples would be camping requirements for Camping Merit Badge (list the trips), meal requirements for Cooking Merit Badge, hikes for Hiking Merit Badge, etc.

Name of Badge:
Scout's Name:
Troop #:
Community Name:
Council Name:
•
Signature of Scout:
Signature of Leader:
Signature of Parent/Guardian:
Please be aware that the requirements are still reviewed by the camp counselors, and some portions may need to be demonstrated again at camp

