

### **TERMS AND CONDITIONS**

### PRICES

All prices are subject to change without notice and are not guaranteed.

### TERMS

Net 30 days from date of invoice on approved credit.

### **MINIMUM CHARGE**

A service charge of \$5.00 will be added onto order less than \$50.00

### FREIGHT

All goods are invoiced FOB Chino, CA. Upon delivery of shipments to the carrier, title to, and the risk of loss or damage in transit for such shipments, passes to our customer.

### **FREIGHT ALLOWANCE**

Full freight will be prepaid on orders of \$1,000 or more to a single destination in the continental U.S., by carrier and route of our choice. Shipment less than \$1,000 will not be shipped on a prepaid basis. If higher freight charges are incurred from customers specifying a carrier or route of their choice, the additional cost will be added to that customer's invoice.

### **DELIVERY CONDITIONS**

Shipping schedules are our best estimates, and cannot be guaranteed. We are not responsible for any direct or consequential loss or damage resulting from an inability or delay in meeting shipping schedules. It is the customer's responsibility to count the total cartons before he/she signs the bill of lading. Claims for shortages, damage, and/or incorrectly filled orders must be filed with Customer Service within 7 days of receipt of material.

### RETURNS

All merchandise returned for credit must have prior written authorization from the PAMEX Sales Department. A Return Merchandise Authorization number will be issued and a copy of this itemized list must accompany the returned shipment with a stated explanation for the return. All merchandise returned for credit must be in clear salable condition. Requests for credit returns are allowed within six months of the original invoice date. All parts, special orders and non-stock items are not returnable. Requests for credit returns are allowed within six months of the original invoice date. A 40% restocking charge will be accessed on returned merchandise. Any labor items, such as keying charges are not eligible for credit. Freight for the returned merchandise is the responsibility of the returning party.

### ANSI STANDARD

All residential locks meet A 156.2 series Grade 3 requirements.

All commercial locks meet A 156.2 series 4000 Grade 1 or Grade 2 requirements and UL 3-hour fire rating.

All commercial deadbolts meet A 156.5 series 4000 Grade 1 or Grade 2 requirements and UL 3-hour fire rating.

LATCH STANE	DARD Brass & Stee	el Casting
Residential Series	Exterior:	1" face, 2-3/8" deadlatch, 1/4" radius round corner mortise type.
	Interior:	1" face, 2-3/8" plainlatch, 1/4" radius round corner mortise type.
	Deadbolt:	1" face, 2-3/8" deadbolt, 1/4" radius round corner mortise type. (FD2, FD3 series)
		1" face, Adjustable deadbolt, 1/4" radius round corner mortise type. (FDK, FDS series
		locks supplied with UL latch meets NFPA 80-180 requirements for 1 hour wall
	with 1/3 hour	fire rating.
Commercial Series	For Annapolis, Pendleton,	, Alameda, Montclair SeriesH. D. G1 Cylindrical Locks
	Exterior:	1-1/8" face, 2-3/4" UL listed deadlatch, square corner mortise type
	Interior:	1-1/8" face, 2-3/4" UL listed plainlatch, square corner mortise type
	For Davidson, Princeton S	SeriesH. D. G2 Cylindrical Locks
	Exterior:	1-1/8" face, 2-3/4" UL listed deadlatch, square corner mortise type
	Interior:	1-1/8" face, 2-3/4" UL listed plainlatch, square corner mortise type
	For G2 Tubular Interconne	ected Locks
	Double locking	g:
	Deadbolt:	1-1/8" face, Adjustable UL listed deadbolt, square corner mortise type
	Entry:	1-1/8" face, Adjustable UL listed deadlatch, square corner mortise type
	Single locking	μ.
	Deadbolt:	1-1/8" face, Adjustable UL listed deadbolt, square corner mortise type
	Passage:	1-1/8" face, Adjustable UL listed plainlatch, square corner mortise type
	For Cambridge, Dallas, Si	ierra SeriesG2 Tubular Locks
	Exterior:	1" face, Adjustable UL listed deadlatch, 1/4" radius round corner mortise type
	Interior:	1" face, Adjustable UL listed plainlatch, 1/4" radius round corner mortise type
	For Deadbolt FDP serie	s 1-1/8" face, 2-3/4" UL listed deadbolt, square corner mortise type
	FD7 series	s 1" face, Adjustable UL listed deadbolt, square corner mortise type
	FD8 series	s 1" face, Adjustable non-UL listed deadbolt, round corner mortise type
STRIKE PLAT	E STANDARD	
Residential Series	Tubular lock:	FT4SP — 1-3/4"x2-1/4" full lip, 1/4" radius round corner
	Deadbolt:	FD9SP $-$ 1-3/4"x2-1/4" full lip, 1/4" radius round corner for FD2, FD3, FDK, FDS an
	2000000	G3 handlesets
		FD1SP $-$ 1-1/8"x2-3/4", square corner for G2 handlesets
Commercial Series	For Annapolis, Pendleton,	
	Alameda, Montclair:	FASA — 1-1/4"x-4-7/8" ASA-strike, square corner
	For Davidson, Princeton:	FASA $-$ 1-1/4"x-4-7/8" ASA-strike, square corner
	For Tubular Interconnected	
	Deadbolt:	FD1SP — 1-1/8"x2-3/4", square corner for deadbolt
	Tubular lock:	FT7SPG — 1-1/8"x2-3/4" T-strike, square corner for leverset
	Ful Calliblidge, Dallas, Si	erra Series Tubular Locks: FT4SPG — 1-3/4"x2-1/4" full lip, 1/4" radius round corner
	For Doodbolt FDD parior	$FT43FG = 1-3/4 \times 2-1/4$ full lip, 1/4 fadius found contents s: FD1SP = 1-1/8"x2-3/4", square corner
		5: FD1SP - 1-1/8"x2-3/4", square corner
Natas Ordana fan mua		5: FD1SP — 1-1/8"x2-3/4", square corner
		26D finishes will be packaged with latches and strike plate in 32D finish.
KEYWAY	auct in 10B, 11P or 19 finishe	es will be packaged with latches and strike plate in 10B finish.
	andardı. Damay Finin avil i	
		er KW keyway. (5-pin SC "C" keyway available)
Commercial Series S		er SC "C" keyway. (5-pin SC "C" and KW 5-pin keyway available)
	FD8 Series with KV	•
		e from residential KW keyway to SC "C" keyway.
No upcharge	for changing from commer	rcial SC "C" keyway to KW keyway.

### PACKAGING

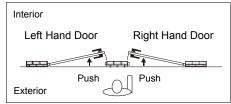
All locks are shipped box packed as standard. Package includes latch, strike, screws and instruction. All key locks packed with two keys. Visual Package is also available by special order only.

### **DOOR HANDING**

### How to determine the handing of a door:

- The hand of a door is always determined by facing the OUTSIDE of a door.
- If the hinge is on the left side of the door, the door is left handed (LH).
- If the hinge is on the right side of the door, the door is right handed (RH).

Not all products are handed; only specify handing when required.



### **KEYING OPTION**

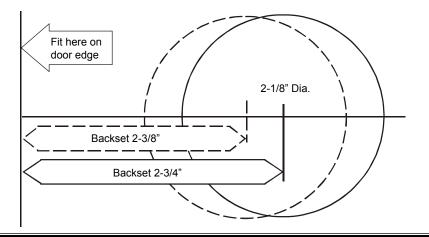
Code	Description
KA2,3,4	Keyed Alike 2,3,4
KD	Keyed Differently
MK	Master Keyed
CK	Construction Keyed
MCK	Master + Construction Keyed
GMK	Grand Master Keyed

### PAMEX LOCKS FINISH CODE

- All residential entry locks and deadbolts are shipped KA4 (Keyed Alike 4). Handlesets are shipped KD (Keyed Differently) unless otherwise specified.
- All commercial entry locks and deadbolts are shipped KA2 (Keyed Alike 2) unless otherwise specified. Interconnected locks are shipped KD (Keyed Differently).
- Rekeying charge, please see page F-47.
- For I/C Core keying charge, please see page D-15.

Pamex Code	Description	US Code	BHMA Code
0	Oil Rubbed Bronze	10B	613
2	Polished Chrome	26	625
6	Satin Stainless Steel	32D	630
7	Polished Brass	3	605
8	Antique Brass	5	609
9	Matte Black	19	622
С	Antique Nickel	15A	620
Μ	Zirconium, Lifetime Polished Brass	L03	505
S	Satin Chrome	26D	626
Р	Satin Nickel	15	619
K	Venetian Bronze	11P	

### Door preparation template for ALL residential series, Grade 2 deadbolt and Grade 2 tubular locks.



### **PRODUCT WARRANTIES – MULTIFAMILY DWELLINGS**

#### LIMITED WARRANTY

Pamex Inc. warrants its products against defects in workmanship, materials, or operation subject to ordinary wear and tear as it pertains to particular installations. Pamex Inc. does not warrant against defects due to improper installation or maintenance, and will not accept responsibility or liability should our products be used in instances for which they were not designed.

Pamex Inc. is not liable for incidental or consequential damages. This warranty gives you specific legal rights and you may also have other rights that vary from state to state.

Pamex Inc. reserves the right to make changes in designs and specifications or to make additions or improvements on its products without notice and without incurring any obligation to incorporate them on products previously manufactured.

#### LIFETIME MECHANICAL WARRANTY

Pamex Inc. extends a full lifetime mechanical warranty to the original Developer of Record against defects in material and workmanship as long the Developer of Record maintains ownership to the premises upon which the product was originally installed.

This warranty DOES NOT INCLUDE: abused or misused products, or products used in applications not intended for use as stated in the product specification documents.

#### **5-YEAR FINISH WARRANTY**

Pamex Inc. extends a full 5-year warranty to the original Developer of Record against defects in material and workmanship as long the Developer of Record maintains ownership to the premises upon which the product was originally installed.

A finish deterioration occurring from the use of paints, solvents or other chemicals is not a defect in the finish and is not covered by this warranty.

This warranty DOES NOT INCLUDE: abused or misused products, or products used in applications not intended for use as stated in the product specification documents.

#### **BATH ACCESSORIES & DOOR HARDWARE WARRANTY**

Pamex warrants its bath accessories and door hardware products against defects in manufacture for one year from the Official Project Close-out Date.

#### **PRODUCT RETURN POLICY**

All returned products must meet the following criteria to receive credit: return shipping charges prepaid to Pamex Inc. from Developer of Record within one year of Official Project Close-out Date and written (RMA) authorization.

Should returned items be determined defective, Pamex Inc. reserves the right to either repair or replace the product in question.

### **PRODUCT WARRANTIES – SINGLE FAMILY DWELLINGS**

#### LIMITED WARRANTY

Pamex Inc. warrants its products against defects in workmanship, materials, or operation subject to ordinary wear and tear as it pertains to particular installations. Pamex Inc. does not warrant against defects due to improper installation or maintenance, and will not accept responsibility or liability should our products be used in instances for which they were not designed.

Pamex Inc. is not liable for incidental or consequential damages. This warranty gives you specific legal rights and you may also have other rights that vary from state to state.

Pamex Inc. reserves the right to make changes in designs and specifications or to make additions or improvements on its products without notice and without incurring any obligation to incorporate them on products previously manufactured.

#### LIFETIME MECHANICAL WARRANTY

Pamex Inc. extends a full lifetime mechanical warranty to the original user of Pamex products against defects in material and workmanship as long as the original homeowner occupies the residential premises upon which the product was originally installed.

This warranty DOES NOT INCLUDE: abused or misused products, or products used in commercial applications.

#### 5-YEAR FINISH WARRANTY

Pamex Inc. extends a full 5-year warranty to the original user of Pamex Inc. against tarnishing as long as the original homeowner occupies the residential premises upon which the product was originally installed.

This warranty DOES NOT INCLUDE: abused or misused products, or products used in commercial applications. Upon return of a defective product to Pamex Lock, we reserve the right to replace or repair it.

A finish deterioration occurring from the use of paints, solvents or other chemicals is not a defect in the finish and is not covered by this warranty.

#### **BATH ACCESSORIES & DOOR HARDWARE WARRANTY**

Pamex warrants its bath accessories and door hardware products against defects in manufacture for one year from the date of purchase.

#### **PRODUCT RETURN POLICY**

All returned products must meet the following criteria to receive credit: return shipping charges prepaid to Pamex Inc. from Home Developer of Record within one year after escrow closeout and written (RMA) authorization.

Should returned items be determined defective, Pamex Inc. reserves the right to either repair or replace the product in question.

Commercial						
Products	Warranty					
Grade 1 Commercial Locks & Latches	Life-Time Mechanical / 5 Years Finish					
Grade 2 Commercial Locks & Latches	Life-Time Mechanical / 5 Years Finish					
GC4400 (Grade 1 - Door Closer)	25 Years Mechanical / 5 Years Finish					
GC5900 (Grade 1 - Door Closer)	25 Years Mechanical / 5 Years Finish					
GC8700 (Grade 2 - Door Closer)	10 Years Mechanical / 5 Years Finish					
GC800 (Grade 2 - Door Closer)	10 Years Mechanical / 5 Years Finish					
E7000 (Grade 1- Exit Device)	10 Years Mechanical / 5 Years Finish					
E5000 (Grade 1 - Exit Device)	10 Years Mechanical / 5 Years Finish					
E8000 (Grade 2 - Exit Device)	10 Years Mechanical / 5 Years Finish					
E2000 (Grade 2 - Exit Device)	10 Years Mechanical / 5 Years Finish					
Commercial Door Hardware	1 Year Mechanical / 1 Year Finish					
Bath & Hospitality Accessories	1 Year Mechanical / 1 Year Finish					
Resi	dential					
Products	Warranty					
Grade 2 Residential Exterior Handlesets	Life-Time Mechanical / 5 Years Finish					
Grade 3 Residential Exterior Handlesets	Life-Time Mechanical / 5 Years Finish					
Grade 3 Residential Deadbolts	Life-Time Mechanical / 5 Years Finish					
Grade 3 Residential Interior Locks	Life-Time Mechanical / 5 Years Finish					
Grade 3 Residential Interior Latches	Life-Time Mechanical / 5 Years Finish					
Residential Door Hardware	1 Year Mechanical / 1 Year Finish					
Bath Accessories	1 Year Mechanical / 1 Year Finish					

### **CARE & MAINTENANCE STATEMENT**

### MECHANICAL

In order to extend the life of your Pamex Locks you should complete the following steps:

- Inspect the lock for excessive accumulation of dirt and residue in the operating mechanism.
- Lubricate the keyway by placing a small amount of flaked graphite on the key and inserting it into the keyway. *Caution: Using too much flaked graphite will attract moisture and gum up the cylinder.*

### FINISH

#### Lifetime Polished Brass (PVD)

Wipe clean with a streak-free glass cleaner and soft cloth.

### Satin Stainless Steel (US32D)

Use Plastic pad or bronze wool. Protect with metal polish or car wax.

### Oil-Rubbed Bronze (US10B) & Dark Bronze (US12P)

Use Lemon oil then polish with dry cloth

### Polished Brass (US3), Antique Brass (US5), Venetian Bronze (US11P), Antique Nickel (US15A), Satin Nickel (US15), Polished Chrome (US26) & Satin Chrome (US26D)

A final protective lacquer coating is applied to these finishes. To maintain the finish, wipe the hardware with a soft, water-dampened cloth. Never use abrasives, ammonia, or other harsh chemicals.

Pamex

# **GENERAL INFORMATION**

# 

US CODE	3	5	10B	11P	15	15A	19	26	26D	32D	L03
BHMA	605	609	613		619	620	622	625	626	630	505
HANDLESETS											
Alhambra				•	•						•
Catalina	•		•		•	•					
Granada				•	•						•
Lexington	•	•	•	•	•	•	•	•			•
Springfield	•	•			•						
Troy			•	•	•			•			
Tuscany			•	•	•						
Victorian	•	•			•						
LEVERSETS											
Calypso	•	•			•						
Denver	•		•		•						
Florence	•	•			•						
Milano	•	•		•	•						
Mira					•			•			
Naples	•		•	•	•	•	•	•			
Newberry	•		•		•	•					
Olympic	•	•			•			•			
Onyx					•			•			
Savannah	•	•			•						
Tahoe					•			•			
Viano	•		•		•	•					
KNOBSETS											
Baron	•	•	•	•	•	•	•			•	
Belle	•	•								•	
Chester	•		•	•	•						
Saturn	•	•	•		•	•		•		•	•
DEADBOLTS											
FD2	•	•	•	•	•	•	•	•		•	
FD3	•	•	•	•	•	•	•	•		•	•
FDK/FDS					•			•			
SLIDING DOOR LO	OCKS										
Privacy	•	•	•	•	•	•		•	•		
Passage	•	•	•	•	•	•		•	•		

Pamex

## **GENERAL INFORMATION**

## $\textbf{PAMEX}_{\scriptscriptstyle{(\! R\!)}}$ COMMERCIAL LOCK FINISH CHART

US CODE	3	5	10B	11P	15	15A	19	26	26D	32D	L03
внма	605	609	613		619	620	622	625	626	630	505
COMMERCIAL LOCKS											
Alameda					•				•		
Annapolis			•						•		
Cambridge	•	•			•				•		
Concord / Westfield	•				•				•		
Dallas			•		•						
Daytona / Fremont			•		•						
Davidson			•		•						
Kenton / Tacoma					•			•			
Montclair			•								
Newport / Hampton			•		•						
Pendleton			•		•						
Princeton	•	•	•						•		
Sierra	•	•								•	
Sterling / Ontario					•			•			
Toledo / Mirage					•			•			
FDP Deadbolt			•		•				•		
FD7 Deadbolt	•	•	•		•				•	•	
FD8 Deadbolt			•		•				•	•	

### **BATHROOM ACCESSORIES FINISH CHART**

US CODE	26	3	26/3	15	15/3	12P	11P	19	
BHMA	625	605	625/ 605	619	619/ 605	716		622	
	Chrome	Polished Brass	Chrome/ Brass	Satin Nickel	Nickel/ Brass	Dark Bronze	Venetian Bronze	Matte Black	White
Solano / Vina	•			•					
Eureka / La Quinta	•	•	•	•	•				
Charleston	•			•			•	•	
Ventura	•	•	•	•	•	•	•	•	
Carmel	•	•	•	•		•			
Seal Beach	•	•		•		•			•
Estes	•			•		•			
Campbell	•	•							
Corona	•	•		•		•			
Edison	•								

### **LEED PROGRAMS & CREDITS**

LEED is an internationally recognized green building certification system, providing third-party verification that a building or community was designed and built using strategies aimed at improving performance across all the metric that matter most: energy savings, water efficiency, CO2 emissions reduction, improved indoor environmental quality, and stewardship of resources and sensitivity to their impacts.

The LEED rating system includes categories such as Sustainable Site, Water Efficiency and Materials and Resources. Pamex products fall under the category of Materials and Resources specifically for Credit 4: Recycled Content. You can get 1 point if the total recycled content for the material used is over 10% and 2 points if it's over 20%.

Credit	Requirement
Recycled Content MR 4.1	Use materials with recycled content such that the sum of the post-consumer recycled content plus one-half of the pre-consumer content constitutes at least 10% of the total values of the material in the project.
Recycled Content MR 4.2	Use materials with recycled content such that the sum of the post-consumer recycled content plus one-half of the pre-consumer content constitutes an additional 10% beyond MR Credit 4.1 (total of 20% based on cost) of the total values of the material in the project.

**Post-consumer material** is defined as waste material generated by households or by commercial, industrial and institution facilities in their role as end-user of the product, which can no longer be used for its intended purpose.

**Pre-consumer material** is defined as material diverted from the waste stream during the manufacturing process. Excluded is reutilization of materials such as rework, regrind or scrap generated in a process and capable of being reclaimed within the same process that generated it.

Based on the review of current LEED rating systems for applicability to architectural door hardware, Pamex Locks state the following:

#### Materials and Resources: Recycled Content

Product	Post-Consumer Recycled Content %	Pre-Consumer Recycled Content %	Total LEED %	
Door Closers				
GC4400 Series	47.0%	31.0%	62.5%	
GC5900 Series	47.0%	31.0%	62.5%	
GC8700 Series	46.0%	31.0%	61.5%	
GC800 Series	47.0%	30.0%	62.0%	
Exit Devices				
E7000 Series	39.0%	33.0%	55.5%	
E5000 Series	55.0%	31.0%	70.5%	
E8000 Series	54.0%	30.0%	69.0%	
E2000 Series	8.0%	32.0%	24.0%	
Commercial Locks				
FYA Series Cylindrical Lock	26.0%	15.0%	33.5%	
FYC Series Cylindrical Lock	24.0%	14.0%	31.0%	
FLB Series Tubular Lock	17.0%	22.0%	28.0%	
FI Series Interconnected Loci	x 15.0%	21.0%	25.5%	
FDP Deadbolt	12.0%	27.0%	25.5%	
FD7 Deadbolt	12.0%	27.0%	25.5%	
FD8 Deadbolt	16.0%	23.0%	27.5%	
Residential Locks				
Handleset	12.0%	27.0%	25.5%	
Leverset	13.0%	26.0%	26.0%	
Knobset	19.0%	22.0%	30.0%	
FD2 Series Deadbolt	16.0%	23.0%	27.5%	
FD3 Series Deadbolt	15.0%	26.0%	28.0%	

### **BUY AMERICA ACT (BAA) AMERICAN RECOVERY & REINVESTMENT ACT (ARRA)**

STYLE

---

FUNCTIONS

BAA was established give a preference for the United States government to purchase US manufactured products over competing products. However, there are two exceptions to BAA. The first exception deals with existing trade agreements with preferred WTO trading partners and NAFTA trading partners.

Many Pamex products are manufactured in Taiwan which are designated WTO country and by WTO agreements with the United States, products manufactured in Taiwan are exempt from BAA in federal contracts and federally funded jobs - either wholly funded or partially funded.

PRODUCT

Exit Devices

ARRA is part of the 2009 stimulus act which deals with iron, steel

and products manufactured from these items. As is the case with BAA, WTO designated countries are exempt from this Act.

The second exemption comes from BAA of March 3, 1933, which states that the federal government can purchase items which are not manufactured in the US if US goods and products are not available in sufficient quantity. This Act was amended by Executive Order #11501 in September 27, 1962. The change in the Act is known "Unreasonable Costs Provision". This provision stated that if a domestic product is 6% or more costly than any foreign product from any country that product is exempt from BAA.

FINISH

coo

E7000 Series All All Taiwan All E5000 Series All Taiwan \_\_\_\_ E8000 Series All All Taiwan \_\_\_ E2000 Series All All Taiwan **Commercial Locks** FYA Series Cylindrical Lock All All Taiwan All FYC Series Cylindrical Lock All Taiwan All All All All All Taiwan FLB Series Tubular Lock FI Series Interconnected Lock All Taiwan All All FDP/FD7/FD8 Series Deadbolt All All All Taiwan **Residential Locks** All All Handleset All Taiwan All All All Taiwan Leverset All All All Taiwan Knobset FD2/FD3 Series Deadbolt All All All Taiwan **Door Hardware** Wall Stop (DD05-53/57) All All Taiwan Dome Stop (DD02-61/63) All All Taiwan H.D. Roller Catch (DD05-51/52) All Taiwan All \_\_\_ Finger Pull (DD06-20) All All Taiwan \_\_\_ Pull/Push Plate (DD09-10/20) All USA All ---Kick Plate (DD09-30/31) All All USA/Taiwan ---**Bath Accessories** Solano Collection All All All Taiwan Vina Collection All All All Taiwan Taiwan **Eureka** Collection All All All La Quinta Collection All Taiwan All All **Charleston Collection** All All All Taiwan Ventura Collection All Taiwan All All Carmel Collection All All All Taiwan Seal Beach Collection All All All Taiwan Estes Collection All All All Taiwan Compbell Collection All All All Taiwan Corona Collection All All All Taiwan **Edison Collection** All All All Taiwan Hospitality Accessories \* All All All Taiwan Crescent Shower Rod All All All Taiwan **Recessed Fixtures** All All All Taiwan \* Recessed Vanity Tissue Box is not eligible for BAA.

### FLORIDA BUILDING CODE APPROVED HARDWARE

### Florida Building Code: FL14722

ASTM E1886/E1996/E330

Pamex is pleased to announce the following hardware are tested and approved to meet the Florida Building Code:

FL#	Model	Description
14722.1	FI Interconnected Series	Interconnected Tublular Lock and Deadbolt for use on a Steel Door
		Panel - "Impact Rated" for Inswing or Outswing usage
14722.2	FD8 Deadbolt / F Series Knob or Lever	Grade 2 Removable Cylinder Deadbolt with Knob or Lever Lock for use
		on a Steel Door Panel - "Impact Rated" for Inswing or Outswing usage
14722.3	FD7 Deadbolt / F Series Knob or Lever	Grade 2 Deadbolt with Knob or Lever Lock for use on a Steel Door
		Panel - "Impact Rated" for Inswing or Outswing usage
14722.4	FD2 Deadbolt / F Series Knob or Lever	Grade 3 Deadbolt with Knob or Lever Lock for use on a Steel Door
		Panel - "Impact Rated" for Inswing or Outswing usage

#### Limitations:

- 1. This product has been evaluated and is in compliance with the 2010 Florida Building Code (FBC) structural requirements excluding the "High Velocity Hurricane Zone" (HVHZ).
- Product anchors shall be as listed and spaced as shown on details. Anchor embedment to base material shall be beyond wall dressing or stucco. Anchors shown are for the door components only. Refer to the current Florida Statewide product approval for the anchoring of the door system to the substrate.
- 3. When used in areas requiring wind borne debris protection, this product complies with Section 1609.1.2 of the FBC and does not require an impact resistant covering. This product meets missile lever "D" and includes Wind Zone 4 as defined in ASTM E 1996 and Section 1609.1.2.4 of the FBC.
- 4. This product has been tested in the door panels as specified in this approval. Substitution into a similar product may be approved for use by the current Florida Statewide product approval with installation instructions. The door panel size and design pressure (DP) local authority having jurisdiction. In all cases, the steel door used must possess a comparable rating shall not exceed the sizes and DP ratings shown in this approval or the steel side hinged swing door approval being used.

To view the complete information, please log onto www.floridabuilding.org.



4680 Vinita Court, Chino, CA 91710 • Tel: (800) 621-6869 • Fax: (800) 838-8307 • http://www.pamexinc.com • email: sales@pamexinc.com

# **CREDIT APPLICATION**

Company Name:				
Billing Address:				
City:		State:	Zip:	·
Shipping Address:				
City:		State:	Zip:	
Phone:		Fax:		·
Federal ID:		Resale Num	ber:	
Type of Organization:	Individual 🗌 Partne	ership 🔲 Cor	poration D Others:	
Contact Information:				
Position			Phone #	E-mail Address
Owner				
Buyer				
Accounts Payable				
Bank Name:		•	 	
Contact:				
Address:			Phone #	
Trade References:				
Company	Addres	S	Fax #	E-mail Address
Credit Limit Reques	ted:			
Type of Business: 🗌 Dist	ributor 🔲 Wholesaler	Door Shop	□ Locksmith □ O	thers:
Years in Business:	# of Employe	e:	Annual Sales Vol	ume: \$
Submitted by:	redit with PAMEX INC. I de	Title:	nformation to be true and	Date: I accurate. Also, by signature I



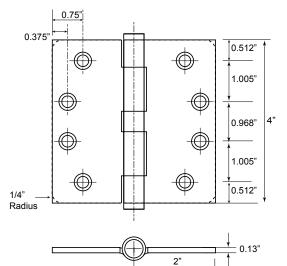

## PLAIN BEARING

- Full Mortise
- 5 Knuckles, Plain Bearing
- Steel Material with Steel Pin
- Timely Template
- Pack with Phillips Flat-head Screws (Machine and Wood)
- ANSI A156.1

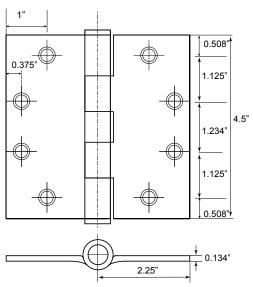
Model #	Size	Radius	Gauge	Туре
H44-10R	4" x 4"	1/4"	0.130"	Removable
H44-10N	4" x 4"	1/4"	0.130"	NRP
H44-00R	4" x 4"	Square	0.130"	Removable
H45-00R	4.5" x 4.5"	Square	0.134"	Removable
H45-00N	4.5" x 4.5"	Square	0.134"	NRP











### FINISH AVAILABILITY

Pamex Code	OB	SN	SC	SS	Р
US Code	10B	15	26D	32D	Р
BHMA code	640	646	652	630	600
Description	Oil Rubbed Bronze	Satin Nickel	Satin Chrome	Satin Stainless Steel	Prime Coat



05/15

## **2 BALL BEARING**

- Full Mortise
- 5 Knuckles, 2 Ball Bearing
- Steel Material with Steel Pin
- Timely Template
- Pack with Phillips Flat-head Screws (Machine and Wood)
- ANSI A156.1

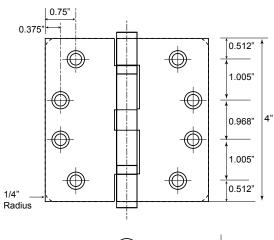
Model #	Size	Radius	Gauge	Туре
H44-12R	4" x 4"	1/4"	0.130"	Removable
H44-12N	4" x 4"	1/4"	0.130"	NRP
H44-02R	4" x 4"	Square	0.130"	Removable
H45-02R	4.5" x 4.5"	Square	0.134"	Removable
H45-02N	4.5" x 4.5"	Square	0.134"	NRP

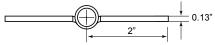






1"





# 0.375" 0.375" 0.375" 0.375" 0.125" 0.508" 0.134" 0.134"

## FINISH AVAILABILITY

Pamex Code	OB	SN	SC	SS	Р
US Code	10B	15	26D	32D	Р
BHMA code	640	646	652	630	600
Description	Oil Rubbed Bronze	Satin Nickel	Satin Chrome	Satin Stainless Steel	Prime Coat





0.508"

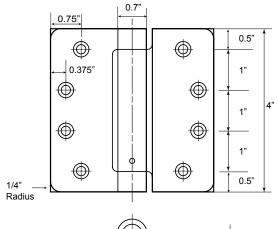
## **SPRING HINGE**

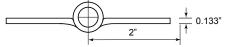
- UL Listed
- ANSI A156.17, Grade 1
- UL10C for Positive Pressure Fire Test
- Steel Material with Steel Pin
- Timely Template
- Pack with Phillips Flat-head Screws (Machine and Wood)

Model #	Size	Radius	Gauge
H44S-10	4" x 4"	1/4"	0.133"
H44S-00	4" x 4"	Square	0.133"
H45S-00	4.5" x 4.5"	Square	0.134"

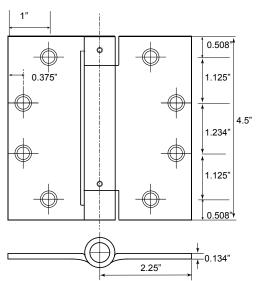


4" x 4"





4.5" x 4.5"



## FINISH AVAILABILITY

Pamex Code	OB	SN	SC	SS	Р
US Code	10B	15	26D	32D	Р
BHMA code	640	646	652	630	600
Description	Oil Rubbed Bronze	Satin Nickel	Satin Chrome	Satin Stainless Steel	Prime Coat





# **GC4400 Series Door Closers**

Heavy Duty Full Feature Door Closers



- Full features iron cast closers
- Multi-size power adjustable
- Full plastic cover included
- ANSI Grade 1
- Optional delay action
- Horizontal mounting holes dimension: 11"
- 25 years mechanical warranty
- Application: Flexible heavy duty door closer designed for institutional and other rugged high traffic applications





# **GC4400 Series Door Closers**

### FEATURES & OPTIONS

- UL Listed (UL 10C)
- Universal application and non-handed installation (regular and parallel bracket included)
- Multi-size strength, power adjustable for size 1 thru 6. (factory preset size 3)
- Heavy duty cast iron body w/rust inhibiting treatment
- Hardened steel rack and pinion mechanism
- Needle bearings for higher efficiency smooth opening
- Fixings for both metal and timber doors
- Adjustable closing and latching speed
- Optional delay action
- Door weight range from 44 ~ 265 lbs
- Stable hydraulic fluid capable of withstanding temperature ranges of 105°F to -25°F

### **CODE COMPLIANCE**

- ANSI A156.4, Grade 1
- UL10C and UBC 7.2 for positive pressure
- Meet ADA Barrier-Free accessibility

### WARRANTY

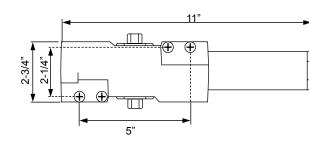
- 25 years mechanical warranty
- 5 years finish warranty

### PACKAGE INCLUDEDS

- Parallel bracket
- Wood screws and machine screws
- Full plastic cover
- Sex bolts and Thru bolts

## FINISH AVAILABILITY

- AL Aluminum
- DB Dark Bronze



## ACCESSORIES





GCNSA440 Cush-N-Stop Arm



GHCHA440 Handle Control Hold Open Arm



GFDB440 Flat Drop Bracket



FPBF590 Parallel Bracket for Hold Open Arm

**GPB440** 

Parallel Bracket



Sex Nuts



GTB590 Thru Bolts

### **CROSS REFERENCES**

PAMEX	LCN	Norton	Falcon	Dorma	Yale	Sargent	Hager	PHG
GC4400	4040	9500	SC70	8900	4400	281	5100	9000
	Corbin Russwin	Arrow	S. Parker	Design HD	Global	Copper Creek	Taymor	Cal-Royal
	DC6200	DC500	441	416	TC4300	CL8844	4000	CR441

GFC440

Full Plastic Cover

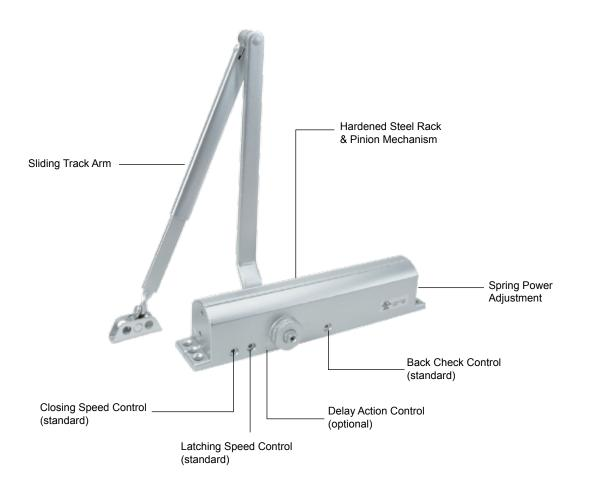


# **GC5900 Series Door Closers**

Multi-Size Full Feature Door Closers



- Full features closers
- Multi-size power adjustable
- Full plastic cover included
- ANSI Grade 1
- Optional delay action
- Horizontal mounting holes dimension: 11-1/8"
- 25 years mechanical warranty
- Application: Maximum versatility door closer designed to be used for variety of both commercial and institutional applications





# **GC5900 Series Door Closers**

### FEATURES & OPTIONS

- UL Listed (UL 10C)
- Universal application and non-handed installation
   (regular and parallel bracket included)
- Multi-size strength, power adjustable for size 1 thru 6. (factory preset size 3)
- Hardened steel rack and pinion mechanism
- Needle bearings for higher efficiency smooth opening
- Fixings for both metal and timber doors
- Adjustable closing and latching speed
- Optional delay action
- Door weight range from 44 ~ 265 lbs
- Stable hydraulic fluid capable of withstanding temperature ranges of 105°F to -25°F

### **CODE COMPLIANCE**

- ANSI A156.4, Grade 1
- UL10C and UBC 7.2 for positive pressure
- Meet ADA Barrier-Free accessibility

### WARRANTY

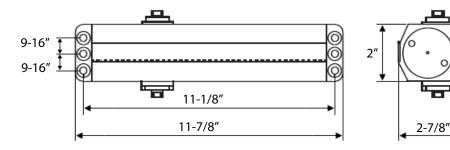
- 25 years mechanical warranty
- 5 years finish warranty

### PACKAGE INCLUDEDS

- Parallel bracket
- Wood screws and machine screws
- Full plastic cover
- Sex bolts and Thru bolts

### FINISH AVAILABILITY

- AL Aluminum
- DB Dark Bronze
- GB Gold Brass



## **ACCESSORIES**





GHFA590 Hold Open Arm



GFDB590 Flat Drop Bracket





Parallel Bracket



Parallel Bracket for Hold Open Arm





**CROSS REFERENCES** 

PAMEX	LCN	Norton	Falcon	Dorma	Yale	Sargent	Hager	PHG
GC5900	1460	8000	SC80	8600	3501	1431	5200	8000
	Corbin Russwin	Arrow	S. Parker	Design HD	Global	Copper Creek	Taymor	Cal-Royal
	DC3000	500N	900	316	TC400/500	CL8600	1900	CR900



# **GC8700 Series Door Closers**

# Barrier-Free Power Adjustable Door Closers

ADA



- ANSI Grade 1
- Universal installation
- Optional barrier free function
- Horizontal mounting holes dimension: 9-1/16"
- 25 years mechanical warranty

Spring Power Adjustment

Back Check Control (standard)

Top Jamb

 Application: Surface door closer for interior and exterior doors with flexibility to meet most common commercial footprint



Latching Speed Control

**Closing Speed Control** 

**Regular Arm** 

Parallel Arm

(standard)

(standard)

# **GC8700 Series Door Closers**

### FEATURES & OPTIONS

- UL Listed (UL 10C)
- Universal application and non-handed installation
   (regular and parallel bracket included)
- Multi-size strength, power adjustable
  - GC8700, size 3-6. (factory preset size 3)
  - GC8700BF, Size 1-4. (factory preset size 2)
- Hardened steel rack and pinion mechanism
- Adjustable back check standard
- Fixings for both metal and timber doors
- Adjustable closing and latching speed
- Optional barrier free
- Door weight range from
  - 88 ~ 265 lbs for GC8700
  - 44 ~ 187 lbs for GC8700BF
- Stable hydraulic fluid capable of withstanding temperature ranges of 105°F to -25°F

### **CODE COMPLIANCE**

- ANSI A156.4, Grade 1
- UL10C and UBC 7.2 for positive pressure
- Meet ADA Barrier-Free accessibility

### WARRANTY

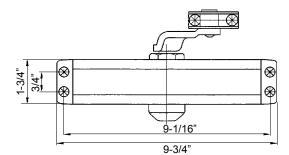
- 25 years mechanical warranty
- 5 years finish warranty

### PACKAGE INCLUDEDS

- Parallel bracket
- Wood screws and machine screws
- Full plastic cover
- Sex bolts and Thru bolts

### **FINISH AVAILABILITY**

- AL Aluminum
- DB Dark Bronze
- GB Gold Brass



## ACCESSORIES





Hold Open Arm

### **CROSS REFERENCES**

		1	10

GFDB870 Flat Drop Bracket



Full Plastic Cover





GPBF590 Parallel Bracket for Hold Open Arm





G1B590 Thru Bolts

PAMEX	LCN	Norton	Falcon	Dorma	Yale	Sargent	Hager	PHG
GC8700	1260	1600	SC60	7400	51		5300	6000
	Corbin Russwin	Arrow	S. Parker	Design HD	Global	Copper Creek	Taymor	Cal-Royal
	DC4600	900N	950	116	TC200	CL8400		CR300

# **Door Closers**

05/15

# **GC800 Series Door Closers**

# Standard Size Door Closers

- Dual Valve adjustable closing and latching speed
- Standard size closer
- ANSI Grade 2
- Universal installation
- 10 years mechanical warranty
- Application: Most economical door closer designed for light-duty interior application

Latching Speed Control – (standard) Closing Speed Control –

(standard)







# **GC800 Series Door Closers**

### FEATURES & OPTIONS

- UL Listed (UL 10C)
- Universal application and non-handed installation
- Constructed with precise aluminum die-cast body with steel arm
- A heat-treated steel rack & pinion immersed in high-grade oil operate a nest of coils to give a smooth precise action & minimum wear
- Stable hydraulic fluid for any climatic operation & constant lubrication
- Adjustable closing and latching speed
- Stable hydraulic fluid capable of withstanding temperature ranges of 105°F to -25°F

GC802

2

45-100

7-3/8"

1-3/4"

6-5/8"

3/4"

2-5/8"

### **CODE COMPLIANCE**

- ANSI A156.4, Grade 2
- UL10C and UBC 7.2 for positive pressure

### WARRANTY

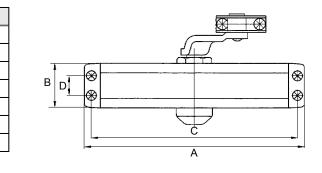
- 10 years mechanical warranty
- 5 years finish warranty

### PACKAGE INCLUDEDS

- Parallel bracket
- Wood screws and machine screws

### **FINISH AVAILABILITY**

- AL Aluminum
- DB Dark Bronze
- GB Gold Brass



ACCESSORIES	

Description

Fits to door size

Door Weight Range (lbs)

Length of door closer body

Height of door closer body

Horizontal mounting holes

Vertical mounting holes

Projection from door

А

В

С

D

Е



GHFA800 Hold Open Arm



GC803

3

88-143

8-13/16"

1-3/4"

8-1/8"

3/4"

2-7/8"

GC804

4

132-187

9-7/8"

1-7/8"

9-1/16"

3/4"

3"

GFDB800 Flat Drop Bracket







### **CROSS REFERENCES**

PAMEX	LCN	Norton	Falcon	Dorma	Yale	Sargent	Hager	PHG
GC800	1050	1700	SC90	600	50		5400	2000~4000
	Corbin Russwin	Arrow	S. Parker	Design HD	Global	Copper Creek	Taymor	Cal-Royal
			500	73	TC2200	CL8200	500	CR400



# Rim Type, Vertical Rod and Less-Bottom-Rod Exit Devices

- ANSI A156.3 Grade 1
- UL listed for panic and UL 10C, UBC 7-2-1997 codes
- Heavy duty exit devices
- Surface monunt
- Rim type, Vertical Rod and Less-Bottom-Rod w/Auxiliary fire bolt
- 3-hour fire rated devices available
- 10 years mechanical warranty
   5 years finish warranty
- Alarm kit available, ANSI A156.29







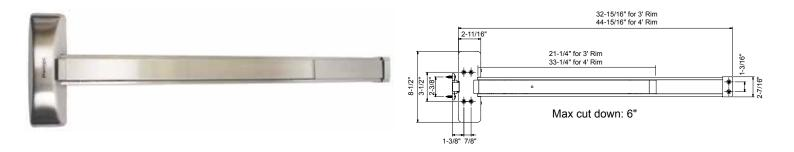
### **CROSS REFERENCES**

PAMEX	Von Duprin	Falcon	Dorma	PDQ	Yale	Sargent	Hager
E7000	98/99	24/25	9000	4200	2100	80	4500
	PHG	Corbin Russwin	Arrow	Design HD	Copper Creek	Stanley	Cal-Royal
	8800/8900	ED5000	3700/3800	1000	9500	2000	7700



# E7000 & EF7000 Rim Type Exit Devices





## FEATURES & OPTIONS

**Door Width** For all doors up to 36" or 48" wide

Stile 4-1/4" minimum

**Dogging** 1/4" turn, hex key dogging (E7000 only, non-fire rated)

Strike For 5/8" stop, plus shim for 1/2 stop

Latch Bolts 3/4" throw, stainless steel

Dead Latch Bolts 5/8" stainless steel

**Mounting** Furnished standard with sheet metal & machine screws

Door Thickness 1-3/4" standard

Backset 2-3/4" standard

Handing Non-handed

**Projection** 2-1/2" maximum projection, 1-7/8" when depressed

**Operation** Exit by slight pressure on any point on the push bar at all time

### Trims

Compatible with E7000, E5000 & E8000 series trims

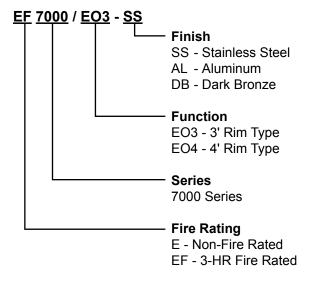
## CODE COMPLIANCE

- ANSI A156.3, Grade 1
- UL listed for Panic and UL10C, UBC 7-2-1997 Codes
- UL 3-Hour Fire Rated (EF7000 only)

### FINISH AVAILABILITY

- Stainless Steel
- Aluminum (Painted)
- Dark Bronze (Painted)

## HOW TO ORDER





# **Exit Devices**

# E7000V & EF7000V Vertical Rod Exit Devices





1-7/16"

1-15/16'

# **FEATURES & OPTIONS**

**Door Height** For all doors up to 7'0" or 8'0" high

**Door Width** For all doors up to 36" or 48" wide

Stile 4-1/4" minimum

Dogging 1/4" turn, hex key dogging (E7000 only, non-fire rated)

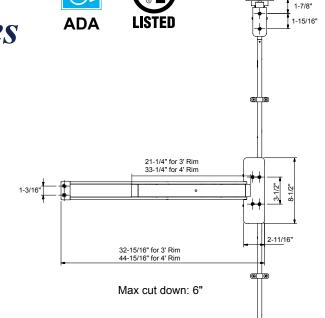
Strike Top Strike: for 1/2" stop, plus shim

**Top Latch** Latchbolt: 3/4" throw, stainless steel Deadbolt: 1/2" throw, steel bolt

**Bottom Latch** Latchbolt: 1/4" bolt, stainless steel

Mounting Furnished standard with sheet metal & machine screws

**Door Thickness** 1-3/4" standard



## CODE COMPLIANCE

- ANSI A156.3, Grade 1
- UL listed for Panic and UL10C, UBC 7-2-1997 Codes
- UL 3-Hour Fire Rated (EF7000V only)

Backset 2-3/4" standard

Projection 2-1/2" maximum projection, 1-7/8" when depressed

Operation Exit by slight pressure on any point on the push bar at all time

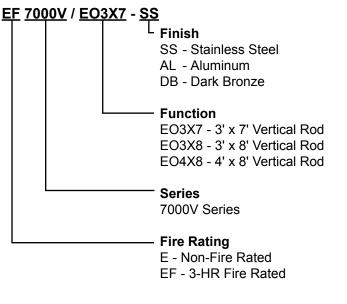
Trims Compatible with E7000, E5000 & E8000 series trims

## FINISH AVAILABILITY

- Stainless Steel
- Aluminum (Painted)
- Dark Bronze (Painted)

# **Exit Devices**

# **HOW TO ORDER**





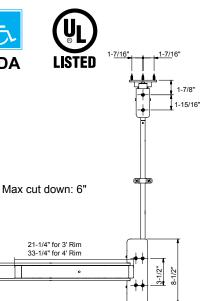
### Handing Non-handed

# EF7000V/LBR

Less-Bottom-Rod Exit Devices

# ADA

32-15/16" for 3' Rim 44-15/16" for 4' Rim



<u>2-11/</u>16'

0

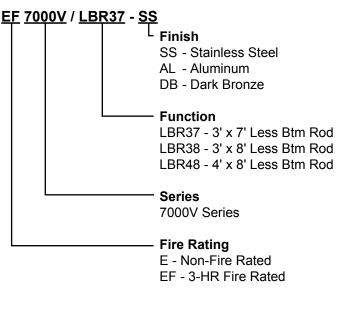
## CODE COMPLIANCE

ANSI A156.3, Grade 1

1-3/16

- UL listed for Panic and UL10C. UBC 7-2-1997 Codes
- UL 3-Hour Fire Rated (EF7000V only)

### **HOW TO ORDER**





## **FEATURES & OPTIONS**

**Door Height** For all doors up to 7'0" or 8'0" high

### Door Width For all doors up to 36" or 48" wide

Stile 4-1/4" minimum

### Material

Push bar is made of extruded anodize aluminum and spring is made of stainless steel

### Dogging

1/4" turn, hex key dogging (E7000 only, non-fire rated)

Strike (Top Only) Top Strike: for 1/2" stop, plus shim

### Top Latch

Latchbolt: 3/4" throw, stainless steel Deadbolt: 1/2" throw, steel bolt

### **Auxiliary Fire Latch**

Auxiliary spring loaded latchbolt. When exposed to fire, latchbolt releases keeping the door closed and regulated

### Mounting

Furnished standard with sheet metal & machine screws

**Door Thickness** 1-3/4" standard

### Backset 2-3/4" standard

Handing Non-handed

11

11

Ο

### Projection

2-1/2" maximum projection, 1-7/8" when depressed

### Operation

Exit by slight pressure on any point on the push bar at all time

### Trims

Compatible with E7000, E5000 & E8000 series trims

### FINISH AVAILABILITY

- Stainless Steel
- Aluminum (Painted)
- Dark Bronze (Painted) •

# **Exit Devices**

# Rim Type, Vertical Rod and Less-Bottom-Rod Exit Devices

- ANSI A156.3, Grade 1
- UL listed for panic and UL 10C, UBC 7-2-1997 codes
- Heavy duty exit devices
- Surface monunt
- Rim type, Vertical Rod and Less-Bottom-Rod w/Auxiliary fire bolt
- 1-1/2 hour fire rated devices
- 10 years mechanical warranty
   5 years finish warranty





### **CROSS REFERENCES**

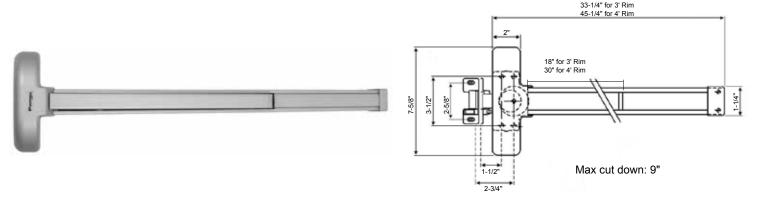
PAMEX	Von Duprin	Falcon	Dorma	PDQ	Yale	Sargent	Hager
E5000	22	19	8000	6200	2100	30	4700
	S. Parker	Corbin Russwin	Arrow	Design HD	Copper Creek	Stanley	Cal-Royal
	525	ED8000	S1150/1250	2000		5000	2200



# **Exit Devices**

# E5000 & EF5000 Rim Type Exit Devices





## FEATURES & OPTIONS

**Door Width** For all doors up to 36"

Stile 4-1/4" minimum

**Dogging** 1/4" turn, hex key dogging (E5000 only, non-fire rated)

**Strike** For 5/8" stop, plus shim for 1/2" stop

Latch Bolts 3/4" throw, stainless steel

Dead Latch Bolts 5/8" stainless steel

**Mounting** Furnished standard with sheet metal & machine screws

**Door Thickness** 1-3/4" standard

Backset 2-3/4" standard

Handing Non-handed

**Projection** 2-1/2" maximum projection, 1-7/8" when depressed

**Operation** Exit by slight pressure on any point on the push bar at all time

### Trims

Compatible with E7000, E5000 & E8000 series trims

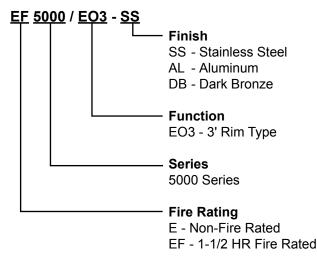
# **Exit Devices**

## **CODE COMPLIANCE**

- ANSI A156.3, Grade 1
- UL listed for Panic and UL10C, UBC 7-2-1997 Codes
- UL 1-1/2 Hour Fire Rated (EF5000 only)

## FINISH AVAILABILITY

- Stainless Steel
- Aluminum (Painted)
- Dark Bronze (Painted)





# E5000V & EF5000V Vertical Rod Exit Devices





1-13/32

1-13/16"

## **FEATURES & OPTIONS**

**Door Height** For all doors up to 7'0" high

**Door Width** For all doors up to 36" wide

Stile 4-1/4" minimum

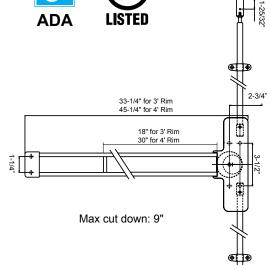
Dogging 1/4" turn, hex key dogging (E5000V only, non-fire rated)

Strike (Top & Bottom) Top Strike: for 1/2" stop, plus shim

**Top Latch** Latchbolt: 3/4" throw, stainless steel Deadbolt: 1/2" throw, steel bolt

Bottom Latch Latchbolt: 3/4" throw, stainless steel

Mounting Furnished standard with sheet metal & machine screws



## CODE COMPLIANCE

- ANSI A156.3, Grade 1
- UL listed for Panic and UL10C, UBC 7-2-1997 Codes
- UL 1-1/2 Hour Fire Rated (EF5000V only)

**Door Thickness** 1-3/4" standard

### Backset 2-3/4" standard

Handing Non-handed

Projection 2-1/2" maximum projection, 1-7/8" when depressed

### Operation

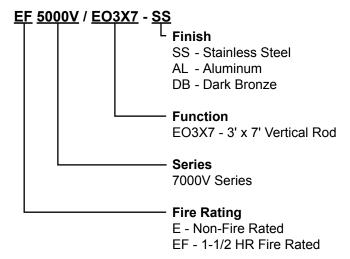
Exit by slight pressure on any point on the push bar at all time

Trims Compatible with E7000, E5000 & E8000 series trims

## FINISH AVAILABILITY

- Stainless Steel
- Aluminum (Painted)
- Dark Bronze (Painted)

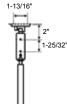
# **Exit Devices**





# EF5000V/LBR Less-Bottom-Rod Exit Devices





## FEATURES & OPTIONS

**Door Height** For all doors up to 7'0" high

Door Width For all doors up to 36" wide

Stile 4-1/4" minimum

Herrick minimum
Dogging 1/4" turn, hex key dogging (E5000 only, non-fire rated)
Strike (Top Only) Top Strike: for 1/2" stop, plus shim
Top Latch Latchbolt: 3/4" throw, stainless steel Deadbolt: 1/2" throw, steel bolt
Auxiliary Fire Latch Auxiliary spring loaded latchbolt. When exposed to fire, latchbolt releases keeping the door closed and regulated
Mounting Furnished standard with sheet metal & machine screws

11

11

 $\bigcirc$ 

+1

**Door Thickness** 1-3/4" standard

Backset 2-3/4" standard

Handing Non-handed

### Projection

2-1/2" maximum projection, 1-7/8" when depressed

### Operation

Exit by slight pressure on any point on the push bar at all time

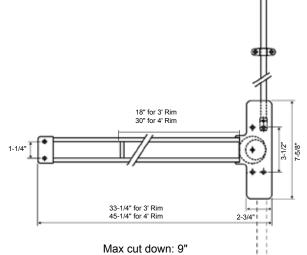
Trims

Compatible with E7000, E5000 & E8000 series trims

### FINISH AVAILABILITY

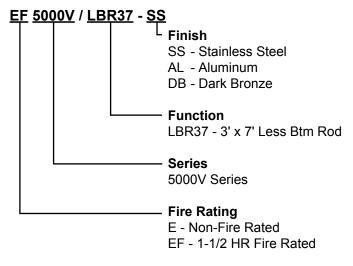
- Stainless Steel
- Aluminum (Painted)
- Dark Bronze (Painted)

# **Exit Devices**



## CODE COMPLIANCE

- ANSI A156.3, Grade 1
- UL listed for Panic and UL10C, UBC 7-2-1997 Codes
- UL 1-1/2 Hour Fire Rated (EF5000V only)





# *Rim Type, Vertical Rod and Vertical Rod Exit Devices*

- ANSI A156.3, Grade 2
- UL listed for panic and UL 10C, UBC 7-2-1997 codes
- Standard duty exit devices
- Surface monunt
- Rim type and Vertical Rod
- 1-1/2 hour fire rated devices
- 10 years mechanical warranty
   5 years finish warranty





### **CROSS REFERENCES**

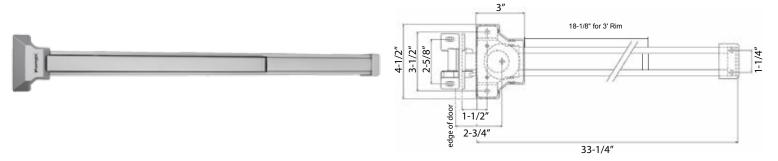
PAMEX	Von Duprin	Falcon	Dorma	PDQ	Yale	Sargent	Hager
E8000						20	
	S. Parker	Corbin Russwin	Arrow	Design HD	Copper Creek	Stanley	Cal-Royal
	520		S1150/1250			5000	



# **Exit Devices**

# E8000 & EF8000 Rim Type Exit Devices





Max cut down: 9"

## FEATURES & OPTIONS

Door Width For all doors up to 36"

Stile 4-1/4" minimum

**Dogging** 1/4" turn, hex key dogging (E8000 only, non-fire rated)

Strike For 5/8" stop, plus shim for 1/2" stop

Latch Bolts 3/4" throw, stainless steel

Dead Latch Bolts 5/8" stainless steel

Mounting Furnished standard with sheet metal & machine screws

Door Thickness 1-3/4" standard

Backset 2-3/4" standard

Handing Non-handed

**Projection** 2-1/2" maximum projection, 1-7/8" when depressed

### Operation

Exit by slight pressure on any point on the push bar at all time

### Trims

Compatible with E7000, E5000 & E8000 series trims

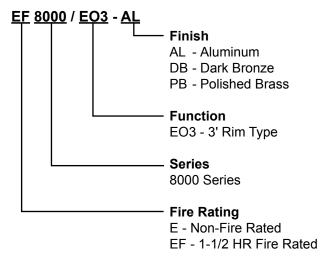
# **Exit Devices**

## **CODE COMPLIANCE**

- ANSI A156.3, Grade 2
- UL listed for Panic and UL10C, UBC 7-2-1997 Codes
- UL 1-1/2 Hour Fire Rated (EF8000 only)

### FINISH AVAILABILITY

- Aluminum (Painted)
- Dark Bronze (Painted)
- Polished Brass (Plated)





# E8000V & EF8000V Vertical Rod Exit Devices





2'

1-13/32"

## **FEATURES & OPTIONS**

**Door Height** 

For all doors up to 7'0" high

**Door Width** For all doors up to 36" wide

Stile 4-1/4" minimum

Material

Push bar is made of extruded anodize aluminum and spring is made of stainless steel

1-1/4

C-11

Dogging 1/4" turn, hex key dogging (E8000V only, non-fire rated)

Strike (Top & Bottom) Top Strike: for 1/2" stop, plus shim

Top Latch Latchbolt: 3/4" throw, stainless steel Deadbolt: 1/2" throw, steel bolt

Bottom Latch Latchbolt: 3/4" throw, stainless steel

Mounting Furnished standard with sheet metal & machine screws

**Door Thickness** 1-3/4" standard

Backset 2-3/4" standard

#### Handing Non-handed

Projection 2-1/2" maximum projection, 1-7/8" when depressed

### Operation

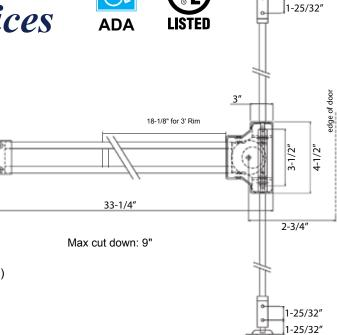
Exit by slight pressure on any point on the push bar at all time

Trims Compatible with E7000, E5000 & E8000 series trims

## FINISH AVAILABILITY

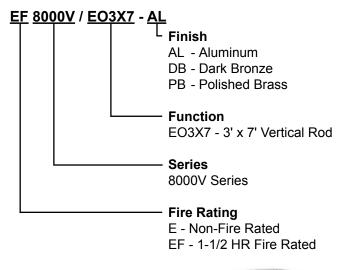
- Aluminum (Painted)
- Dark Bronze (Painted) •
- Polished Brass (Plated)

# **Exit Devices**

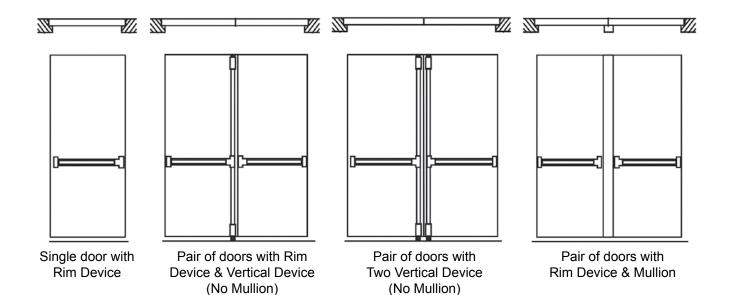


## CODE COMPLIANCE

- ANSI A156.3, Grade 2
- UL listed for Panic and UL10C, UBC 7-2-1997 Codes
- UL 1-1/2 Hour Fire Rated (EF8000V only)



## **Exit Devices**








## **E2000 Series Exit Devices**

## Cross Bar Exit Devices

- ANSI A156.3, Grade 2
- UL listed for panic and UL 10C, UBC 7-2-1997 codes
- Cross bar exit devices
- Surface monunt
- 10 years mechanical warranty
  5 years finish warranty



## **CROSS REFERENCES**

PAMEX	Von Duprin	Falcon	Dorma	PDQ	Yale	Sargent	Hager
E2000	88			1500	1500	90	
	S. Parker	Corbin Russwin	Arrow	Design HD	Copper Creek	Stanley	Cal-Royal
		ED3000				Olympian	4400



Exit	Devi	ices

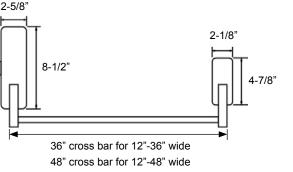


# **E2000 Series Exit Devices**

## E2000 Cross Bar Exit Devices







### **CODE COMPLIANCE**

- ANSI A156.3, Grade 2
- UL listed for Panic and UL10C, UBC 7-2-1997 Codes

## FINISH AVAILABILITY

- Aluminum (Painted)
- Dark Bronze (Painted)

## **FUNCTIONS**





Thumb Piece

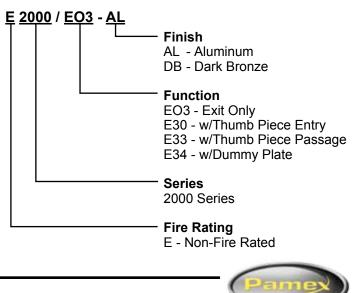
Entrv



Exit Only

Thumb Piece Passage

## HOW TO ORDER



05/15

### FEATURES & OPTIONS

### **Cross Bar Exit Device**

**Door Width** For all doors up to 36" or 48" wide

**Stile** 4-1/4" minimum

Cross Bar 1" O.D., brass, bronze and stainless steel

**Dogging** 1/4" turn, hex key dogging

Strike For 5/8" stop

Latch Bolts 3/4" throw, stainless steel

Dead Latch Bolts 5/8" stainless steel

Mounting Furnished standard with sheet metal & machine screws

Door Thickness 1-3/4" standard

Backset 2-3/4" standard

Handing Field Reversible, specify handing

Projection 2-1/2" maximum projection, 1-7/8" when depressed

**Operation** Exit by slight pressure on any point on the push bar at all time


Trims Compatible with E2000 series trims only

## **Trims & Accessories**

#### E8000 Trims

	Model #	Function	Door Thickness	Crossbore	Keyway	Finish
Knob	E8000/K	Entry				
KIIOD	E8000/KD	I/C Entry				
	E8000/L	Entry				Aluminum
	E8000/LS Storeroom		2-1/8"	6-pin SC	Dark Bronze	
Lever	E8000/LPA	Passage	1-3/8" to 1-3/4" std		5-pin SC 5-pin KW SFIC	Polished Brass
	E8000/LD	I/C Entry				
	E8000/LSD I/C Store	I/C Storeroom	]			
Pull & Rim	E8000/NLS	Single pull		1-5/16"		A 1
Cylinder	E8000/NL	Double pull		1-9/16"		Aluminum
	E8000/DT	Pull Plate				Dark Bronze
Plate	E8000/EOP	Cover Plate				Gold Brass

\* Compatible with E7000, E5000 & E8000 Series Exit Devices



#### E5000 Trims

	Model #	Function	Door Thickness	Crossbore	Keyway	Finish
	E5000/L	Entry				
	E5000/LS	Storeroom	]		6-pin SC	
Heavy-Duty	E5000/LPA	Passage	1 2/4" to 0" atd	Special Prep.	5-pin SC	Aluminum
Lever	E5000/D	Dummy	1-3/4" to 2" std	See Template	5-pin KW	Dark Bronze
	E5000/LD	I/C Entry	]		SFIC	
	E5000/LSD	I/C Storeroom				

\* Compatible with E7000, E5000 & E8000 Series Exit Devices







# **Trim & Accessories**

### E7000 Trims

	Model #	Function	Door Thickness	Crossbore	Keyway	Finish
	E7000/L	Entry	- 1-3/4" to 2-1/4" std			
	E7000/LS	Storeroom			6-pin SC	
Thumb Piece	E7000/PA	Passage		Special Prep.	5-pin SC	Aluminum
	E7000/D	Dummy		See Template	5-pin KW	Dark Bronze
	E7000/LD	I/C Entry			SFIC	
	E7000/LSD	I/C Storeroom				

\* Compatible with E7000, E5000 & E8000 Series Exit Devices









#### E2000 Trims

	Model #	Function	Door Thickness	Crossbore	Keyway	Finish
	E2000/L	Entry	_ 1-3/4" to 2" std	Creatial Dran	6-pin SC	
Thumb Piece	E2000/PA	Passage		Special Prep.	5-pin SC	Aluminum
	E2000/D	Dummy		See Template	5-pin KW	Dark Bronze

\* Compatible only with E2000 Series Exit Devices



#### Accessories

Alarm Kit	Sex Nuts	Extension Kit	Door Coordinator	Mounting Bracket
for E7000/EF7000 Series only				(Sold per pair)
Carry Bar	Gravity Coordinator	Overlapping Strike	Auxiliary Fire Bolt	Shim Kit
	2 340			

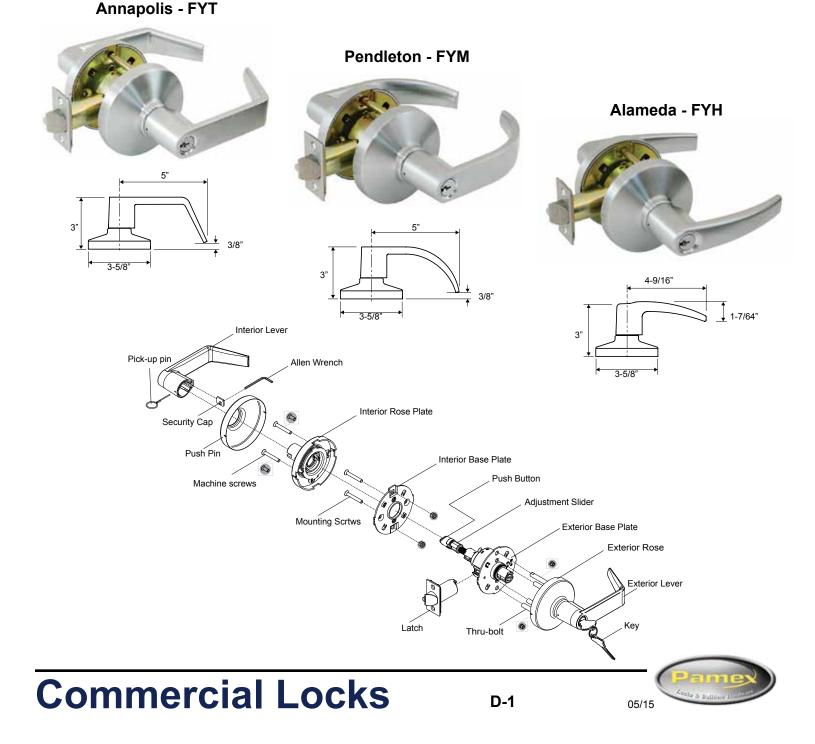
# **FYA Series Cylindrical Locks**

## Grade 1 Heavy Duty Cylindrical Leversets



ANSI Grade 1

- Heavy duty cylindrical leversets
- Push button grip
- Meet ADA requirements
- 3-hour fire rated
- I/C Core lockset available
- Clutch Mechanism



# **FYA Series Cylindrical Locks**

## FEATURES & OPTIONS

#### Latch Backset

Exterior: 2-3/4" UL deadlatch standard Interior: 2-3/4" UL plainlatch standard (other options available)

### Faceplate

1-1/8" x 2-1/4" square corner standard (other options available)

### Bolt

1/2" throw

#### **Door Thickness**

Fit 1-3/8" to 2-1/4"

### Cylinder

6-pin SC "C" keyway solid brass cylinder standard. Also available in: 5-pin SC keyway 5-pin KW keyway 6 or 7-pin SFIC

#### Strike Plate

4-7/8" x 1-1/4" ASA strike standard (other options available)

#### Handing

Reversible for left or right hand doors

#### **Clutch Mechanism**

Free turning handle in the locked position, without retracting latch to prevent breaking of handle

## HOW TO ORDER

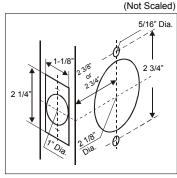
### FYT 0 0 C Keyway C - SC or KW D - I/C Core Function 0 - Entry (F109) 1 - Privacy (F76) 3 - Passage (F75) 4 - Dummy 5 - Storeroom (F86) 8 - Classroom (F84) Finish 0 - Oil Rubbed Bronze S - Satin Chrome P - Satin Nickel Series FYT - Annapolis FYM - Pendleton FYH - Alameda

## **Commercial Locks**

### **CODE COMPLIANCE**

- Meets ANSI/BHMA A156.2, Series 4000, Grade 1
- Meets ADA Requirements
- UL 3-Hour Fire Rated





Door Preparation

### **FUNCTIONS**

Code	Function	Description
0	Entry (F109)	Turn/Push button locking: PUSHING button locks outside level until unlock with key or inside lever is turned. PUSHING and TURNING inside button locks outside lever requiring use of key to open until button is manually unlocked. Inside lever always free.
1	Privacy (F76)	Outside levers locked by pushing inside pushbutton and unlocked by a coin or screwdriver outside. Closing door does release pushbutton. Inside always free.
3	Passage (F75)	Both levers always free.
4	Half Dummy	Single dummy trim for pull only.
5	Storeroom (F86)	Outside lever is free turning when in locked position and unlocked by key only. Inside always free.
8	Classroom (F84)	Outside lever is free turning when in locked position and locked or unlocked by key. Inside always free.

## **FINISH AVAILABILITY**

(Other finishes available upon request with lead-time)

Pamex Code	0	S	Р
US Code	10B	26D	15
BHMA code	613	626	619
Annapolis - FYT	•	•	
Pendleton - FYM	•		•
Alameda - FYH		•	•



# **FDP Grade 1 Deadbolts**

## Grade 1 Heavy Duty Deadbolts



- ANSI Grade 1
- Heavy duty deadbolt
- Meet ADA requirements
- 3-hour fire rated
- I/C Core lockset available



Single Cylinder Deadbolt with I/C Core



# **FDP Grade 1 Deadbolts**

### FEATURES & OPTIONS

Door Preparation Cross Bore: 2-1/8", Edge:1-1/8"

Latch Backset 2-3/4" UL deadlatch standard (other options available)

**Faceplate** 1-1/8" x 2-1/4" square corner standard (other options available)

Bolt

1" throw

#### **Door Thickness** Fit 1, 2/8" to 1, 2/4" stonds

Fit 1-3/8" to 1-3/4" standard (extension kit available for 1-3/4" to 2-1/4" door)

### Cylinder

6-pin SC "C" keyway solid brass cylinder standard. Also available in: 5-pin SC keyway 5-pin KW keyway 6 or 7-pin SFIC

### Strike Plate

2-3/4" x 1-1/8" square corner strike standard with reinforced plate and 3" wooden screws (other options available)

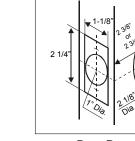
### Handing

Non-Handed

### **CODE COMPLIANCE**

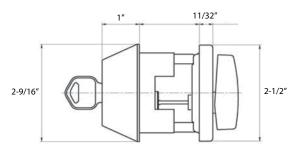
- Meets ANSI/BHMA A156.2, Series 4000, Grade 1
- Meets ADA Requirements
- UL 3-Hour Fire Rated

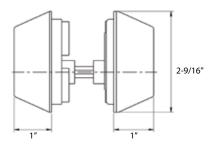




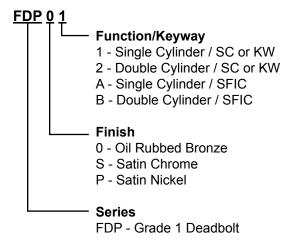
**Door Preparation** 

(Not Scaled)





## HOW TO ORDER



## **FUNCTIONS**

Code	Function	Description
1	Single Cylinder	Bolt is operated by key from outside and turn
	(E2151)	piece inside.
2	Double Cylinder	Bolt is operated by key on both sides.
	(E2141)	
Α	Single Cylinder	Bolt is operated by key from outside and turn
	(E2151)	piece inside. SFIC
В	Double Cylinder	Bolt is operated by key on both sides. SFIC
	(E2141)	

### **FINISH AVAILABILITY**

(Other finishes available upon request with lead-time)

Pamex Code	0	S	Р
US Code	10B	26D	15
BHMA code	613	626	619
Grade 1 Deadbolt	•	•	•





# **FYC Series Cylindrical Locks**

## Grade 2 Heavy Duty Cylindrical Leversets

**Princeton - FY3** 



ANSI Grade 2

- Heavy duty cylindrical leversets
- Push button grip
- Meet ADA requirements
- 3-hour fire rated
- I/C Core lockset available

**Davidson - FYN** 

• Clutch mechanism available

4 4-11/16" 4-11/16" 2-9/16" 2-9/16" ¥ <u>↓</u> 5/16" 5/16" 3-3/8 3-3/8 Cylindrical housing Push button or turnpiece provides visible locking status Inside support plate Machine screws Inside rose insert Demountable outside lever Machine screws for quick rekeying and cylinder replacement Inside rose. (no exposed screws) Solid Brass 6-pin cylinder Inside lever Outside rose insert Reversible outside support plate to adjust fit to door thickness Wooden Screws

## **Commercial Locks**

D-5



05/15

# **FYC Series Cylindrical Locks**

## FEATURES & OPTIONS

#### Latch Backset

Exterior: 2-3/4" UL deadlatch standard Interior: 2-3/4" UL plainlatch standard (other options available)

#### Faceplate

1-1/8" x 2-1/4" square corner standard (other options available)

#### Bolt

1/2" throw

#### Door Thickness Fit 1-3/8" to 1-13/16"

#### Cylinder

6-pin SC "C" keyway solid brass cylinder standard. Also available in: 5-pin SC keyway 5-pin KW keyway 6 or 7-pin SFIC

#### **Strike Plate**

4-7/8" x 1-1/4" ASA strike standard (other options available)

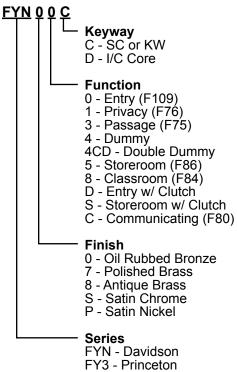
#### Handing

Reversible for left or right hand doors

#### **Clutch Mechanism**

Free turning handle in the locked position, without retracting latch to prevent breaking of handle

### HOW TO ORDER

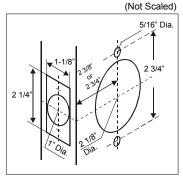


### CODE COMPLIANCE

- Meets ANSI/BHMA A156.2, Series 4000, Grade 2
- Meets ADA Requirements
- UL 3-Hour Fire Rated



**FUNCTIONS** 



Door Preparation

Code	Function	Description
0	Entry (F109)	Turn/Push button locking: PUSHING button
		locks outside level until unlock with key or
		inside lever is turned. PUSHING and
		TURNING inside button locks outside lever
		requiring use of key to open until button is
		manually unlocked. Inside lever always free.
1	Privacy (F76)	Outside levers locked by pushing inside
		pushbutton and unlocked by a coin or
		screwdriver outside. Closing door does
		release pushbutton. Inside always free.
3	Passage (F75)	Both levers always free.
4	Half Dummy	Single dummy trim for pull only.
4CD	Double Dummy	Double dummy trim for pull only.
5	Storeroom (F86)	Outside lever always fixed and unlocked by
		key only. Inside always free.
8	Classroom (F84)	Outside lever locked or unlocked by key.
		Inside always free.
D	Entry w/Clutch	Outside lever is free turning when in locked
	(F109)	position. Inside always free.
S	Storeroom w/	Outside lever is free turning when in locked
	Clutch(F86)	position. Inside always free.
С	Communicating	Key in either lever locks or unlocks each
	(F80)	lever simultaneously.

### **FINISH AVAILABILITY**

(Other finishes available upon request with lead-time)

Pamex Code	0	7	8	S	Р
US Code	10B	3	5	26D	15
BHMA code	613	605	609	626	619
Davidson - FYN	•				•
Princeton - FY3	•	•	•	•	

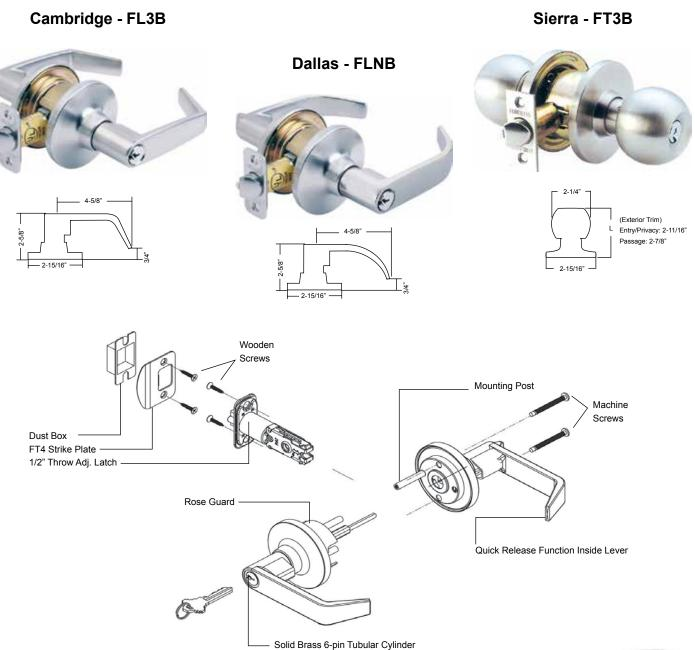




# **FLB Series Tubular Locks**

## Grade 2 Commercial **Tubular Locksets**

- ANSI Grade 2
- Heavy duty tubular locksets
- **Meet ADA requirements**
- 3-hour fire rated
- **Turn-piece or Push-button locking**
- I/C Core lockset available



D-7





# **FLB Series Tubular Locks**

## **FEATURES & OPTIONS**

#### Latch Backset

Exterior: Adjustable UL deadlatch standard Interior: Adjustable UL plainlatch standard (other options available)

### Faceplate

1" x 2-1/4" round corner standard (other options available)

### Bolt

1/2" throw

#### **Door Thickness**

Fit 1-3/8" to 1-13/16"

### Cylinder

6-pin SC "C" keyway solid brass cylinder standard. Also available in: 5-pin SC keyway 5-pin KW keyway 6 or 7-pin SFIC

#### **Strike Plate**

1-3/4" x 1-1/4" full lip round corner standard (other options available)

#### Handing

Reversible for left or right hand doors

### **HOW TO ORDER**

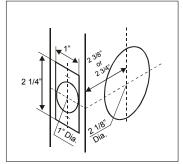
#### FL3 6 0 B H **Specialty Function** BH - Exit **BD** - Double Dummy Keyway / Locking B - SC or KW D - I/C Core C - Push Button Function 0 - Entry (F109) 1 - Privácy (F76) 3 - Passage (F75) 4 - Dummy 5 - Storeroom (F86) 8 - Classroom (F84) Finish 0 - Oil Rubbed Bronze 6 - Satin Stainless Steel 7 - Polished Brass 8 - Antique Brass S - Satin Chrome P - Satin Nickel Series FL3B - Cambridge FLNB - Dallas FT3B - Sierra

### CODE COMPLIANCE

- Meets ANSI/BHMA A156.2, Series 4000, Grade 2
- Meets ADA Requirements
- UL 3-Hour Fire Rated







(Not Scaled)

Door Preparation

## **FUNCTIONS**

Code	Function	Description
0	Entry (F109)	Outside lever/knob locked or unlocked by key
		outside or turn piece inside. Inside always
		free.
1	Privacy (F76)	Outside lever/knob locked or unlocked by
		turn piece inside or by a coin or screwdriver
		outside. Inside always free.
3	Passage (F75)	Both levers always free.
3BH	Exit	Blank plate outside. Inside lever always free.
4	Half Dummy	Single dummy trim for pull only.
4BD	Double Dummy	Double dummy trim for pull only.
5	Storeroom (F86)	Outside lever/knob always fixed and unlocked
		by key only. Inside always free.
8	Classroom (F84)	Outside lever/knob locked or unlocked by
		key outside. Inside always free.
0C	Entry (F109)	Outside lever/knob locked or unlocked by key
		outside or push button inside. Inside always
		free.
1C	Privacy (F76)	Outside lever/knob locked or unlocked by
		push button inside or by a coin and
		screwdriver outside. Inside always free.

### FINISH AVAILABILITY

(Other finishes available upon request with lead-time)

Pamex Code	0	6	7	8	S	Р
US Code	10B	32D	3	5	26D	15
BHMA code	613	630	605	609	626	619
Cambridge - FL3B			•	•	•	•
Dallas - FLNB	•					•
Sierra - FT3B		•	•	•		

## **Commercial Locks**

**D-8** 

# **FD7 Grade 2 Deadbolts**

## Grade 2 Heavy Duty Deadbolts

LISTED

Ē

ADA

- ANSI Grade 2
- Heavy duty deadbolt
- Meet ADA requirements
- 3-hour fire rated
- I/C Core lockset available



Single Cylinder Deadbolt



Single Cylinder Deadbolt with I/C Core



# **Commercial Locks**

D-9

# **FD7 Grade 2 Deadbolts**

## FEATURES & OPTIONS

Door Preparation Cross Bore: 2-1/8", Edge:1"

Latch Backset Adjustable UL deadlatch standard (other options available)

**Faceplate** 1" x 2-1/4" square corner standard (other options available)

Bolt

1" throw

#### **Door Thickness**

Fit 1-3/8" to 1-3/4" standard (extension kit available for 1-3/4" to 2-1/4" door)

#### Cylinder

6-pin SC "C" keyway solid brass cylinder standard. Also available in: 5-pin SC keyway 5-pin KW keyway 6 or 7-pin SFIC

Function/Keyway

0 - Oil Rubbed Bronze 6 - Satin Stainless Steel

FD7 - Grade 2 Deadbolt

7 - Polished Brass 8 - Antique Brass

S - Satin Chrome P - Satin Nickel

Finish

Series

1 - Single Cylinder / SC or KW 2 - Double Cylinder / SC or KW A - Single Cylinder / SFIC B - Double Cylinder / SFIC

#### Strike Plate

2-3/4" x 1-1/8" square corner strike standard with reinforced plate and 3" wooden screws (other options available)

#### Handing

FD7 0 1

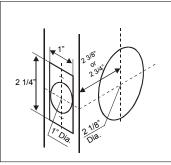
Non-Handed

**HOW TO ORDER** 

### CODE COMPLIANCE

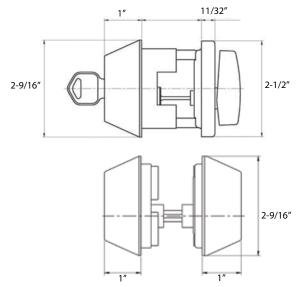
- Meets ANSI/BHMA A156.2, Series 4000, Grade 2
- Meets ADA Requirements
- UL 3-Hour Fire Rated





(Not Scaled)

**Door Preparation** 



### **FUNCTIONS**

Code	Function	Description
1	Single Cylinder	Bolt is operated by key from outside and turn
	(E2151)	piece inside.
2	Double Cylinder	Bolt is operated by key on both sides.
	(E2141)	
Α	Single Cylinder	Bolt is operated by key from outside and turn
	(E2151)	piece inside. SFIC
В	Double Cylinder	Bolt is operated by key on both sides. SFIC
	(E2141)	

### FINISH AVAILABILITY

(Other finishes available upon request with lead-time)

Pamex Code	0	6	7	8	S	Р
US Code	10B	32D	3	5	26D	15
BHMA code	613	630	605	609	626	619
Grade 2 Deadbolt	•	•	•	•	•	•

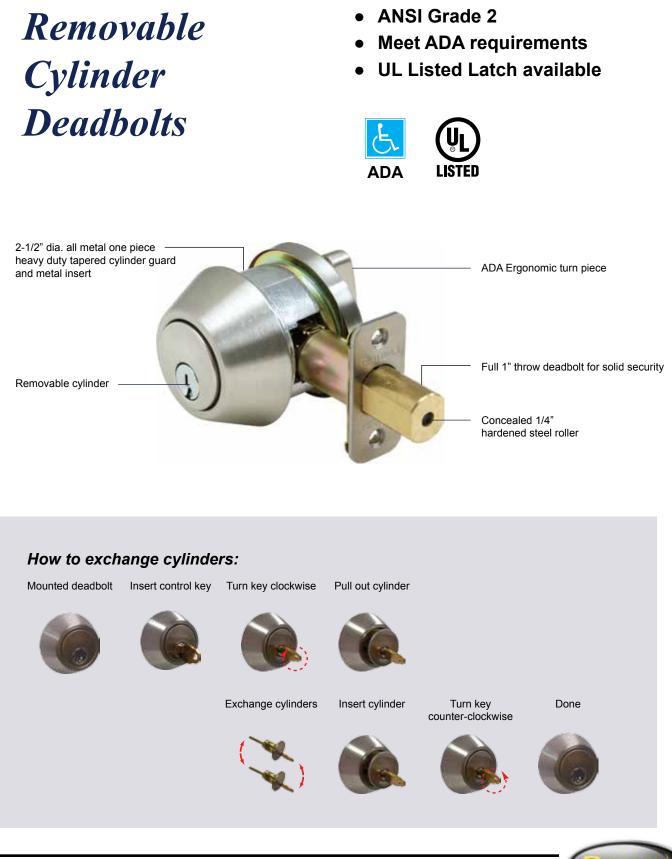
## **Commercial Locks**



Assiste & Ballidare

05/15

# **FD8 Removable Cylinder Deadbolts**



## **Commercial Locks**

D-11



# **FD8 Removable Cylinder Deadbolts**

### **FEATURES & OPTIONS**

#### **Door Preparation** Cross Bore: 2-1/8" Edd

Cross Bore: 2-1/8", Edge:1"

Latch Backset Adjustable round corner deadbolt standard (3-hour UL listed latch available)

**Faceplate** 1" x 2-1/4" round corner standard (other options available)

Bolt

1" throw

### **Door Thickness**

Fit 1-3/8" to 1-3/4" standard (extension kit available for 1-3/4" to 2-1/4" door)

### Cylinder

KW 5-pin solid brass removable cylinder w/zinc diecast housing standard SC 5 or 6-pin solid brass removable cylinder available

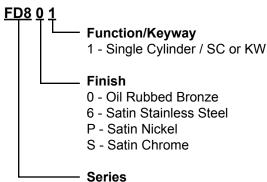
### Strike Plate

2-3/4" x 1-1/8" square corner strike standard with reinforced plate and 3" wooden screws (other options available)

### Handing

Non-Handed

## HOW TO ORDER



FD8 - Removable Cylinder

## FINISH AVAILABILITY

(Other finishes available upon request with lead-time)

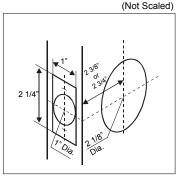
Pamex Code	0	6	S	Р
US Code	10B	32D	26D	15
BHMA code	613	630	626	619
FD8 Series	•	•	•	•

## **Commercial Locks**

### CODE COMPLIANCE

- Meets ANSI/BHMA A156.2, Series 4000, Grade 2
- Meets ADA Requirements
- UL 3-Hour Fire Rated (when packed with UL latch)

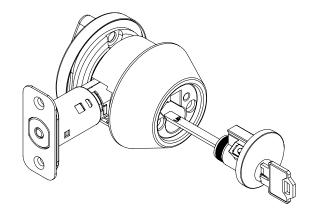


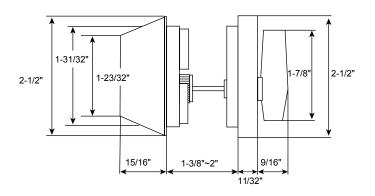


Door Preparation

## **FUNCTIONS**

Code	Function	Description
1	Single Cylinder	Bolt is operated by key from outside and turn
	(E2151)	piece inside.







## Grade 2 Tubular Interconnected Locks



- ANSI Grade 2
- Tubular structure
- Meet ADA requirements
- 3-hour fire rated
- Available in
  - Single or Double locking
  - 4" or 5-1/2" center-to-center
  - Small format I/C Core
  - Removable cylinder



4" center-to-center

Concord - FI3



Daytona - FIN



Hampton - FIYE

## 5-1/2" center-to-center



Westfield - FI3



Fremont - FIN



Newport - FIYE



## FEATURES & OPTIONS

#### **Door Preparation**

Cross Bore: 2-1/8", Edge: 1-1/8" Center-To-Center: 4" or 5-1/2"

#### Latch Backset

Entry: Adjustable UL deadlatch standard Passage: Adjustable UL plainlatch standard Deadbolt: Adjustable UL deadbolt standard (other options available)

#### Faceplate

1-1/8" x 2-1/4" square corner standard (other options available)

**Bolt** Lever: 1/2" throw Deadbolt: 1" throw

### Door Thickness

Fit 1-3/8" to 1-3/4" standard

#### Cylinder

6-pin SC "C" keyway solid brass cylinder standard. Also available in: 5-pin SC keyway 5-pin KW keyway 6 or 7-pin SFIC FD8 removable cylinder

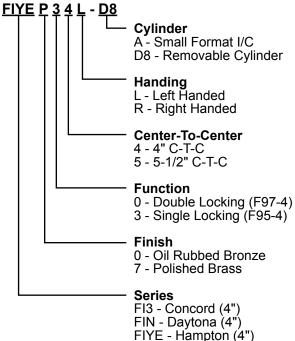
#### Strike Plate

Lever: 2-3/4" x 1-1/8" square corner T-strike Deadbolt: 2-3/4" x 1-1/8" square corner strike (other options available)

### Handing

Specify for left or right hand doors

## HOW TO ORDER

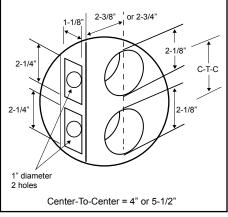


## CODE COMPLIANCE

- Meets ANSI/BHMA A156.12, Series 4000, Grade 2
- Meets ADA Requirements
- UL 3-Hour Fire Rated







**Door Preparation** 

## **FUNCTIONS**

Code	Function	Description			
0	Double Locking	Deadbolt is operated by key outside and turn			
	(F97-4)	piece inside. Lever locked or unlocked by key			
	w/ Entry Lever	outside and turn piece inside.			
		Inside lever retreats deadbolt and deadlatch			
		simultaneously for panic exit.			
3	Single Locking	Deadbolt is operated by key outside and turn			
	(F95-4)	piece inside. Latchbolt retracted by lever			
	w / Passage Lever	from either side. Inside lever retracts deadbolt and deadlatch simultaneously for panic exit.			

## **FINISH AVAILABILITY**

(Other finishes available upon request with lead-time)

	·	r		
Pamex Code	0	7	S	Р
US Code	10B	3	26D	15
BHMA code	613	605	626	619
Concord - FI34		•	•	•
Daytona - FIN4	•			•
Hampton - FIYE4	•			•
Westfield - FI35			•	•
Fremont - FIN5	•			•
Newport - FIYE5	•			•

D-14

S - Satin Chrome P - Satin Nickel

FI3 - Westfield (5-1/2") FIN - Fremont (5-1/2") FIYE - Newport (5-1/2")



## Contemporary Grade 2 Tubular Interconnected Locks



## 4" center-to-center



Toledo- FIT



Kenton- FIK

- ANSI Grade 2
- Tubular structure
- Meet ADA requirements
- 3-hour fire rated
- Available in
  - Single locking only
  - 4" or 5-1/2" center-to-center



Sterling - FIS

## *5-1/2" center-to-center*



Mirage - FIT



Tacoma - FIK



**Ontario - FIS** 



## FEATURES & OPTIONS

#### **Door Preparation**

Cross Bore: 2-1/8", Edge: 1-1/8" Center-To-Center: 4" or 5-1/2"

### Latch Backset

Passage: Adjustable UL plainlatch standard Deadbolt: Adjustable UL deadbolt standard (other options available)

#### Faceplate

1-1/8" x 2-1/4" square corner standard (other options available)

**Bolt** Lever: 1/2" throw Deadbolt: 1" throw

**Door Thickness** Fit 1-3/4" standard

#### Cylinder

6-pin SC "C" keyway solid brass cylinder standard. Also available in: 5-pin SC "C" keyway 5-pin KW keyway

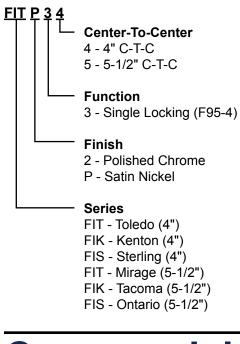
#### Strike Plate

Lever: 2-3/4" x 1-1/8" square corner T-strike Deadbolt: 2-3/4" x 1-1/8" square corner strike (other options available)

#### Handing

Reversible

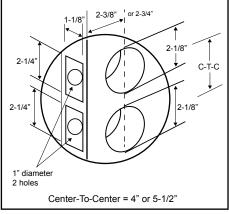
## HOW TO ORDER



### **CODE COMPLIANCE**

- Meets ANSI/BHMA A156.12, Series 4000, Grade 2
- Meets ADA Requirements
- UL 3-Hour Fire Rated





Door Preparation

## **FUNCTIONS**

Code	Function	Description
3	Single Locking	Deadbolt is operated by key outside and turn
	(F95-4)	piece inside. Latchbolt retracted by lever
	w / Passage Lever	from either side. Inside lever retracts deadbolt
		and deadlatch simultaneously for panic exit.

## **FINISH AVAILABILITY**

(Other finishes available upon request with lead-time)

Pamex Code	2	Р
US Code	26	15
BHMA code	625	619
Toledo - FIT4	•	•
Kenton - FIK4	•	•
Sterling - FIS4	•	•
Mirage - FIT5	•	•
Tacoma - FIK5	•	•
Ontario - FIS5	•	•



# **Commercial Flush Bolts**

Picture	ltem	Size / Description	Item #	Fi	nish
New	UL Rated	UL Rated Material: Cast Brass		СР	US26
2	Flush Bolt for Metal Door	1-1/2" Adjustable Bolt Head Bolt: 3/4" Backset:3/4"	DD05-63	SC	US26D
		Overall Size: 1" x 6-3/4"		ОВ	US10B
New		UL Rated		СР	US26
2	UL Rated Flush Bolt for Wooden Door	Material: Cast Brass Bolt: 3/4" Backset:3/4"	DD05-64	SC	US26D
- 101		Overall Size: 1" x 6-3/4"		OB	US10B
New		UL Rated Conforms and Meets ADA		СР	US26
	UL Rated Auto Flush Bolt for Metal Door	Regulations Material: Cast Brass 1" Vertical Adjustment for Bolts	DD05-65 _	SC	US26D
5		Overall Size: 1" x 6-3/4" (sold per pair only)		OB	US10B
New		UL Rated Conforms and Meets ADA	DD05-66	СР	US26
	UL Rated Auto Flush Bolt for Wooden Door	Regulations Material: Cast Brass 1" Vertical Adjustment for Bolts		SC	US26D
0		Overall Size: 1" x 6-3/4" (sold per pair only)		ОВ	US10B
New		Material: Cast Brass		СР	US26
.0)=	Dust Proof Strike for Flush Bolt	Face Plate: 1-3/8" x 2-7/8" Bolt Diameter: 15/16" Bolt Depth: 2-1/8"	DD05-603	SC	US26D
*		Bolt Depth. 2-1/6		OB	US10B
New				СР	US26
69	Dust Proof Strike (w/o Face Plate)Material: Cast Brass Bolt Diameter: 15/16"for Flush BoltBolt Depth: 2-1/8"		DD05-604	SC	US26D
				OB	US10B

## **Door Hardware**



# Hinge / Wall / Dome Stops

Picture	Item	Size / Description	Item #	Fi	nish
h	Door Saver II	Hingo Mount Suitable for		СР	US26
	Commercial Hinge Pin Stop	Hinge Mount Suitable for Commercial Application Overall Size: 4-3/4" x 1"	DD02-48	SN	US15
l				ОВ	US10B
New		Surface Mount Application		СР	US26
	Roller Bumper	Surface Mount Application Base Diameter: 2" Projection: 4-1/4"	DD02-25	SN	US15
				OB	US10B
				SS	US32D
6				СР	US26
	Concave Wall Stop	Base Diameter: 2-1/2" Projection: 1"	DD02-53	PB	US3
				SN	US15
				OB	US10B
			DD02-57	SS	US32D
	Convex Wall Stop	Base Diameter: 2-1/2" Projection: 1"		CP	US26
$((\cdot, \cdot))$				PB	US3
				SN	US15
				OB	US10B
				СР	US26
	Dome Stop	Base Size: 1-3/4" Dia.	DD02-61 -	PB	US3
	Low Profile	1/8" Thick Projection: 15/16"		SN	US15
				ОВ	US10B
				СР	US26
	Dome Stop	Base Size: 1-3/4" Dia.	DD02-63	PB	US3
	High Profile	3/8" Thick Projection: 1-1/4"		SN	US15
				OB	US10B



# **Door Holders/Floor Stops/Door Guards**

Picture	ltem	Size / Description	Item #	Fi	nish
New S		Surface Mount Application		СР	US26
	4" Kick Down Door Holder	Non-Marring Tip Provides Positive Stopping Action Overall Size: 4" x 1-5/8"	DD02-28	SN	US15
2		Overall Size: 4 x 1-5/8		OB	US10B
200				СР	US26
00	5" Kick Down	Surface Mount Application Non-Marring Tip Provides	DD02-29	PB	US3
	Door Holder	Positive Stopping Action Overall Size: 5" x 1-5/8"	0002-29	SN	US15
				OB	US10B
New Con				СР	US26
Т	Commercial Floor Stop	Surface Mount Application Base Diameter: 2-1/2" Projection: 3"	DD02-71	SN	US15
				OB	US10B
New		Surface Mount Application Base: 2-1/4" x 1-7/8" Projection: 2-1/8"	DD02-73	СР	US26
ST	Goose Neck Floor Stop			SN	US15
				OB	US10B
				СР	US26
A Si	Swing Bar	Surface Mount Application Base Bearing Stop Guide	DD04-31	PB	US3
	Door Guard	Overall Size: 4-1/4" x 2-1/4"	DD04-31	SN	US15
				ОВ	US10B
			DD04-33	СР	US26
A S	Bumper Door Guard	Surface Mount Application Rubber Bumper Swing Bar		РВ	US3
a De		Overall Size: 4-1/2" x 2-1/2"		SN	US15
				ОВ	US10B



## **Roller Catches/Latch Guards/Push & Pull Plates**

Picture	Item	Size / Description	Item #	Fi	nish
Aug Au		Adjustable Nylon Roller		СР	US26
10 6 P	Heavy Duty Roller Catch with Full-Lip	Square Heavy Duty Cast Strike: 1-11/16" x 2-3/16" x 5/32" Thick	DD05-51	PB	US3
	Strike	Overall Size: 1" x 3-3/8" x 1-9/16" Depth	000-01	SN	US15
				OB	US10B
Aura				СР	US26
10 - O	Heavy Duty Roller	Adjustable Nylon Roller Square Heavy Duty T-Strike: 1-1/8" x 2-3/4" x 1/8" Thick	DD05-52	PB	US3
3.01	Catch with T-Strike	Overall Size: 1" x 3-3/8" x 1-9/16" Depth	0005-52	SN	US15
				OB	US10B
New D		Material: Steel for AL & DB,	DD10-10	SS	US32D
	Latch Guard Protector for Lever w/ 3-3/4" Rose	Stainless Steel for US32D Gauge: 12 ga. Overall Size: 2-5/8" x 6"		AL	Alum.
				DB	Dark Bronze
New	Universal Latch Guard Protector	Material: Steel for AL & DB, Stainless Steel for US32D Gauge: 12 ga. Overall Size: 3" x 11"		SS	US32D
			DD10-11	AL	Alum.
C.,				DB	Dark Bronze
			DD09-1035	PB	US3
	3-1/2" x 15" Solid Brass Push Plate	Material: Solid Brass Overall Size: 0.05" x 3-1/2" x 15"		SN	US15
				OB	US10B
				РВ	US3
)	3-1/2" x 15" Solid Brass Pull Plate	Material: Solid Brass Projection: 1-3/4" Overall Size: 0.05" x 3-1/2" x 15"	DD09- 20135	SN	US15
				OB	US10B



05/15

# **Kickplates**

Picture	ltem	Size / Description	ltem #	Fi	nish
				BT	US4
	6" x 30" Anodized Aluminum Kickplate	Material: Aluminum Overall Size: 0.05" x 6" x 30"	DD09-30630	SN	US15
				ОВ	US10B
				ΒТ	US4
	6" x 34" Anodized Aluminum Kickplate	Material: Aluminum Overall Size: 0.05" x 6" x 34"	DD09-30634	SN	US15
				ОВ	US10B
	8" x 34"		DD09-30834	BT	US4
	Anodized Aluminum Kickplate Stainless Steel Kickplate	Material: Aluminum & Stainless Steel for US32D Overall Size: 0.05" x 8" x 34"		SN	US15
				ОВ	US10B
				SS	US32D
	10" x 34"			ВТ	US4
	Anodized Aluminum Kickplate	Material: Aluminum & Stainless Steel	DD09-301034	SN	US15
	Stainless Steel Kickplate	for US32D Overall Size: 0.05" x 10" x 34"		ОВ	US10B
				SS	US32D
	8" x 34"	Material: Aluminum Type-On Type Recommemended for Steel Door	DD09-31834	ВТ	US4
	Anodized Aluminum Kickplate Tape-On Type			SN	US15
		Overall Size: 0.05" x 8" x 34"		ОВ	US10B

E-5





# **Door Viewers & Knockers**

Picture	ltem	Size / Description	Item #	Fi	nish
				CP	US26
	160° Viewer	Fits 1/2" hole, Adjustable from	DD01-160	PB AB	US3 US5
		1-3/8" to 2-1/4", Diameter: 5/8"		SN	US15
				OB	US10B
				СР	US26
		Fits 9/16" hole,		PB	US3
	180° Viewer	Adjustable from 1-3/8" to 2-1/4",	DD01-180	AB	US5
		Diameter: 1-1/16"		SN	US15
				OB	US10B
		Fits 1/2" hole, Adjustable from 1-3/8" to 2-1/4", Diameter: 5/8"		СР	US26
65-10	20 Min. UL Rated 160° Viewer		DD01-160UL	PB	US3
LE CON				SN	US15
				OB	US10B
		Fits 9/16" hole, Adjustable from 1-3/8" to 2-1/4", Diameter: 1-1/16"	DD01-180UL	CP	US26
CI - A	20 Min. UL Rated			PB	US3
	180° Viewer			SN	US15
				OB	US10B
æ				CP	US26
	4" High Knocker	Fits 1/2" hole, Adjustable from		PB	US3
	4" High Knocker w/ 160° Viewer	1-3/8" to 1-7/8", Projection: 5/8"	DD01-K160	AB	US5
		Overall size: 1-3/4"x4"		SN	US15
				OB	US10B
í de la companya de l		Fits 1/2" hole,		CP	US26
	4" High Knocker w /20 Min. UL Rated	Adjustable from 1-3/8" to 1-7/8", Projection: 5/8" Overall size: 1-3/4"x4"	DD01-K160UL	PB	US3
	160° Viewer			SN	US15
A.				OB	US10B

## **Door Hardware**



# **Door Viewers & Knockers**

Picture	ltem	Size / Description	ltem #	Fi	nish
6				СР	US26
	5-1/2" High Knocker	Fits 9/16" hole, Adjustable from		PB	US3
	180° Viewer	1-3/8" to 2-1/4", Projection: 1-1/8"	DD01-K180	AB	US5
42		Overall size: 2-1/2"x5-1/2"		SN	US15
				OB	US10B
Ô		Fits 9/16" hole,		CP	US26
	5-1/2" High Knocker w /20 Min. UL Rated	Adjustable from 1-3/8" to 2-1/4",	DD01-K180UL	PB	US3
	180° Viewer	Projection: 1-1/8" Overall size: 2-1/2"x5-1/2"	22011110002	SN	US15
				OB	US10B
-	6" High Solid Brass Door Knocker	Projection: 13/16" 4" C-to-C screw holes, Overall size: 3-1/8"x6"		РВ	US3
50			DD01-KS6	SN	US15
T				OB	US10B
				РВ	US3
	8" High Solid Brass Door Knocker	Projection: 3/4" Overall size: 5-1/16"x8-5/8"	DD01-KS8	SN	US15
				OB	US10B
Â		Viewer fits 1/2" hole, Adjustable from 1-1/8" to 1-7/8" Projection: 3/4" Overall size: 3-9/16"x7-13/16"		PB	US3
(a)	Solid Brass Door Knocker w/ 160° Viewer		DD01-KS8V	SN	US15
	w ioo viewei			ОВ	US10B

E-7





# Numbers & Letters / Crash Chains

Picture	ltem	Size / Description	ltem #	Fi	nish
Λ	4" Zinc Nail-On House Number #0 ~ #9	Material: Zinc Die-Cast Surface Nail-On Application	DD07-40_	BL	Black
A	House Letter #A ~ #F	Overall Size: 4" x 2-1/4" (Size varies)		PB	US3
1°	4" Heavy Duty			PB	US3
	House Number #0 ~ #9 House Letter	Surface Mount Application Overall Size: 4" x 2-1/4" (Size varies) (US10B for Number only)	DD07-4S_	SN	US15
2.5	#A ~ #F	(,)		ОВ	US10B
0.		Surface Mount Application Overall Size: 6" x 2-1/4" (Size varies)		PB	US3
	6" Heavy Duty House Number #0 ~ #9		DD07-6S_	SN	US15
-				ОВ	US10B
S Carrier S	Spring Crash Chain	Solid Twisted Chain Compression Springs at One End Complete w/ Wooden Screws	DD08-10		US26
Summered By	Spring Crash Chain w/ Vinyl Cover	Solid Twisted Chain Compression Springs at One End Gray Vinyl Cover Complete w/ Wooden Screws	DD08-11		US26



# **Door / Spring Stops**

Picture	Item	Size / Description	Item #	Fi	nish
				СР	US26
	2 1/9" Coot	Material: Zinc Die-Cast		PB	US3
	3-1/8" Cast Door Stop	Fixed Screw Length: 9/16" Projection: 3-1/8"	DD02-20	AB	US5
		Base Diameter: 15/16"		SN	US15
				OB	US10B
		Material: Zinc Die-Cast		СР	US26
6	2-7/8" Light Duty Cast Door Stop	Fixed Screw Length: 9/16" Projection: 2-7/8" Base Diameter: 3/4"	DD02-22	РВ	US3
				AB	US5
				СР	US26
	3" Rigid	Fixed Screw Length: 7/8"	DD02-23	PB	US3
	Door Stop	Projection: 3" Base Diameter: 15/16"		SN	US15
				OB	US10B
		Fixed Screw Length: 1/2" Projection: 3" Base Diameter: 11/16"	DD02-30	СР	US26
				PB	US3
Accession	3" Spring Stop			AB	US5
Care and the second sec				SN	US15
				OB	US10B
				СР	US26
200				PB	US3
	3-1/8" Heavy Duty	Complete w/ 13/16" Screw & Metal Base	DD02-31	AB	US5
	Spring Stop	Projection: 3-1/8" Base Diameter: 15/16"	DD02-31	SN	US15
				AN	US15A
				OB	US10B
				СР	US26
		Complete w/ 13/16" Screw &		PB	US3
	3-3/4" Jumbo Spring Stop	Metal Base Projection: 3-3/4"	DD02-32	AB	US5
		Base Diameter: 15/16"		SN	US15
				OB	US10B

E-9

## **Door Hardware**



# Hinge Pin Stops

Picture	ltem	Size / Description	Item #	Fi	nish
		Material: Zinc Die-Cast		СР	US26
		Complete w/ Rubber Stop &		PB	US3
A	Hinge Pin Stop	Plastic Spacer Projection: 2"	DD02-40	AB	US5
		1-5/8" Adj. Rubber Head Screw Overall Size: 2" x 1-7/16"		SN	US15
				OB	US10B
				СР	US26
		Material: Zinc Die-Cast Complete w/ Rubber Stop &		PB	US3
	Heavy Duty	Plastic Spacer	DD02-41	AB	US5
	Hinge Pin Stop	Projection: 2-7/16" 2" Adj. Rubber Head Screw		SN	US15
		Overall Size: 2-7/16" x 1-3/4"		AN OB	US15A
					US10B
		Material: Zinc Die-Cast Complete w/ Rubber Stop & Plastic Spacer Projection: 2-1/2" 1-13/16" Adj. Rubber Head Screw Overall Size: 2-1/2" x 1-3/4"	DD02-42	СР	US26
	Deluxe Hinge Pin Stop			PB	US3
A 0				AB	US5
				SN	US15
				OB	US10B
				СР	US26
		Material: Zinc Die-Cast		PB	US3
		Complete w/ Rubber Stop &		AB	US5
	Door Security Hinge Pin Stop	Plastic Spacer Projection: 2"	DD02-44	SN	US15
10		1-7/8" Adj. Rubber Head Screw Overall Size: 2" x 1-9/16"		AN	US15A
				OB	US10B
					03100
ß				СР	US26
T	Door Saver II Hinge Pin Stop	Material: Carbon Steel Hinge Mounted for Residential Application Overall Size: 4-3/4" x 3/4"	DD02-46	SN	US15
		Overall Size. 4-3/4 X 3/4		OB	US10B



## **Door Hardware**

# **Ball / Roller Catches**

Picture	Item	Size / Description	ltem #	Fi	nish
				СР	US26
	Adj. Ball Catch	Bullet Size: 13/16" Diameter Hole Size: 7/8" Dia.,		PB	US3
	w/ Radius Corner Face Plate & Strike	1-1/8" Depth Complete w/ 1-3/8" x 2-1/4"	DD05-10	AB	US5
3 0	Face Flate & Strike	Round Corner Full Lip Strike		SN	US15
				OB	US10B
				СР	US26
2 0	Adj. Ball Catch	Bullet Size: 13/16" Diameter Hole Size: 7/8" Dia.,		PB	US3
	w/ Square Corner Face Plate & Strike	1-1/8" Depth Complete w/ 1-3/8" x 2-1/4"	DD05-11	AB	US5
3 0		Square Corner Full Lip Strike		SN	US15
				OB	US10B
~		Bullet Size: 1" Diameter Hole Size: 7/8" Dia., 1-1/8" Depth Complete w/ 1-3/8" x 2-1/4" Round Corner Full Lip Strike	DD05-30	СР	US26
0	Adj. Ball Catch Drive-In Style			PB	US3
				AB	US5
				SN	US15
				OB	US10B
6	Adj. Ball Catch Only Drive-In Style	Bullet Size: 1" Diameter Hole Size: 7/8" Dia., 1-1/8" Depth	DD05-300	СР	US26
				СР	US26
		Surface Mount Application Single Plastic Wheel for		PB	US3
	Quick Field Installed Roller Catch	Silent Closing Adjustable Screw Slot	DD05-50	AB	US5
		Self-Locating Strike Overall Size: 2" x 7/8"		SN	US15
				OB	US10B



# Flush / Surface Bolts

Picture	Item	Size / Description	Item #	Fi	nish
T				СР	US26
		Door Prep:		PB	US3
H	6" Flush Bolt Round Corner	3/4" W x 11/16" D x 5-5/16" H Door Thickness: 1-1/4" ~ 1-3/4"	DD05-60	AB	US5
		Overall Size: 6" x 3/4"		SN	US15
)0				OB	US10B
				СР	US26
		Door Prep:		PB	US3
G	6" Flush Bolt Square Corner	3/4" W x 11/16" D x 5-5/16" H Door Thickness: 1-1/4" ~ 1-3/4"	DD05-61	AB	US5
		Overall Size: 6" x 3/4"		SN	US15
)0				OB	US10B
1				СР	US26
	7" Single Route	Door Prep: 3/4" W x 11/16" D x 6-3/4" H		РВ	US3
	Flush Bolt Round Corner	Door Thickness: 1-1/4" ~ 1-3/4" Overall Size: 7-1/16" x 3/4"	DD05-62	SN	US15
)o				OB	US10B
л	3" Surface Bolt	Surface Screws Application Complet w/ 2 Receptacle Plates & Wooden Screws Overall Size: 3" x 5/8"	DD05-703	СР	US26
				РВ	US3
, D				AB	US5
				СР	US26
		Surface Screws Application		PB	US3
	4" Surface Bolt	Complet w/ 2 Receptacle Plates & Wooden Screws	DD05-704	AB	US5
		Overall Size: 4" x 5/8"		SN	US15
				OB	US10B
11				СР	US26
		Surface Screws Application		PB	US3
	6" Surface Bolt	Complet w/ 2 Receptacle Plates	DD05-706	AB	US5
		& Wooden Screws Overall Size: 6" x 5/8"	2200700	SN	US15
		Uverali Size. 0 X 3/8		AN	US15A
				OB	US10B



# Handrail Brackets / Window Hardware

Picture	Item	Size / Description	Item #	Fi	nish
				СР	US26
6		Material: Zinc Die-Cast		PB	US3
T	Handrail Bracket	Surface Mount Application Projection: 3"	DD03-10	AB	US5
		Overall Size: 1-1/4" x 3-1/8"		SN	US15
				OB	US10B
				СР	US26
		Material: Zinc Die-Cast		PB	US3
0F	Heavy Duty Handrail Bracket	Surface Mount Application Projection: 3"	DD03-11	AB	US5
3		Overall Size: 1-1/4" x 3-1/8"		SN	US15
				OB	US10B
-		Material: Zinc Die-Cast		СР	US26
	Jumbo Heavy Duty Handrail Bracket	Surface Mount Application Projection: 3" Base Diameter: 2-1/4" Overall Size: 2-1/4" x 3-1/4"	DD03-12	PB	US3
E				SN	US15
				OB	US10B
2	ADA Heavy Duty Handrail Bracket	Conforms & Meets ADA Regulations Material: Zinc Die-Cast Surface Mount Application Projection: 4" Overall Size: 1-5/16" x 3-1/2"		СР	US26
1			DD03-13	SN	US15
				OB	US10B
	Single Thumb Screw Window Lock	Material: Zinc Die-Cast Window Lock Fasteners to Aluminum Frame Window Easy to Turn Thumb Screw	DD04-10		US26
C proceeding	Sliding Glass Door Pin	Extra Security for Patio Doors or Windows Solid Steel 2-1/2" Pin Extends Through the Frame to Deter Force Entry	DD04-20		US26





# **Bi-Fold Knobs / Closet Hardware**

Picture	ltem	Size / Description	ltem #	Finish	
	1-1/4" Bi-Fold Knob w/ Back Plate	Projection: 1-3/8" Knob Diameter: 1-1/4" Base Diameter: 1-11/16"	DD06-10	СР	US26
				PB	US3
				AB	US5
				SN	US15
				OB	US10B
	1-1/4" Bi-Fold Knob Only	Projection: 1-3/8" Knob Diameter: 1-1/4"	DD06-11	CP	US26
				PB	US3
				AB	US5
				SN	US15
				OB	US10B
	2-1/8" Finger Pull Snap-In Installation (No Nail)	Snap-In Installation Opening: 2-1/8" Dia. x 3/8" D. Overall Size: 2-7/16" x 3/8"	DD06-20	СР	US26
				PB	US3
				AB	US5
				SN	US15
				OB	US10B
~	Single Leaf Shelf & Rod Support Bracket	Projection: 12-1/2" Overall Size: 15/16" x 10-1/4"	DD06-31	WC	White
	Heavy Duty Adj. Shelf & Rod Support Bracket	Projection: 12-1/2" Overall Size: 15/16" x 10-1/4"	DD06-32	WC	White
$\sum$	Heavy Duty Fixed Shelf & Rod Support Bracket	Projection: 12-1/4" Overall Size: 15/16" x 10-1/2"	DD06-33	WC	White





## **Closet Hardware**

Picture	ltem	Size / Description	Item #	Finish	
	Heavy Duty Fixed Shelf Support Bracket	Projection: 10-7/8" Overall Size: 15/16" x 10-1/2"	DD06-34	WC	White
	White Plastic Pole Socket Set (1-3/8")	White Impact Polyethylene Finish Suitable for Rod w/ 1-3/8" Dia. Overall Size: 2-1/16" x 3/4"	DD06-40	WC	White
00	Metal Pole Socket Set (1-3/8")	Suitable for Rod w/ 1-3/8" Dia. Overall Size: 2-7/16" x 3/4"	DD06-41	РВ	US3
	Metal Pole Socket Set (1-1/2")	Suitable for Rod w/ 1-1/2" Dia. Overall Size: 2-1/8" x 7/8"	DD06-42	PB	US3
				WH	White
				SN	US15
				OB	US10B







## **Electronic Keypad Locks**

### **FKL Series**



- Fits standard door prep.
- Easy installation. No wiring needed
- Reversible structure
- Easy programming. 4-6 digit user code
- Up to 100 user codes
- Customizable auto-relock time
- Illuminated keypad
- Back-up key cylinder override

### **FKD Series**





### • Fits standard door prep.

- Easy installation. No wiring needed
- Automatic bolt direction determination
- Easy programming. 4-6 digit user code
- Up to 10 user codes
- Optional auto-relock time
- Illuminated keypad
- Back-up key cylinder override

# **Electronic Keypad Locks**

### FEATURES & OPTIONS

#### Door Prep. Cross Bore: 2-1/8", Edge Bore:1"

Latch Backset FKL: Adjustable deadbolt standard FKD: Adjustable UL deadbolt standard

Faceplate 1"x 2-1/4" round corner standard

Bolt FKL: 1/2 " throw FKD: 1" throw

**Door Thickness** Fits 1-3/8" to 1-3/4" standard

#### Cylinder

5-pin KW keyway solid brass cylinder standard 5 or 6-pin SC "C" keyway available

#### Strike Plate

FKL: 2-1/4" x 1-3/4" full lip round corner standard FKD: 2-1/4" x 1-1/8" square corner standard with reinforced plate and 3" wooden screws

#### Handing

FKL: Reversible for right or left handed doors FKD: Non-handed

**Batteries (not included)** 

4 AA



### <u>FKD P 1</u>

- Function
  - 1 Single Cylinder (for FKD Series)
  - 5 Storeroom (for FKL Series)

#### Finish

- P Satin Nickel
- D Dark Bronze

#### Series

FKD - Keypaded Deadbolt FKLYE - Keypad Lever w/Naples

### **CODE COMPLIANCE**

#### FOR FKD Series only

- Meets ANSI/BHMA A156.5, Grade 2
- Meets ADA Requirements
- UL 1-1/2 Hour Fire Rated

#### (FKL Series is not UL Listed)



4-1/8

5-3/4"

### FINISH AVAILABILITY

Pamex Code	Р	D
US Code	15	12P
BHMA code	619	716
FKL Series	•	•
FKD Series	•	•

ಂ⊜ಂ ⊕@3

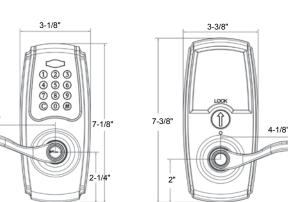
458

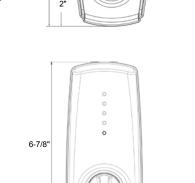
789

008

2-3/4"

1-5/16'



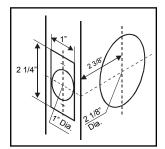


3-1/8



1-5/8"

(Not Scaled)

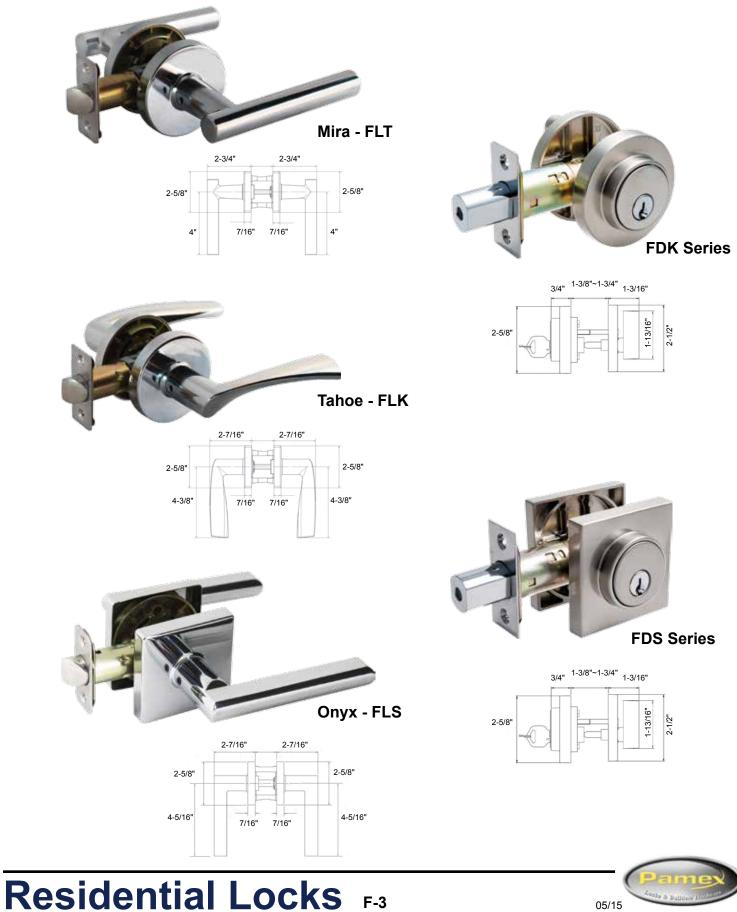


Door Preparation

## **Residential Locks** F-2

05/15

# **Contemporary Locksets**



F-3

05/15

# **Contemporary Locksets**

### **FEATURES & OPTIONS**

### Door Prep.

Cross Bore: 2-1/8", Edge Bore:1"

#### Latch Backset

Leverset: adjustable plainlatch standard Deadbolt: adjustable deadbolt standard (other options available)

Faceplate 1"x 2-1/4" round corner standard (other options available)

Bolt Leverset: 1/2 " throw Deadbolt: 1" throw

**Door Thickness** Fits 1-3/8" to 1-3/4" standard (extension kit available for 1-3/4" to 2-1/4" door)

#### Cylinder 5-pin KW keyway solid brass cylinder standard 5-pin SC "C" keyway available

**Strike Plate** 2-1/4" x 1-3/4" full lip round corner standard (other options available.)

Handing Non-handed Reversible

ANSI/BHMA A 156.2 Grade 3

### **FINISH AVAILABILITY**

-	
2	Р
26	15
625	619
•	•
•	•
•	•
•	•
٠	٠
	26

### CODE COMPLIANCE

Meets ADA Requirements



HOW TO ORDER

#### Leversets FLT 2 08C Function 08C - ADA Privacy (push button) 03 - Passage 04 - Half Dummy Finish 2 - Polished Chrome P - Satin Nickel Series Door Preparation FLT - Mira FLK - Tahoe FLS - Onyx **Deadbolts** FDK 2 1 Function 1 - Single Cylinder / SC or KW 2 - Double Cylinder 4 - One Sided 6 - One Sided w/ Cover Finish 2 - Polished Chrome P - Satin Nickel Series

### **FUNCTIONS**

Code	Function	Description
Leversets	6	
08C	Privacy (F76)	Outside lever unlocked by pin.
	ADA	Inside lever locked by PUSH-BUTTON
		and always free with quick release function.
		No unlocking required for panic exit.
03	Passage (F75)	Both levers always free
04	Half Dummy	For doors where only pull is required.
Deadbolt	S	
1	Single Cylinder	Bolt is operated by key from outside and
	(E2151)	turn piece inside.
2	Double Cylinder	Bolt is operated by key on both sides.
	(E2141)	
4	One-Sided	Bolt is opeated by turn-piece from inside
		only.
6	One-Sided w/	Bolt is opeated by turn-piece from inside
	Cover	only. Outside with cover plate only.











## Residential Locks F-5

Catalina - FSG



### FEATURES & OPTIONS

#### Door Prep.

Cross Bore: 2-1/8", Edge:1" Center to Center: 5-1/2"

#### **Interior Trim**

FTF-Baron knob trim for Tuscany, Alhambra & Granada FT3-Saturn knob trim for Catalina (other options available)

#### Latch Backset

Deadbolt: 2-3/8" deadbolt standard Handle: 2-3/8" plainlatch standard (other options available)

#### Faceplate

1"x 2-1/4" round corner standard (other options available)

#### Bolt

Deadbolt: 1" throw Handle: 1/2 " throw

### **FUNCTIONS**

Code	Function	Description
1	Single Cylinder	Latchbolt operated by thumb-piece
		outside and grip inside.
		Deadbolt operated by key outside
		and turnpiece inside.
2	Double Cylinder	Latchbolt operated by thumb-piece
		outside and grip inside.
		Deadbolt operated by key on both sides.
4	Dummy	Handle and grip act as pull only.
		No operation.

### FINISH AVAILABILITY

Pamex Code	0	7	К	Р	С	М
US Code	10B	3	11P	15	15A	L03
BHMA code	613	605		619	620	505
Tuscany - FST	٠		•	•		
Catalina - FSG	•	•		•	•	
Alhambra - FSL			•	•		•
Granada - FSK			•	•		•

#### **Door Thickness**

Fits 1-3/8" to 1-3/4" standard (extension kit available for 1-3/4" to 2-1/4" door)

#### Cylinder

5-pin KW keyway solid brass cylinder standard 5-pin SC "C" keyway available

#### **Strike Plate**

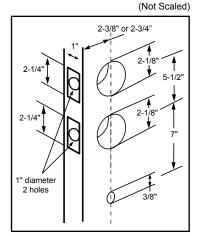
Deadbolt: 2-3/4" x 1-1/8" square corner standard Handle:2-1/4" x 1-3/4" full lip round corner standard (other options available.)

#### Handing

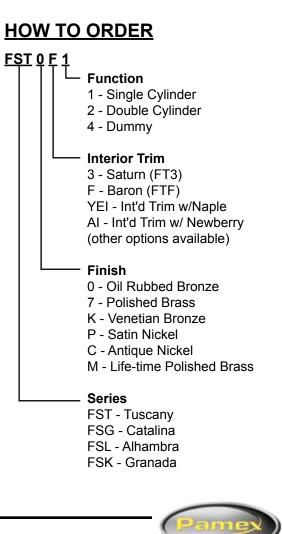
Specify handing when order lever interior trim

#### ANSI/BHMA

A 156.2 Grade 2



**Door Preparation** 



05/15





### FEATURES & OPTIONS

#### Door Prep.

Cross Bore: 2-1/8", Edge Bore:1" Center to Center: 5-1/2"

#### **Interior Trim**

FT3-Saturn knob trim Troy in 11P finish is packed with FTF-Baron knob trim (other options available)

#### Latch Backset

Deadbolt: 2-3/8" deadbolt standard Handle: 2-3/8" plainlatch standard (other options available)

#### Faceplate

1"x 2-1/4" round corner standard (other options available)

#### Bolt

Deadbolt: 1" throw Handle: 1/2 " throw

### **FUNCTIONS**

Code	Function	Description
1	Single Cylinder	Latchbolt operated by thumb-piece
		outside and grip inside.
		Deadbolt operated by key outside
		and turnpiece inside.
2	Double Cylinder	Latchbolt operated by thumb-piece
		outside and grip inside.
		Deadbolt operated by key on both sides.
4	Dummy	Handle and grip act as pull only.
		No operation.

### FINISH AVAILABILITY

Pamex Code	0	2	7	8	9	К	Р	С	М
US Code	10B	26	3	5	19	11P	15	15A	L03
BHMA code	613	625	605	609	622		619	620	505
Troy - FHS	•	•				•	•		
Lexington - FS7	•	•	•	•	•	•	•	•	•
Victorian - FS3			•	•			•		
Springfield - FSC			•	•			•		

#### **Door Thickness**

Fits 1-3/8" to 1-3/4" standard (extension kit available for 1-3/4" to 2-1/4" door)

#### Cylinder

5-pin KW keyway solid brass cylinder standard 5-pin SC "C" keyway available

#### Strike Plate

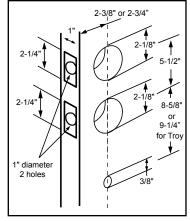
Deadbolt: 2-1/4" x 1-3/4" full lip round corner standard Handle: 2-1/4" x 1-3/4" full lip round corner standard (other options available.)

#### Handing

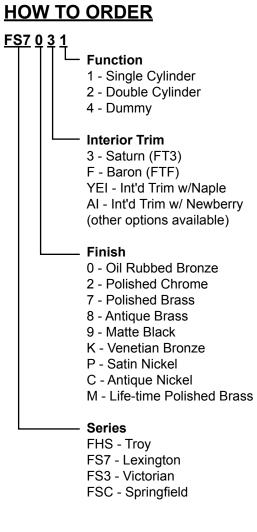
Specify handing when order lever interior trim

#### ANSI/BHMA

A 156.2 Grade 3



Door Preparation





## **Residential Locks** F-8

(Not Scaled)

## Leversets



**Residential Locks** F-9

05/15

# Leversets

### FEATURES & OPTIONS

### Door Prep.

Cross Bore: 2-1/8", Edge:1"

#### Latch Backset

Exterior: 2-3/8" deadbolt standard Interior: 2-3/8" plainlatch standard (other options available)

#### Faceplate

1"x 2-1/4" round corner standard (other options available)

#### Bolt

1/2 " throw

#### **Door Thickness**

Fits 1-3/8" to 1-3/4" standard (extension kit available for 1-3/4" to 2-1/4" door)

#### Cylinder

5-pin KW keyway solid brass cylinder standard 5-pin SC "C" keyway available

#### **Strike Plate**

2-1/4" x 1-3/4" full lip round corner standard (other options available.)

#### Handing

Specify right or left door handed. Reversible levers available

#### ANSI/BHMA

A 156.2 Grade 3

### HOW TO ORDER

#### FLYE 0 07C L Handling L - Left Handed R - Right Handed Function 00 - Entry 07 - Quick-Release Entry 01 - Privacy 08 - Quick-Release Privacy 09- Bathroom (split finish) 07C - ADA Entry (push button) 03 - Passage 08C - ADA Privacy (push button) 04 - Half Dummy Finish 0 - Oil Rubbed Bronze 8 - Antique Brass P - Satin Nickel 2 - Polished Chrome 9 - Matte Black C - Antique Nickel 7 - Polished Brass K - Venetian Bronze Series FLYE - Naples FLN - Denver FL6 - Savannah FLV - Viano FLP - Milano FL1 - Eternity FLA - Newberry FLU - Calypso FL8 - Classic FLH - Florence FLG - Olympic

## **Residential Locks** F-10

### CODE COMPLIANCE

Meets ADA Requirements



Entry w/ Push Button (07C) Privacy w/Push Button (08C)

### **FUNCTIONS**

•

Code	Function	Description
00	Entry (F109)	Both lever locked or unlocked by key
		outside or turn piece inside.
01	Privacy (F76)	Both levers locked or unlocked by turn-
		piece inside. Outside lever locked or
		unlocked by a coin or screwdriver.
09	Bathroom (F76)	Same function as Privacy. Inside lever is
		Polished Chrome.
03	Passage (F75)	Both levers always free
04	Half Dummy	For doors where only pull is required.
07	Entry (F109)	Outside lever locked or unlocked by key.
	Quick-Release	Inside lever locked by TURN-PIECE and
		always free with quick release function. No
		unlocking required for panic exit.
08	Privacy (F76)	Outside lever locked or unlocked by coin
	Quick-Release	or screwdriver. Inside lever locked by
		TURN-PIECE and always free with quick
		release function. No unlocking required
		for panic exit.
07C	Entry (F109)	Outside lever locked or unlocked by key.
	ADA	Inside lever locked by PUSH-BUTTON and
		always free with quick release function. No
		unlocking required for panic exit.
08C	Privacy (F76)	Outside lever locked or unlocked by coin
	ADA	or screwdriver. Inside lever locked by
		PUSH-BUTTON and always free with
		quick release function. No unlocking
		required for panic exit.

(Not Scaled)

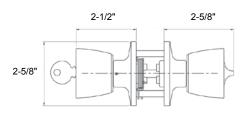
**Door Preparation** 



## Knobsets

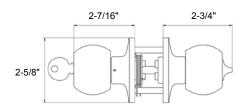


Belle - FT6



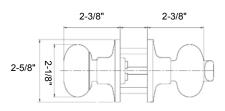


Saturn - FT3



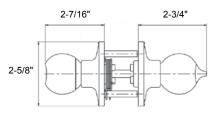


**Baron - FTF** 





**Chester - FTYL** 





# Knobsets

### FEATURES & OPTIONS

Door Prep. Cross Bore: 2-1/8", Edge:1"

Latch Backset Exterior: 2-3/8" deadbolt standard Interior: 2-3/8" plainlatch standard (other options available)

**Faceplate** 1"x 2-1/4" round corner standard (other options available)

Bolt 1/2 " throw

**Door Thickness** Fits 1-3/8" to 1-3/4" standard

(extension kit available for 1-3/4" to 2-1/4" door)

Cylinder

5-pin KW keyway solid brass housing standard 5-pin SC "C" keyway available

Strike Plate 2-1/4" x 1-3/4" full lip round corner standard (other options available.)

Handing Non-Handed

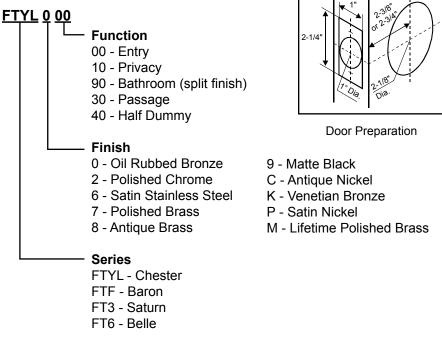
ANSI/BHMA

A 156.2 Grade 3

### **FUNCTIONS**

Code	Function	Description
00	Entry (F109)	Both knobs locked or unlocked by key
		outside or turn-piece inside.
10	Privacy	Both knobs locked or unlocked by turn-
		piece inside. Outside lever locked or
		unlocked by a coin or screwdriver.
90	Bathroom (F76)	Same function as Privacy. Inside knob is
		Polished Chrome.
30	Passage (F75)	Both knobs always free
40	Half Dummy	For doors where only pull is required.

HOW TO ORDER



### FINISH AVAILABILITY

Pamex Code	0	2	6	7	8	9	К	Р	С	М
US Code	10B	26	32D	3	5	19	11P	15	15A	L03
BHMA code	613	625	630	605	609	622		619	620	505
Chester - FTYL	•			•			•	•		
Baron - FTF	٠		•	•	•	•	•	•	•	
Saturn - FT3	•	•	•	•	•			•	•	•
Belle - FT6			•	•	•					

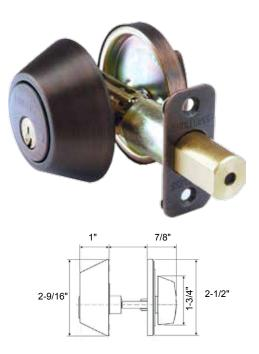
## Residential Locks F-12



(Not Scaled)

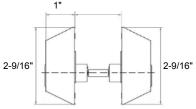
# Deadbolts

### Single Cylinder Deadbolt



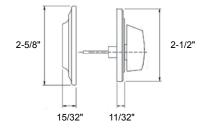
### **Double Cylinder Deadbolt**





**One-sided Deadbolt W/ Cover** 

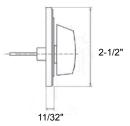




# Residential Locks F-13

**One-sided Deadbolt** 







## **Deadbolts**

### **FEATURES & OPTIONS**

Door Prep. Cross Bore: 2-1/8", Edge:1"

Latch Backset 2-3/8" deadbolt standard (other options available)

Faceplate 1"x 2-1/4" round corner standard (other options available)

Bolt

1/2 " throw

#### **Door Thickness**

Fits 1-3/8" to 1-3/4" standard (extension kit available for 1-3/4" to 2-1/4" door)

#### Cylinder

FD2 Series

5-pin KW keyway zinc die-cast housing standard 5-pin SC "C" keyway available

**FD3 Series** 

5-pin KW keyway solid brass housing standard 5-pin SC "C" keyway available

#### **Strike Plate**

2-1/4" x 1-3/4" full lip round corner standard (other options available.)

#### Handing

Non-Handed

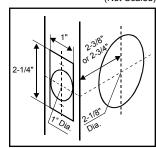
#### ANSI/BHMA

A 156.2 Grade 3

### **FUNCTIONS**

Code	Function	Description
1	Single Cylinder	Bolt is operated by key from outside and
	(E2151)	turn piece inside.
2	Double Cylinder	Bolt is operated by key on both sides.
	(E2141)	
4	One-Sided	Bolt is opeated by turn-piece from inside
		only.
6	One-Sided w/	Bolt is opeated by turn-piece from inside
	Cover	only. Outside with cover plate only.

(Not Scaled)



### **HOW TO ORDER**



FD3 Series

M - Lifetime Polished Brass

### **FINISH AVAILABILITY**

Pamex Code	0	2	6	7	8	9	С	К	Р	М
US Code	10B	26	32D	3	5	19	15A	11P	15	L03
BHMA code	613	625	630	605	609	622	620		619	505
FD2 Series	•	•	•	•	•	•	•	•	•	•
FD3 Series	•	•	•	•	•	•	•	•	•	•



## **Residential Locks F-14**

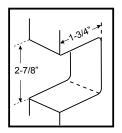
05/15

# **Sliding Door Locks**



#### **FF1 Series**

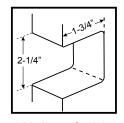
Notching Dimensions



**PF1 Series** 



Notching Dimensions



(Kwikset Style)



# **Sliding Door Locks**

### **FEATURES & OPTIONS**

#### Door Prep. FF1 Series Door Notching: 1-3/4" D. x 2-7/8" H From Bore: 1" Hole and 1/2" Deep PF1 Series Door Notching: 1-3/4" D. x 2-1/4" H From Bore: 1" Hole and 1/2" Deep

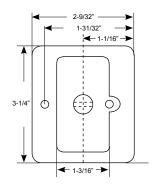
#### Door Thickness FF1 Series Fits 1-5/16" to 1-3/4" standard PF1 Series Fits 1-5/16" to 1-9/16" standard (extension kit available for 1-3/4" to 2-1/4" door)

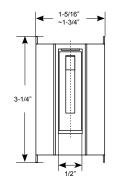
**Bolt** 5-16" hook on Privacy only

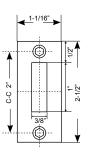
Handing Non-Handed

ANSI/BHMA A 156.2 Grade 3

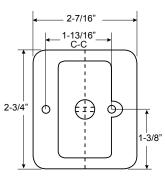
### **FF1 Series**

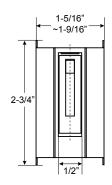


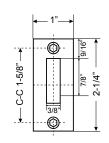




### **PF1 Series**





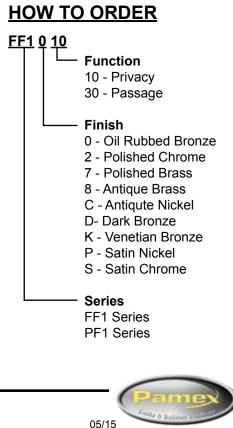


### **FUNCTIONS**

Code	Function	Description
10	Privacy (F76)	Both sides locked or unlocked by turn-
		piece inside. Outside unlocked by a coin or
		screwdriver.
30	Passage (F75)	Both sides always free.
-		<b>3</b>

### FINISH AVAILABILITY

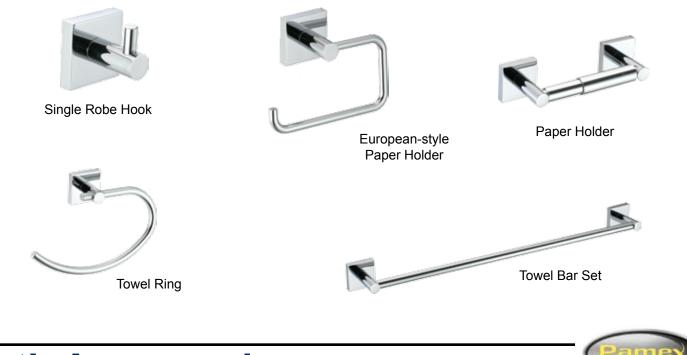
Pamex Code	0	2	7	8	С	D	К	Р	S
US Code	10B	26	3	5	15A	12P	11P	15	26D
BHMA code	613	625	605	609	620	716		619	626
FF1 Series	•	•	•	•	•		•	•	•
PF1 Series		•	•	٠	•	•		•	



### **SOLANO COLLECTION**



### VINA COLLECTION



05/15

### **EUREKA COLLECTION**



Double Robe Hook



European-style Paper Holder



Paper Holder



**Towel Ring** 



Tumbler Holder



Soap Dish



05/15

Towel Bar Set

### LA QUINTA COLLECTION



### **CHARLESTON COLLECTION**



### VENTURA COLLECTION



## Bath Accessories G-3

05/15

### **CARMEL COLLECTION**



Double Robe Hook



European-style Paper Holder



Paper Holder



Towel Ring



Tumbler Holder



Soap Dish



### **SEAL BEACH COLLECTION**



Single Robe Hook



Towel Ring



European-style Paper Holder







Paper Holder



Towel Bar Set



## Bath Accessories G-4

Toothbrush /

**Tumbler Holder** 

### **ESTES COLLECTION**



### **CAMPBELL COLLECTION**



05/15

### **CORONA COLLECTION**



Double Robe Hook



Paper Holder



**Towel Ring** 



Toothbrush / Tumbler Holder





05/15

### **EDISON COLLECTION**



# **Hospitality Accessories**

Picture	ltem	Size / Description	ltem #	Finish
	Towel Shelf	18" Bar Semi Concealed Surface Mount 20-12" W x 8-1/2" H x 9-1/2" D	BTSCP-1318	US26
	with Bar	24" Bar Semi Concealed Surface Mount 26-12" W x 8-1/2" H x 9-1/2" D	BTSCP-1324	0020
	Recessed Extra Paper Holder	Recessed Mount Application 6" Spring Loaded Plastic Roller Projection: 2-3/4" Wall Opening: 5-1/4" x 5-1/4" Recessed Depth: 4" Overall Size: 6-3/8" x 6-3/8"	BC3CP-44	US26
	Twin Recessed Paper Holder	Recessed Mount Application 6" Spring Loaded Plastic Roller Projection: 1-1/8" Wall Opening: 11" x 5" Recessed Depth: 1-3/4" Overall Size: 12-1/4" x 6-1/8"	BC3CP-44D	US26
	Surface Mount Twin Paper Holder	Surface Mount Application 6" Spring Loaded Plastic Roller Projection: 3" Overall Size: 13" x 2-1/4"	BC3CP-41D	US26
-	Recessed Tissue Dispenser	Recessed Mount Application Steel Face Plate, 22 Gauge Projection: 1/4" Wall Opening: 10-11/16" x 4-7/8" Recessed Depth: 2-3/8" Overall Size: 11-13/16" x 6"	BTDCP-47	US26
0	Retractable Clothes Line	Surface Mount Application 7' Nylon Cord 3-5/8" Diameter x 1-1/8"	BCLCP-72	US26

# **Grab Bar**

Picture	Item	Size / Description	Item #	Finish
6	Stainless Steel Grab Bar Exposed Screw	Available Sizes: 12", 18", 24", 30", 36", 42", 48" 18", 24", 36", 42" only for Peened Grab Bar Type 304 Satin Stainless Steel Bar w/ .050" Wall Thickness (18 Gauge)	BGBSS-12_E	US32D
6	Stainless Steel Grab Bar Concealed Screw	Mounting Flanges w/ .073" Wall Thickness (14 Gauge) 1-1/2" Diameter Tube Bar 3" Diameter Flanges w/ 3 Hole Mounts 1-1/2" Wall Clearance on All Bars to Meet ADA Requirements	BGBSS-12_C	US32D
2	Stainless Steel Peened Grab Bar Concealed Screw	Tested to Withstand 250 lbs. Pull/Push When Properly Installed "Snap and Twist" Concealed Flange Covers	BGBSS-12_P	US32D
	Swing Up Grab Bar	Type 304 Satin Steel Bar w/ .050" Wall Thickness (18 Gauge) 1-1/4" Diameter Tube Bar Down Dimension: 3-1/16" W x 10-3/16" H Base Plate: 3-1/16" W x 10-3/16" H Back Plate: 3/16" Thickness Operates w/ Less Than 5 Pounds of Force 300 lbs Weight Limit	BGBSS- 1430SWP	US32D





# **Curved Shower Rod**

ltem	Size / Description	Item #	Finish
Curved Shower Rod	<b>Available in 5 or 6 ft.</b> 25% More Showering Space. Eliminates Elbow-Cling Eite Standard (Oval Bath Tub and Standard Shower Curtain	BSRCP-552 (5 ft. Rod)	- US26 - US15
	Fits Standard / Oval Bath Tub and Standard Shower Curtain Prevents Water Leakage at the Corners Easily Cut Down to Custom Size <u>Rod</u> 1" Dia. Stainless Steel Rod <u>Flange Set</u> Durable Zinc Die-Cast Swivel Brackets	BSRCP-652 (6 ft. Rod)	
(Crescent Rod)		BSRSN-552 (5 ft. Rod)	
	Chrome Plated Flanges Overall Size: 2-1/2" W x 2" H	BSRSN-652 (6 ft. Rod)	
6		BSRCP-573	
	Available in 5 or 6 ft.	(5 ft. Rod) BSRCP-673	- US26 - US15 - US12P
	25% More Showering Space. Eliminates Elbow-Cling Fits Standard / Oval Bath Tub and Standard Shower Curtain Prevents Water Leakage at the Corners <b>Rod</b> 1" Dia. Stainless Steel Rod <b>Elange Set</b> Durable Stainless Steel Brackets Overall Size: 3" W x 1-1/2" H	(6 ft. Rod) BSRSN-573	
Spacious Shower Rod		(5 ft. Rod) BSRSN-673 (6 ft. Rod)	
		BSRDB-573 (5 ft. Rod)	
		BSRDB-673 (6 ft. Rod)	
¢.			



# Shower Rod

Picture	Item	Size / Description	Item #	Finish
3	1" Dia. Rod & ABS	<b>Available in 5 or 6 ft.</b> <u>Rod</u> Material: Bright Aluminum Wall Thickness: .025" (22 Gauge)	BSRCP-511 (5 ft. Rod)	- US26
and the second s	Adj. Flange Set	Material: Chrome Plated ABS Plastic Base / Wall Thickness: .078" / .062"	BSRCP-611 (6 ft. Rod)	
		Available in 5 or 6 ft.	BSRCP-521 (5 ft. Rod)	- US26
3	1" Dia. Rod & Zinc	<b>Rod</b> Material: Bright Aluminum Wall Thickness: .025" (22 Gauge)	BSRCP-621 (6 ft. Rod)	0826
	Adj. Flange Set	<u>Flange Set</u> Material: Chrome Plated Zinc Die-Cast	BSRDB-521 (5 ft. Rod)	- US12P
		Base / Wall Thickness: .078" / .062"	BSRDB-621 (6 ft. Rod)	
1	1" Dia. Rod & Zinc. Exposed Flange Set	Available in 5 or 6 ft. <u>Rod</u> Material: Bright Aluminum Wall Thickness: .025" (22 Gauge) <u>Flange Set</u> Material: Zinc Die-Cast Base Thickness: .062"	BSRCP-531 (5 ft. Rod)	- US26
			BSRCP-631 (6 ft. Rod)	
8	1" Dia. Rod & Stainless Steel Flange Set	Available in 5 or 6 ft. <u>Rod</u> Material: Bright Aluminum Wall Thickness: .025" (22 Gauge) <u>Flange Set</u> Material: Stainless Steel Concealed Screw Surface Mount	BSRCP-541 (5 ft. Rod)	- US26
			BSRCP-641 (6 ft. Rod)	
8	1" Dia. Rod &	<b>Available in 5 or 6 ft.</b> <u>Rod</u> Material: Stainless Steel Wall Thickness: .025" (22 Gauge)	BSRSS-541 (5 ft. Rod)	– US32D
	Stainless Steel Flange Set	Mair Mickness025 (22 Gauge) <u>Flange Set</u> Material: Stainless Steel Concealed Screw Surface Mount	BSRSS-641 (6 ft. Rod)	



## **Recessed Fixtrue**

Picture	Item	Size / Description	ltem #	Finish
	Shallow Recessed Paper Holder	6" Spring Loaded Plastic Roller Projection: 1-11/16" Recessed Depth: 1" Wall Opening: 5-1/8" x 5-1/8" Overall Size: 6" x 6"	BC2CP-43	US26
	Deep Recessed	6" Spring Loaded Plastic Roller Projection: 1-11/16" Recessed Depth: 1-5/8" Wall Opening: 5-1/8" x 5-1/8" Overall Size: 6-1/8" x 6-1/8"	BC2CP-44	US26
	Paper Holder		BC2SS-44	US32D
	Shallow Recessed Soap Holder & Grab	Projection: 1-3/8" Recessed Depth: 1" Wall Opening: 5-1/8" x 5-1/8" Overall Size: 6" x 6"	BC2CP-63	US26
	Deep Recessed Soap Holder & Grab	Projection: 1-3/8" Recessed Depth: 1-5/8" Wall Opening: 5-1/4" x 5-1/4" Overall Size: 6-1/8" x 6-1/8"	BC2CP-64	US26





- Apartments •
- Condominiums •
- Student Housing
  - Senior Living
- Commercial Buildings
  - Single Family Homes •



4680 Vinita Court, Chino, CA 91710 Tel: (909) 606-4168 (800) 621-6869 • Fax: (909) 606-4358 (800) 838-8307 E-mail: sales@pamexinc.com • Website: www.pamexinc.com

