18" x 5/8" Towel Bar (round bar)

Model: BS9-15818

Features

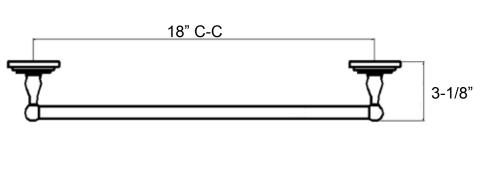
- Concealed Surface Mount Application
- Provided with
 - o Mounting Plate: 2-1/4" x 1"
 - o Plastic Anchors x 4
 - Steel Phillips Head Screws #8 x 1-1/4
- Projection: 3-1/8" from Mounting Surface "
- Overall Size: 20-5/8" x 2-11/16"

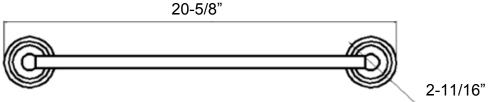




Available Finish

- □ Chrome □ Satin Nickel
- □ Polished Brass
 □ Nickel / Brass
- □ Chrome / Brass





24" x 5/8" Towel Bar (round bar)

Model: BS9-15824

Features

Concealed Surface Mount Application

Provided with

o Mounting Plate: 2-1/4" x 1"

o Plastic Anchors x 4

o Steel Phillips Head Screws #8 x 1-1/4"

Projection: 3-1/8" from Mounting Surface

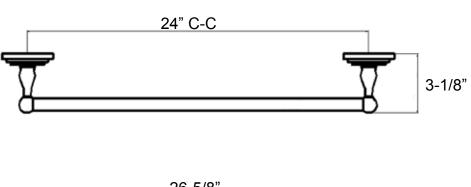
Overall Size: 26-5/8" x 2-11/16"

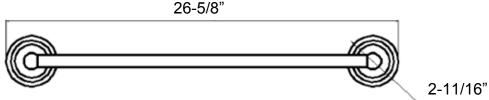




Available Finish

- ☐ Chrome ☐ Satin Nickel
- □ Polished Brass
 □ Nickel / Brass
- □ Chrome / Brass





30" x 5/8" Towel Bar (round bar)

Model: BS9-15830

Features

Concealed Surface Mount Application

Provided with

o Mounting Plate: 2-1/4" x 1"

o Plastic Anchors x 4

Steel Phillips Head Screws #8 x 1-1/4"

Projection: 3-1/8" from Mounting Surface

Overall Size: 32-5/8" x 2-11/16"





Available Finish

- ☐ Chrome ☐ Satin Nickel
- □ Polished Brass □ Nickel / Brass
- □ Chrome / Brass

