EPIDEMIOLOGIC DATA:

All data are preliminary and may change as more reports are received.

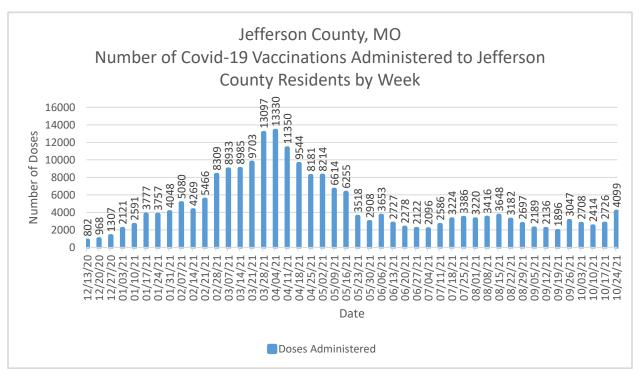
Table 1. Covid-19 Vaccination Status and Percent Immunized for Jefferson County Residents, Jefferson County, Missouri

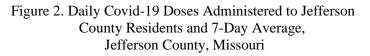
	<u>Total</u>	Percentage of
Vaccination Status	Doses	Total Population
First Dose Completed	110,622	49.15%
Full Series Completed	98,841	43.91%

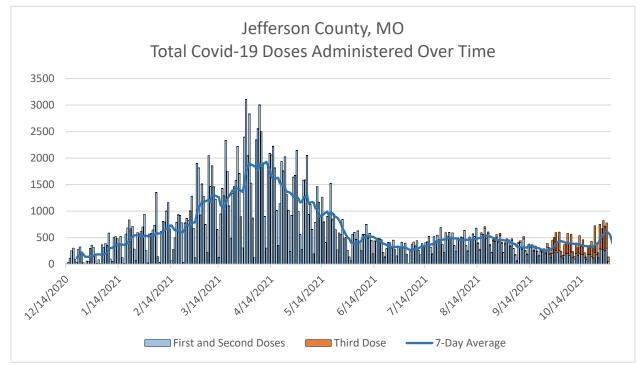
Table 2. Covid-19 Vaccination Status and Percent Immunized for Jefferson County Residents by Age Group, Jefferson County, Missouri

	First Dose	Full Series		Percent First	Percent Full
Age Group	Completed	Completed	Population	Dose Completed	Series Completed
0-9	0	0	27,222	0.00%	0.00%
10-19	9349	8207	29,047	32.19%	28.25%
20-29	11224	9709	25,967	43.22%	37.39%
30-39	14560	12815	30,233	48.16%	42.39%
40-49	15181	13366	28,999	52.35%	46.09%
50-59	18938	17040	32,787	57.76%	51.97%
60-69	21617	19790	28,387	76.15%	69.72%
70-79	13753	12468	15,664	87.80%	79.60%
80+	5993	5444	6,775	88.46%	80.35%
Total	110615	98839			
18-64	73976	65617	138,554	53.39%	47.36%
65+	29895	27237	34,995	85.43%	77.83%

Figure 1. Covid-19 Vaccinations Administered to Jefferson County Residents by Week, Jefferson County, Missouri







Covid-19 Vaccine Breakthrough Cases*, Jefferson County, Missouri

- 98,841 Jefferson County Residents have been fully vaccinated against COVID-19 as of November 1, 2021.
- During Week 43, 348 new COVID-19 cases were reported. Of these 348 new cases, **71.01%** were unvaccinated and 22.99% were vaccinated (breakthrough cases).

*CDC defines a breakthrough case as a U.S. resident who has SARS-CoV-2 RNA or antigen detected on a respiratory specimen collected ≥14 days after completing the primary series of an FDA-authorized COVID-19 vaccine.