



#### WATERLOO IS ONE OF TWO FLOATING BATHROOMS AND PUMP OUT FACILITIES. WE ALSO HAVE MISS LA PEW A PUMP OUT BOAT, AN ELECTRIC PORTABLE PUMP OUT UNIT AND AN IN DOCK PUMP OUT SYSTEM



# F-DOCK WAS THE FIRST DOCK TO BE COMPLETED.



# FIBERGLASS GRATING ON ALL DOCKS



# THE PUMP OUT BUILDING FOR THE IN DOCK PUMP OUT SYSTEM




# ONE OF TWO MOTORS FOR THE IN DOCK PUMP OUT SYSTEM




#### B-DOCK UNDER CONSTRUCTION USING ALL ALUMINUM FRAMING




#### **E-DOCK**




#### IN DOCK PUMP OUT STAND PIPE



# POWER PEDESTAL 30 & 50 AMP



#### FIRE EXTINGUISHER PEDESTALS



# NEW SUB STATION



### **E-DOCK COMPLETED**



# TIM, USING MS. NUG & ONE OF THE ELECTRIC CARTS



## THE EXPEDITER



### OUTGOING PORT MANAGER



