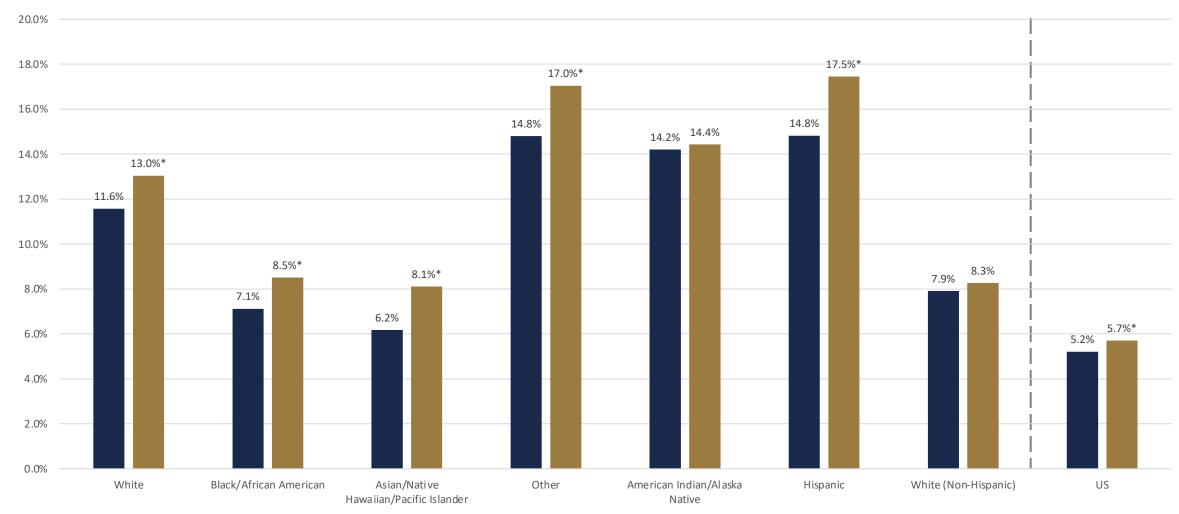
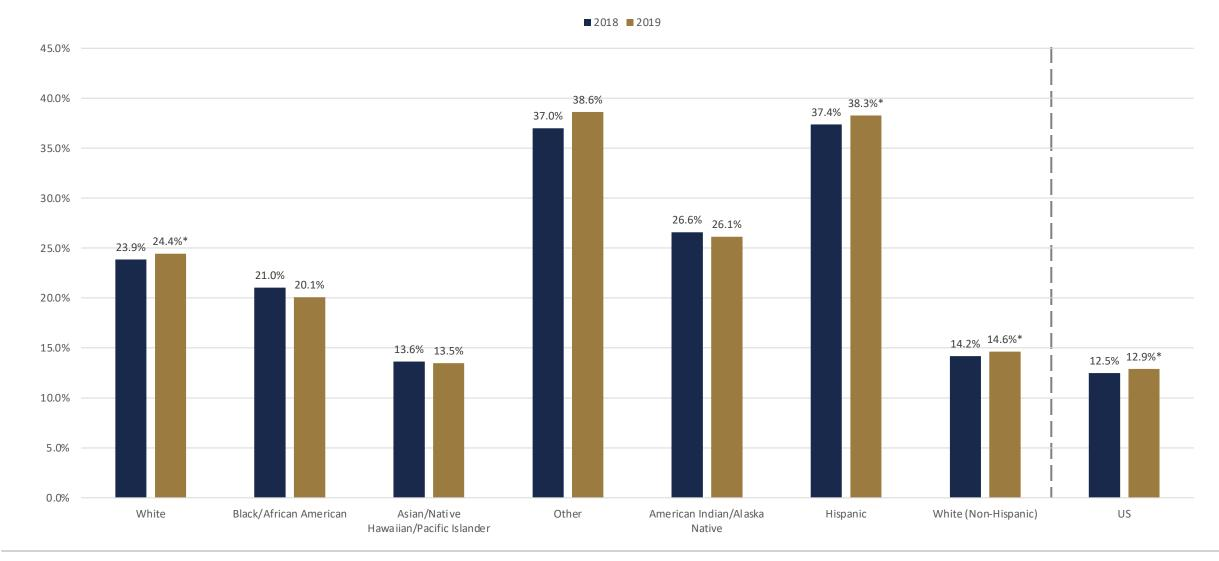
Rate of Uninsured Children in Texas by Race/Ethnicity, 2018-2019





Georgetown University Health Policy Institute CENTER FOR CHILDREN AND FAMILIES Source: Georgetown University Center for Children and Families analysis of the U.S. Census Bureau American Community Survey (ACS) Table C27001A-I, 2018-2019 Health Insurance Historical Tables. *Change is significant at the 90% confidence level relative to the prior year indicated. Children defined as under 19 years of age.

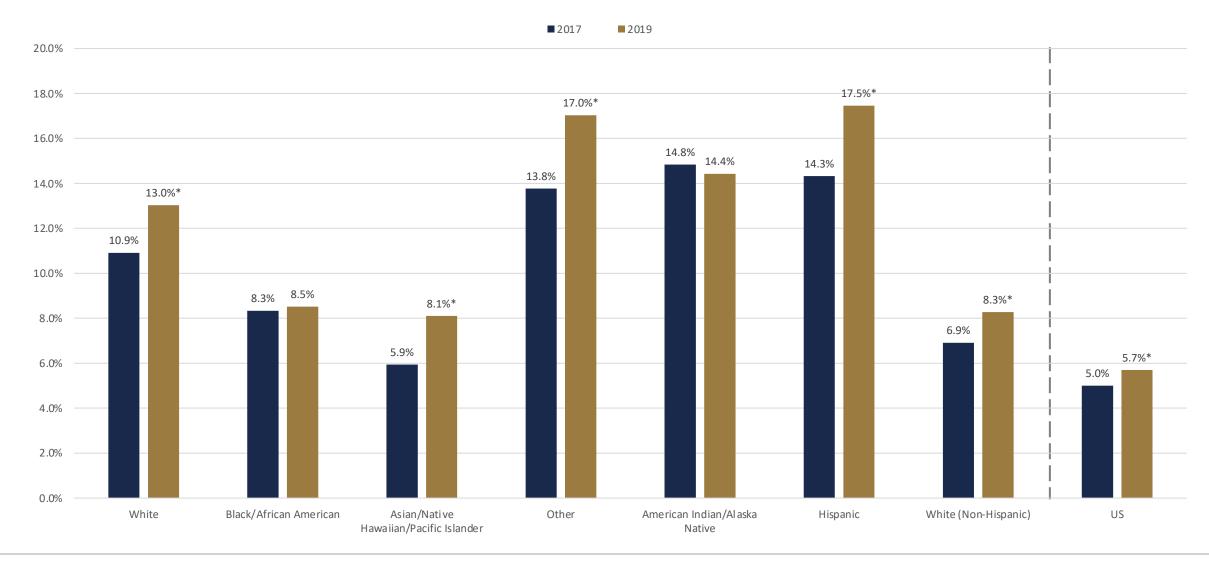
Rate of Uninsured Non-elderly Adults in Texas by Race/Ethnicity, 2018-2019





Source: Georgetown University Center for Children and Families analysis of the U.S. Census Bureau American Community Survey (ACS) Table C27001A-I, 2018-2019 Health Insurance Historical Tables. *Change is significant at the 90% confidence level relative to the prior year indicated. Non-elderly adults defined as individuals between the ages 19-64.

Rate of Uninsured Children in Texas by Race/Ethnicity, 2017-2019

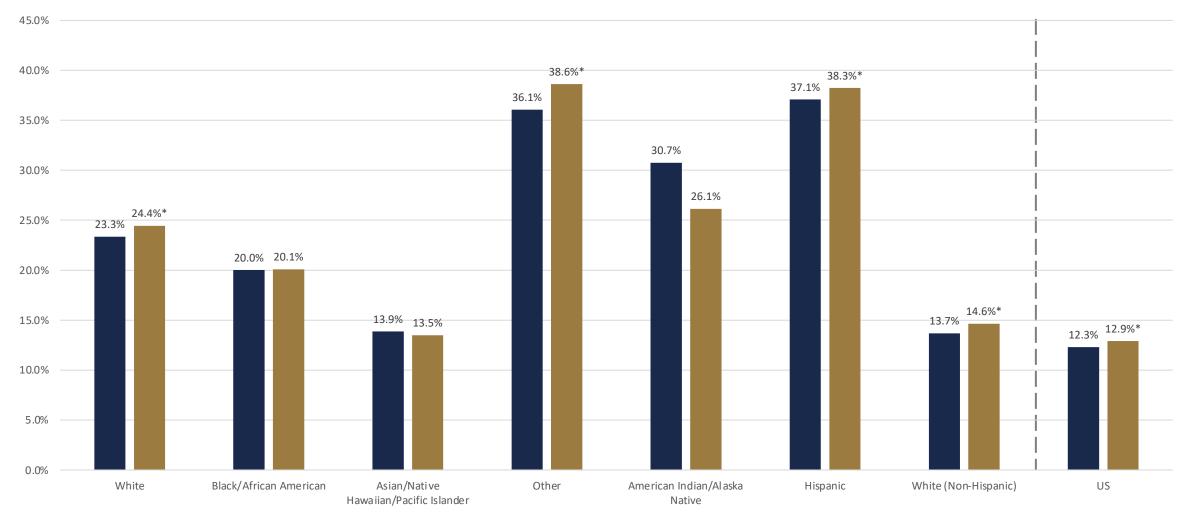




Source: Georgetown University Center for Children and Families analysis of the U.S. Census Bureau American Community Survey (ACS) Table C27001A-I, 2017-2019 Health Insurance Historical Tables. *Change is significant at the 90% confidence level relative to the prior year indicated. Children defined as under 19 years of age.

Rate of Uninsured Non-elderly Adults in Texas by Race/Ethnicity, 2017-2019

2017 2019





Source: Georgetown University Center for Children and Families analysis of the U.S. Census Bureau American Community Survey (ACS) Table C27001A-I, 2017-2019 Health Insurance Historical Tables. *Change is significant at the 90% confidence level relative to the prior year indicated. Non-elderly adults defined as individuals between the ages 19-64.