

Putting your Garden to Bed

WSU COWLITZ COUNTY MASTER GARDENERS



Master Gardener Program



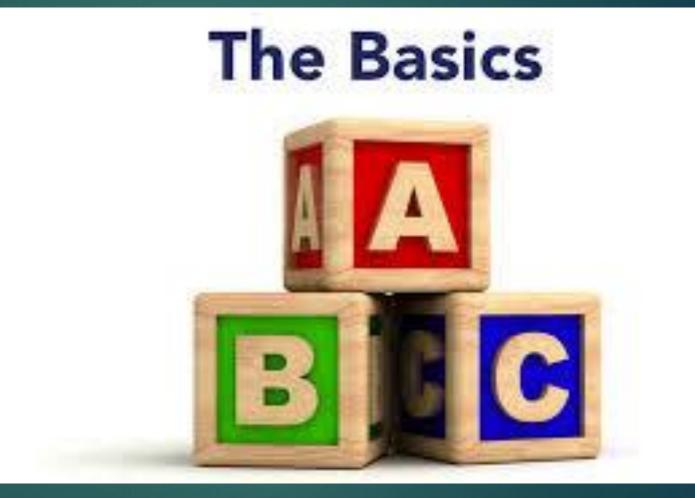


3

The goal of this workshop is to help the novice gardener succeed in winterizing their garden for next season.

The Basics on Preparing Your Garden for Next Year:

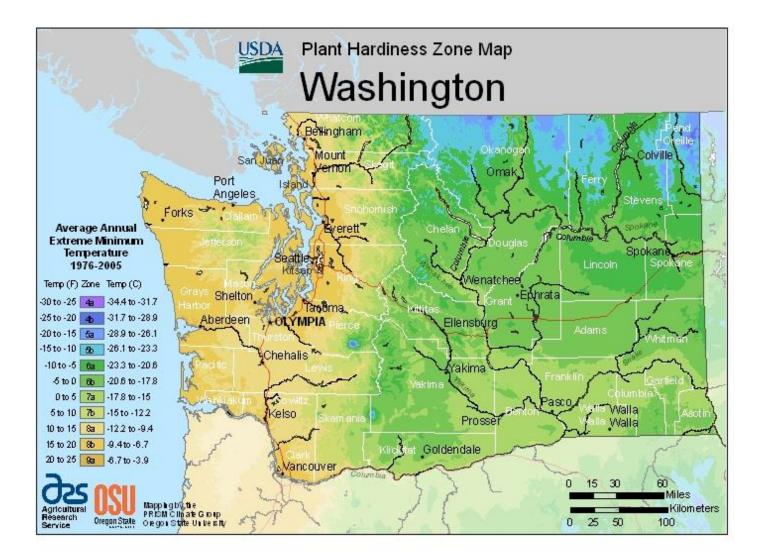
Planning.
Removing.
Soil.
Tending.
Pruning.
Tools.



4

It's all about timing –

no matter what you decide to plant



Average 1st killing frost: 23 OCTOBER 2020

Average last killing frost: 9 MAY 2021

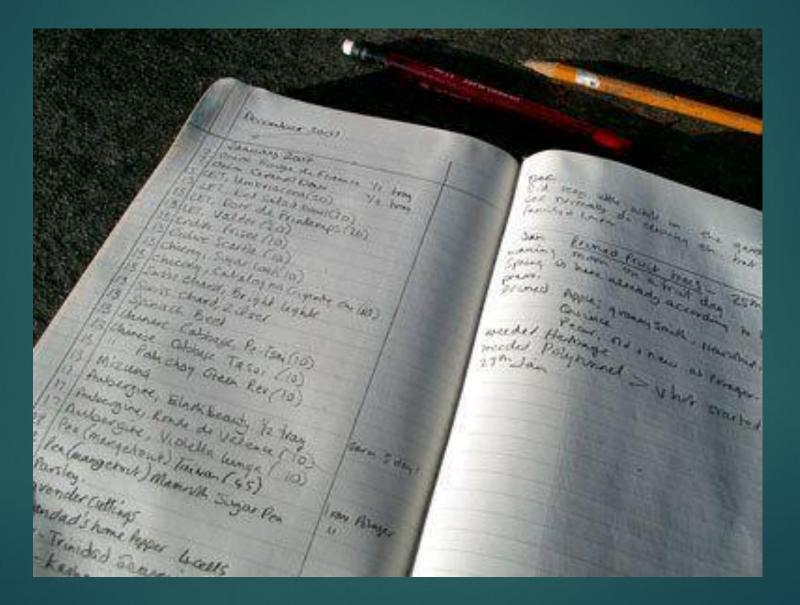


It all Starts with a Plan . . .

- ▶ When to start?
- What to do with the produce or the produce left?
- ► How to winterize the garden?
- What to do with the remaining plants and leaves?
- How much work are you willing to put in?
- How to prepare the soil for winter?
- What to do with the tools?



Keep a Record -



Removing Expended Plants and Mow Low!



Survey Question: Do you want to cut the plant off at ground level or remove the whole plant?

A Great Garden Starts with Great Soil:





- Compost Compost Compost!
- Organic matter Worked in early & often ...
 - Improves soil structure.
 - ▶ Improves drainage as well as water retention.
 - Improves soil tilth.
 - Reduces fertilizer requirements up to 50%.
 - Enhances microbial activity & suppresses pathogens.
 - Accelerates the breakdown of pesticides & other synthetic compounds.

Soil Amendments:

- While annual soil amendments may be necessary, they are not a substitute for healthy soil ... Compost – Compost - Compost!
- Manure Must be well composted and must be vegetarian, <u>not</u> meat eater manure!
- Cover Crops:
 - ▶ Weed suppression, erosion control, reduces surface crusting, breaks up hardpan.
 - Green manure, nitrogen fixing: Red Clover, Annual Ryegrass, Fava Beans, etc. check out cover crops at Territorial Seeds.

Lime

- Provides calcium over the long term, neutralizes acidic soils
- Alternative: Bone Meal.

Survey Question: Do you want to add fertilizer to your garden beds after tear down?



Soil Amendments:

- Fertilizer Inorganic (Synthetic) and Organic are not recommended in gardens during the fall but great for lawns around Thanksgiving.
 - Fertilizer is most effective when used on plants at their peak growing cycle.
 - Excessive nutrients will not be utilized (unless you are winter gardening) and could leach into the water tables.

Tending:



Covering Garden Beds!





Commonly Used Cover Crops:

 Varieties.
 Type & growth characteristics.

✓ Seeding rate:

✓ Pounds per 1,000 square feet.



Annual rye 2 - 3 lbs.



Buckwheat 2 lbs



Crimson clover 1 - 2 lbs.

Pruning:



PRUNING TRAINING



THE DEFINITIVE GUIDE TO PRUNING TREES, SHRUBS, AND CLIMBERS

> CHRISTOPHER BRICKELI & DAVID JOYCE



Tool Sharpening and Stowage. Sep. 15, noon: How to Sharpen Tools.





Tools and Stowage:

- Water hoses drain and store.
- ▶ Water lines shut down and drain if necessary.
- Irrigation systems breakdown, drain and store.
- Lawn Mowers sharpen blades, scrape away all built up grass, grease bearings, and change oil.
- Loppers sharpen and lubricate.
- Pruners sharpen and lubricate.
- Chain saws sharpen, lubricate, clean-up and store.
- Cages, trellising devices remove and store.

How I Put my Garden to Bed:

- Remove all my garden vegetables and put into my compost pile.
- Store all my cages, bird netting and bean poles.
- Remove and drain all irrigation systems and water hoses.
- ▶ Lime my raised beds.
- Add my compost.
- Cover my beds with mulched and cut leaves/grass mixture.
- Tarp my beds and keep them covered until spring prior to planting.
- ▶ Turn-off and drain my water to the garden. I have frost free hydrants but I still turn-off water.
- Blow out my water line to the greenhouse.
- Sharpen all tools and conduct maintenance on all equipment (rototiller, all yard machinery, chain saws, chipper, tractor).

Summary:

- ► Planning.
- ► Removing.
- ► Soil.
- ► Tending.
- ▶ Pruning.
- ► Tools.







<u>https://www.canr.msu.edu/news/four_easy_steps_to_put_your</u> <u>school_garden_to_bed</u>

https://s3.wp.wsu.edu/uploads/sites/2051/2017/09/Time-to-Put-the-Yard-and-Garden-to-Bed-for-the-Winter.pdf

https://pubs.extension.wsu.edu/home-lawns



Presented by the WSU Cowlitz County Master Gardeners

WSU Extension of Cowlitz County 1946 3rd Ave Longview, WA 98632

(360) 577- 3014

M - F, 9 a.m. - 12:30 p.m.

CLOSED TO THE PUBLIC

https://www.cowlitzcomg.com/

WSU Extension programs and employment are available to all without discrimination. Evidence of noncompliance should be reported to your local WSU Extension office.

24 Interested in becoming a Master Gardener? We'd love to have you join us! Visit: https://extension.wsu.edu/cowlitz/mg/projects/ Or https://www.cowlitzcomg.com/partners or contact Gary Fredricks at WSU Extension Cowlitz County Email: garyf@wsu.edu Phone: (360) 577- 3014 ext 3