

Sliding Wardrobe and Interior Storage Solutions





	The Simplicity Range
	Our Interior Storage Solutions
28 - 29	Our Range of Finishes
30 - 31	The Simplicity Frame Options
	Exterior and Interior Dimensions and Specifications
	Simplicity Door Designs
	Product Guarantee



































Interior Storage Solutions













Globaldoors











Two Door Systems Interior Options

Our interior combinations are designed to work perfectly with two door systems ranging from 900mm to 2400mm

Interior Kit 06 - 8 Drawers



Width 1800mm-2400mm

Contents

2 x Interior Kit 02 8 x Drawers

1 x High Shelf Kit

Width 1800mm-2400mm

2 x Interior Kit 02

1 x High Shelf Kit

Contents

8 x Drawers

Interior Kit 06 - 4 Drawers



Width 1800mm-2400mm

Contents

2 x Interior Kit 02

4 x Drawers

1 x High Shelf Kit

Interior Kit 06



Width 1800mm-2400mm

Contents

2 x Interior Kit 02 1 x High Shelf Kit

Interior Kit 07 - 8 Drawers





Width 1800mm-2400mm

Contents

2 x Interior Kit 02

4 x Drawers

1 x High Shelf Kit





Width 1800mm-2400mm

Contents

2 x Interior Kit 02

1 x High Shelf Kit

Globaldoors

Interior Kit 05 - 4 Drawers



Width 1200mm-2400mm

Contents

- 1 x Interior Kit 02
- 4 x Drawers
- 1 x High Shelf Kit

Interior Kit 05 - 2 Drawers



Width 1200mm-2400mm

Contents

- 1 x Interior Kit 02
- 2 x Drawers
- 1 x High Shelf Kit

Interior Kit 05



Width 1200mm-2400mm

Contents

- 1 x Interior Kit 02
- 1 x High Shelf Kit

Interior Kit 04



Width 900mm-1200mm

Contents

- 1 x Interior Kit 01
- 1 x High Shelf Kit

Essential Interior Kit 02



Width 1200mm-2400mm

Contents

- 2 x Essential Interior Kit 1400mm
- 1 x High Shelf Kit
- 1 X Vertical Panel (2070mm)

Essential Interior Kit 01



Width 900mm-1200mm

Contents

2 x Essential Interior Kit 1400mm

Three Door Systems Interior Options

Our interior combinations are designed to work perfectly with three door systems ranging from 1800mm to 3600mm

Interior Kit 11 - 4 Drawers

Interior Kit 11 - 8 Drawers

Interior Kit 11



Width 1800mm-3600mm



Width 1800mm-3600mm



Width 1800mm-3600mm

Contents

- 2 x Interior Kit 02
- 1 x Vertical Panel (2070mm)
- 8 x Drawers
- 2 x High Shelf Kit

Contents

- 2 x Interior Kit 02
- 1 x Vertical Panel (2070mm)
- 4 x Drawers
- 2 x High Shelf Kit

Contents

- 2 x Interior Kit 02
- 1 x Vertical Panel (2070mm)
- 2 x High Shelf Kit

Interior Kit 12 - 8 Drawers



Width 1800mm-3600mm

Interior Kit 12 - 4 Drawers



Width 1800mm-3600mm

Interior Kit 12



Width 1800mm-3600mm

Contents

- 2 x Interior Kit 02
- 1 x Vertical Panel (2070mm)
- 8 x Drawers
- 2 x High Shelf Kit

Contents

- 2 x Interior Kit 02
- 1 x Vertical Panel (2070mm)
- 4 x Drawers
- 2 x High Shelf Kit

- 2 x Interior Kit 02
- 1 x Vertical Panel (2070mm)
- 2 x High Shelf Kit

Globaldoors

Interior Kit 05 - 4 Drawers



Width 1800mm-2400mm

Contents

- 1 x Interior Kit 02
- 4 x Drawers
- 1 x High Shelf Kit

Interior Kit 05 - 2 Drawers



Width 1800mm-2400mm

Contents

- 1 x Interior Kit 02
- 2 x Drawers
- 1 x High Shelf Kit

Interior Kit 05



Width 1800mm-2400mm

Contents

- 1 x Interior Kit 02
- 1 x High Shelf Kit

Essential Interior Kit 03



Width 1200mm-2800mm

- 3x Essential Interior Kit 1400mm 2x Vertical Panel (2070mm)
- 1 x High Shelf Kit

Four and Five Door Simplicity Systems Interior Options

Our interior combinations are designed to work perfectly with four door systems ranging from 2400mm to 4800mm

Interior Kit 19 - 8 Drawers

Interior Kit 19 - 4 Drawers

Interior Kit 19



Width 2400mm-4800mm



Width 2400mm-4800mm



Width 2400mm-4800mm

Contents

- 2 x Interior Kit 02
- 1 x Vertical Panel (2070mm)
- 8 x Drawers
- 2 x High Shelf Kit

Contents

- 2 x Interior Kit 02
- 1 x Vertical Panel (2070mm)
- 4 x Drawers
- 2 x High Shelf Kit

Contents

- 2 x Interior Kit 02
- 1 x Vertical Panel (2070mm)
- 2 x High Shelf Kit

Interior Kit 18 - 8 Drawers





Width 2400mm-4800mm

Interior Kit 18



Width 2400mm-4800mm

Contents

2 x Interior Kit 02

Width 2400mm-4800mm

- 1 x Vertical Panel (2070mm)
- 8 x Drawers
- 2 x High Shelf Kit

Contents

- 2 x Interior Kit 02
- 1 x Vertical Panel (2070mm)
- 4 x Drawers
- 2 x High Shelf Kit

- 2 x Interior Kit 02
- 1 x Vertical Panel (2070mm)
- 2 x High Shelf Kit

Globaldoors

Interior Kit 17 - 4 Drawers



Width 2400mm-4000mm

Contents

- 1 X Interior Kit 02
- 1 x Vertical Panel (2070mm)
- 1 x Essential Interior Kit 1400mm
- 4 x Drawers
- 2 x High Shelf Kit

Interior Kit 17 - 2 Drawers



Width 2400mm-4000mm

Contents

- 1 X Interior Kit 02
- 1 x Vertical Panel (2070mm)
- 1 x Essential Interior Kit 1400mm
- 2 x Drawers
- 2 x High Shelf Kit

Interior Kit 17



Width 2400mm-4000mm

Contents

- 1 X Interior Kit 02
- 1 x Vertical Panel (2070mm)
- 1 x Essential Interior Kit 1400mm
- 2 x High Shelf Kit

Interior Kit 16



Width 2400mm-3600mm

Contents

- 1 X Interior Kit 02
- 1 x Vertical Panel (2070mm)
- 2 x High Shelf Kit
- 1 x Hanging Rail kit

Essential Interior Kit 04



Width 2400mm-4800mm

Contents

- 4 x Essential Interior Kit 1400mm
- 3 x Vertical Panel
- 2 x High Shelf Kit


Essential Interior Kit 05



Width 3000mm-6000mm


- 6 x Essential Interior Kit 1400mm
- 4 x Vertical Panel
- 2 x High Shelf Kit

Wood





Glass



Mirrors














S200 Frames



A201 Frame





A102 Frames



A301 Frames





Exterior and Interior Dimensions and Specifications

External outer framing components

Part	Length	Width	Thickness	Edging detail
End Panel	2800mm	640mm	18mm	Two long edges
Liner	2800mm or cut to width for kits	87mm	18mm	Two long edges
Floor panel	2800mm	640mm	18mm	Edged all around
Plinth	2800mm	100mm	18mm	Two long edges

External Kit contents	Options available in 1400mm and 2800mm
External Wall to Wall	2 x Liners 2800mm 2 x Liners cut to width 1 x Fixing Kit
External Wall to End Panel	1 x Liner 2800mm 1 x End Panel 2800mm 2 x Liners cut to width 1 x Fixing Kit
External End Panel to End Panel	2 x End Panels 2800mm 2 x Liners cut to width 1 x Fixing Kit
Floor Panel Kit	1 x Floor Panel 640mm x 2700mm 1 x Plinth 120mm x 2700mm 5 x plinth clips 10 x 80mm adjustable feet (-10mm +18mm)

External Wall to Wall



External Wall to End Panel



External End Panel to End Panel





Interior components

Part	Length	Width	Thickness	Edging detail and machining	
Vertical Panel	2070mm	450mm	18mm	Two long edges drilled for dowels	
Vertical Panel	1750mm	450mm	18mm	Two long edges drilled for dowels	
Shelf Panel	1600mm	450mm	18mm	Two long edges drilled for dowels	
Bearer	1600mm	87mm	18mm	Two long edges	
Short Bearer	430mm	87mm	18mm	One long edge One short edge	
Short Shelves	360mm	450mm	18mm	Two short edges drilled for cams	
Drawer Box Back	318mm	101mm	16mm	One long edge	
Drawer Box Base	390mm	341mm	16mm	No edging	
Drawer Front	394mm	173mm	18mm	Edged all four sides	
Drawer Handle		128mm Aluminium brushed silver wrap over handle			
Drawer Runners	400mm	Vertex soft close drawer runners			
Hanging Rail Kit Interior 01	1200mm	1 x Chrome oval hanging rail & two brackets			
Hanging Rail Kit Interior 02	1200mm	3 x Chrome oval hanging rail & six brackets			
Fixing Kits		Cam and Dowel M as required per kit	1ini fixings , wooder	dowels & screws	

Interior Dimensions & Specifications

Interior dimensions

Example shown Interior Kit 02 with High Shelf Kit with 2 Draw solution





Essential Interior Kit components

Part	Length	Width	Thickness	Edging detail	
Shelf panel	2800mm or cut to width for kits	450mm	18mm	Two long edges	
Long Bearer	2800mm or cut to width for kits	87mm	18mm	Two long edges	
Short Bearer	430mm	87mm	18mm	One long edge One short edge	
Vertical Panel 2070mm	2070mm	450mm	18mm	Two long edges	
Vertical panel 1750mm	1750mm	450mm	18mm	Two long edges	
Essential Interior Kit contents		Options available in 1400mm and 2800mm			
Essential Interior Kit		1 x shelf panel, 1 x long bearer, 2 x short bearers, 1 x hanging rail kit, 1 x hanging rail vertical support*, 1 x fixing kit			
Essential Interior Kit Plus		1 x shelf panel, 1 x long bearer, 2 x short bearers, 1 x hanging rail kit, 1 x vertical panel 1750mm*, 1 x fixing kit			
High Shelf Kit		1 x shelf panel 2800mm, 1 x long bearer, 2 x short bearers, 1 x fixing kit			

Essential Interior Kit 1400mm



Essential Interior Kit




Essential Interior Kit Plus



^{*} kits over 1400mm

Door Design Dimensions



Product Guarantee



General

The colours and finishes in both printed and online may vary from the actual products supplied, due to the reproduction of colours in printing or screen appearance.

The sizes of all products stated are subject to a small tolerance. All bedrooms are assumed to be well ventilated and of a dry non-humid environment. Product failures caused as a result of inadequate conditions are not covered by the terms of our guarantee and warranty.

The information contained on our website and in our printed literature is correct at the time of press. However, we reserve the right to alter materials and specifications in line with our continuing programme of product and service development.

General Guarantee Terms

Our general terms and guarantee are set out below. Please refer to individual product sections for specific conditions and guarantee terms.

General guarantee applies when:

- 1.0 The original invoice and a signed proof of delivery are available.
- 1.1 Products are installed correctly in accordance with our installations and are used under normal domestic circumstances.
- 1.2 In the event of a product failure within the guarantee period (from the date of purchase) Global Doors will supply a free of charge replacement for the failed item. If that part is no longer available, a nearest equivalent replacement will be supplied. Our guarantee is limited to the products supplied and does not cover any associated installation costs, consequential loss or damage claims.
- 1.3 The terms of this guarantee do not affect consumer's statutory rights.
- 1.4 Any guarantee is limited to the original purchaser, is non-transferable and does not cover the purchase of ex-display items.
- 1.5 To obtain replacement parts in accordance with the terms of this guarantee, please contact us.
- 1.6 Product guarantees may be invalidated through incorrect care and maintenance procedures. Please contact Global Doors Ltd. for further information on care and maintenance.
- 1.7 All electrical installations must be carried out by a suitably qualified electrician. The guarantee does not cover products incorrectly installed.

Bedroom Furniture and Fittings

All door profiles carry a 2 year guarantee, covering rusting, delamination and degradation.

All door rolling hardware will continue to operate as per the original specification use under a 2 year guarantee.

All mirror doors and glass doors, including panels will not delaminate, tarnish or degrade under their 2 year guarantee.

All MFC doors including panels will not warp or degrade and carry a 2 year guarantee

All MFC interior products will not warp or degrade and carry a 2 year guarantee.

All interior hardware and fixings will continue to operate as per the original specification use under a 2 year guarantee.

All lighting fixtures will continue to operate as per the original specification use under a 2 year guarantee.

Our Contact Details

Global Doors Ltd. - Unit Four, Roundwood Industrial Estate, Ossett, Wakefield, WF5 9SQ T: +44 (0)1924 283004 F: +44 (0)1924 264329 sales@globaldoorsltd.co.uk globaldoors.co.uk



Notes:

38



Your Global Doors Account Details

TO DOWNLOAD YOUR INSTALLATION & ASSEMBLY GUIDE USE OUR OR CODE BELOW



Use the camera on your smartphone and hover over this QR code, a link notification should pop up to access our Installation & Assembly Guides





Alternatively go to: https://globaldoors.co.uk/installation-assembly-guides

Browse the installation guides to find the one appropriate to your ordered product and click 'DOWNLOAD' to access the guide in PDF format.

39



www.globaldoors.co.uk

Colour accuracy cannot be guaranteed due to the printing process.

Please always request to view a Simplicity product sample before committing to a purchase