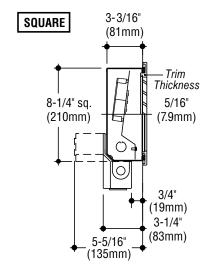
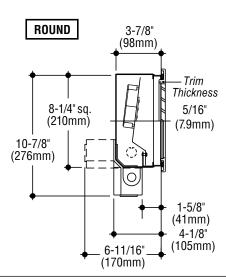
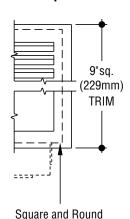
JOB NAME

CATALOG NUMBER

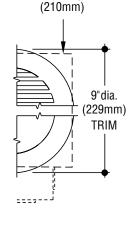




Faceplates



HOUSING 8-1/4"sq.



TYPE

Steplites L2100 SERIES

SPECIFICATIONS

Construction

- Fixture housing, suitable for concrete pour, is constructed from die-formed 16 gauge electro-galvanized steel and is coated with white polyester Faceplate is cast aluminum, coated with metallic aluminum polyester, and is gasketed and retained by stainless steel screws Diffuser is frosted tempered glass set in silicone sealant
- Reflector is constructed of die-formed white aluminum Optional junction box is cast aluminum with polyester coating 2100 Series is cETLus listed suitable for wet locations in any wall construction.

Electrical

• High performance LEDs are available in a variety of colors • Integral driver is standard universal voltage; optional 0-10v dimming driver available • Housing provided with 1/2" conduit knockout on each side suitable for 4 wire thru-wiring, 2 in and 2 out • Optional junction box allows 8 wire thru-wiring, 4 in and 4 out. Provided with one 1/2" tapped conduit entrance in the bottom and one 1/2" conduit entrance in each side.

Mounting

Housing has flanges with holes for mounting.

Catalog Numbers	Faceplate Faceplate			
Lamps	9" dia./Louver	9" dia./Non-Louver	9" sq./Louver	9" sq./Non-Louver
LED 9.45W, (1350 lm @ 3000°K)	L2100RW	L2100RGW	☐ L2100SW	L2100SGW

Lumens shown are source. Photometric data available for Steplites can be downloaded at: https://www.colelighting.com/photometrics

Options

Junction box: Bottom or back mounted as required for feed-thru. Add suffix __ -J.

Cast bronze faceplate: Satin finished, clear coated. Add suffix __ -B.

Tamperproof screws: Socket head faceplate screws. Add suffix __ -TP.

Alternate faceplate color: Black or white.

Add suffix __ -BLK or __ -WHT.

Opal glass diffuser: Tempered. Add suffix __ -OPL

Voltage: 277V LED Driver. Add suffix __ -277.

Emergency battery (4 Watt): Provides up to 90

minutes operation. Add suffix -EM.

Dimming: Universal voltage; 0-10V driver. Add suffix -DIM.

LED colors:

4000°K (1410 lm). Add suffix — -4K. Blue. Add suffix — -BLU.

Amber. Add suffix -AMB. Amber 590. (590 nm, FWC compliant).

Add suffix . -AMB/590.

How to Specify

- 1. Select catalog number with desired features.
- 2. Add suffixes for options required to meet job conditions.



C.W. Cole & Company, Inc. 2560 Rosemead Boulevard South El Monte, CA 91733-1593

Tel. (626) 443-2473 Fax (626) 443-9253 info@colelighting.com www.colelighting.com