OPENING SUMMER 2024





1 ACRE PAD REMAINING



For further information, contact: The Edwards Company 916.277.8120

Steve Edwards steve@theedwardsco.com Lic # 00977718

Andrea Sessions andrea@theedwardsco.com Lic # 01434048



SHELDON PLACE

SWC Stockton Blvd and Sheldon Rd Elk Grove, CA

1 AC PARCEL REMAINING JUNE 2024 DELIVERY



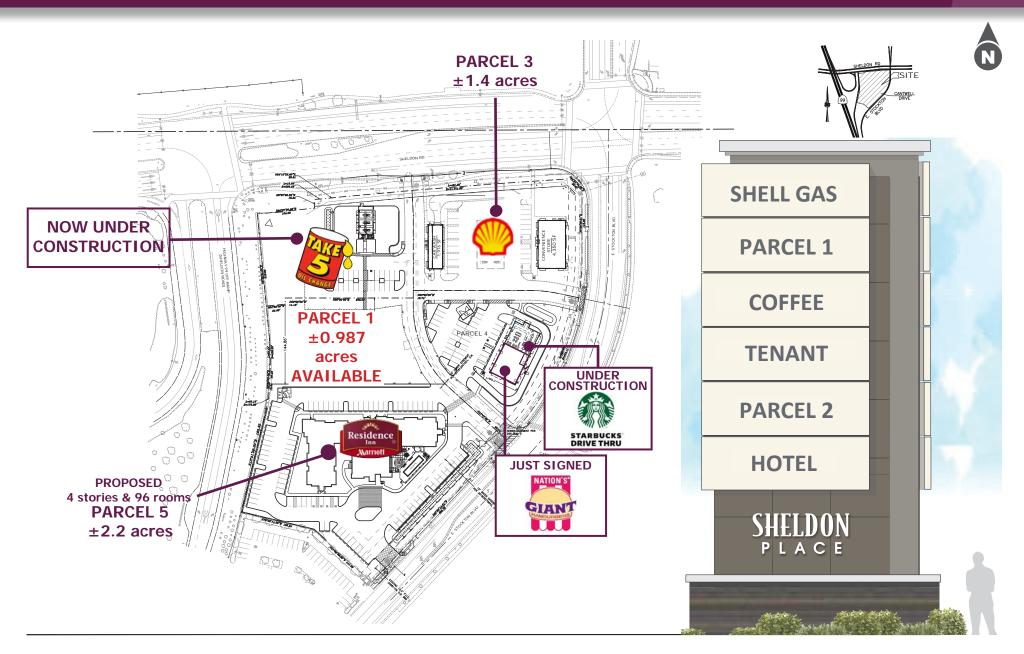
© 2024 The Edwards Company. All Rights Reserved. The information contained herein has been carefully compiled from sources considered reliable; however, we make no guarantee, warranty, or representation of its accuracy. You and your tax and legal advisors should conduct your own investigation of the property and transaction.

- Shell gas station is now open and exceeding sales projections!
- Starbucks Drive Thru and Take 5 Oil Now Under Construction!
- Nation's Giant Hamburgers Just Signed!
- Proposed Residence Inn Marriott Hotel with 4 stories and 96 rooms.
- The City of Elk Grove has a growing population of more than 171,000 residents with 53,618 households
- Elk Grove is one of eight most notable high-growth cities in the nation
- Top employers in Elk Grove are Sutter Health (6,026 employees), Elk Grove Unified School District (5,000 employees), and Apple (2,500 employees)
- The Apple Corporate Elk Grove headquarters continues to grow with 5,000 employees
- Site is located at the Highway
 99 Sheldon Road ramp



CONCEPTUAL SITE PLAN

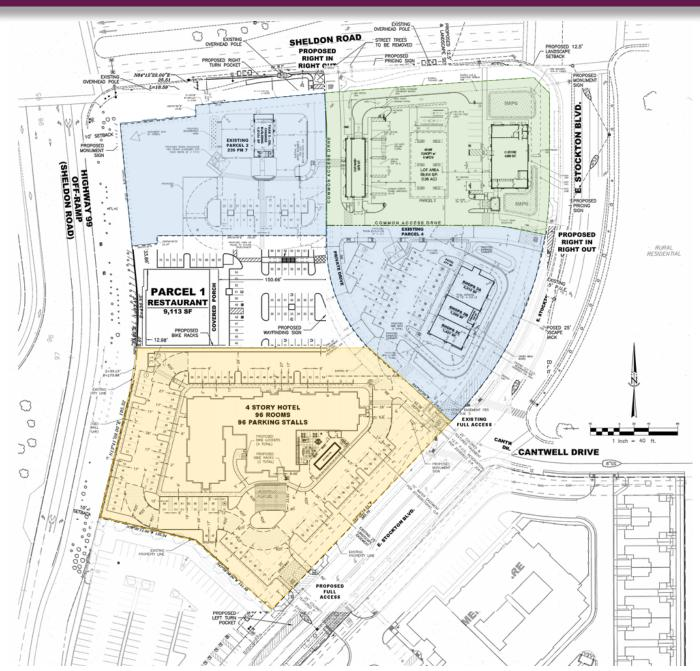




The Edwards Company 916.277.8120

PARCEL MAP





CONCEPTUAL ELEVATIONS





SHOPS 1 - SOUTH ELEVATION



SHOPS 1 - NORTH ELEVATION



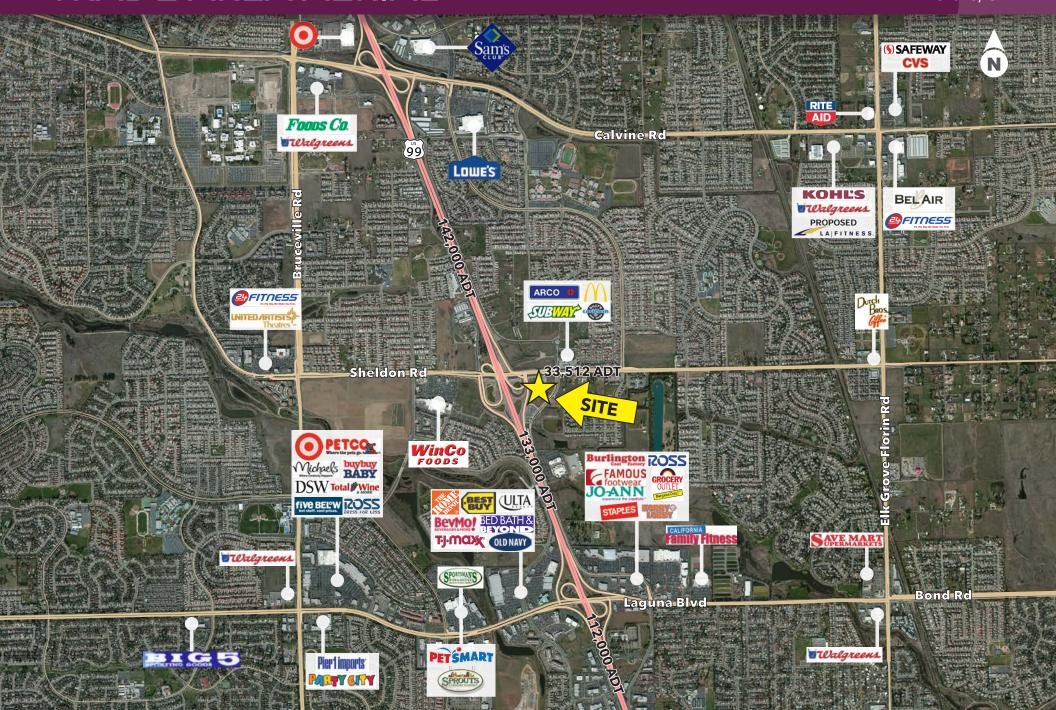
SHOPS 1 - WEST ELEVATION



SHOPS 1 - EAST ELEVATION

TRADE AREA AERIAL

Elk Grove, CA



DEMOGRAPHICS



3 Mile Radius

172,784

POPULATION

3.3
AVE HH SIZE

\$101,975

AVE HH INCOME

34.5

MEDIAN AGE



HOME OWNERSHIP

2,413

RENTERS

6,157 OWNERS



EDUCATION

28.6% 61.1% some college 12.8% 17.3%



EMPLOYMENT



98.3% 1.7% UNEMPLOYED



AVERAGE MONTHLY HOUSEHOLD SPENDING

52.7% HOUSING

14.7% FOOD

18.3% **VEHICLE**

3.5% FURNITURE

3.5% APPAREL

1.3% PERSONAL CARE

4.4% TRAVEL 5.7% ENTERTAINMENT

RACE & ETHNICITY

White	66.3%
Asian	1.5%
American Indian	1.6%
African-American	17.3%
Hispanic	12.7%
Two or More Races	8.0%

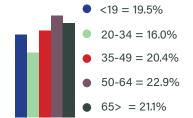


ASSOCIATES

GENDER & AGE

BACHELORS

57.4% 42.6% WOMEN





INCOME BY HOUSEHOLD

