













There is no evidence that epidural or spinal analgesia or anaesthesia is contraindicated in the presence of coronaviruses.

All usual contraindications to neuraxial block apply as normal.



Epidural analgesia should be recommended for labour to women with suspected/confirmed COVID-19 to minimise the need for general anaesthesia if urgent delivery is required.



Approximately one third of patients in a case series from Wuhan developed thrombocytopaenia (platelet count <150) so it would be prudent to check the platelet count before insertion of epidural or spinal, and possibly before removal of the epidural catheter.



There is no evidence that using Entonox® is an aerosol generating procedure. A microbiological filter should be used in the system as per normal practice.

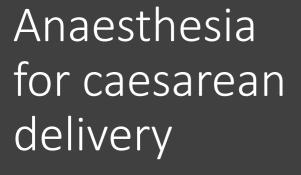














Provide epidural or spinal anaesthesia as required.



Avoid general anaesthesia unless absolutely necessary for standard indications.

Consider plans for the management of a failed regional technique. Local SOPs for the type of anaesthesia used for Category 1 delivery may need to be reviewed for these cases.



Donning PPE is mandatory and time consuming and will impact on decision to delivery time for category 1 caesarean delivery, no matter what the anaesthetic technique used. Women and their families should be told about this delay.

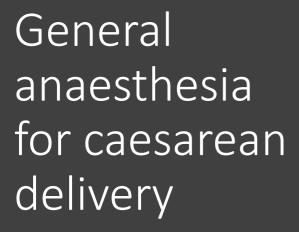




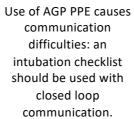














Rapid sequence induction as per usual practice. Ensure a tight seal during preoxygenation to avoid aerosolisation.

Do not use HFNO for pre-oxygenation or apnoeic oxygenation.



For intubation videolaryngoscopy is preferable, by the most appropriate anaesthetist available. Do not ventilate until cuff inflation is confirmed.



In case of difficult

intubation, plan B is to

use a 2<sup>nd</sup> generation

supraglottic airway,

plan C is to use FONA

scalpel-bougie-tube.



The anaesthetist performing intubation is likely to get respiratory secretions on their gloves.
Consider wearing a second pair of gloves and remove the outer pair once the ETT is secured.



Determine the position of the ETT without using auscultation – chest wall expansion R=L, End Tidal CO2.



Extubation is a highrisk procedure for aerosol generation.
Avoid coughing and minimise the number of staff in the room.











## General advice

Consider transfer arrangements in different scenarios for a woman who needs an emergency caesarean delivery. e.g. labour ward room to theatre.

Practise donning and doffing PPE.

Undertake simulation training.

Hospitals will also be preparing local protocols based on national guidance and recommendations.
You should familiarise yourself with these protocols.