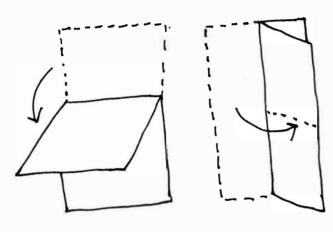
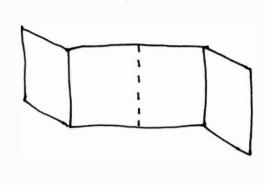
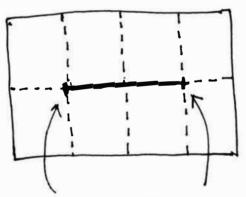
How to make a Mini Zine (Out of one sheet of papeR)

step I
Take one 8 I/2 x II seet
sheet of paper
Fold sheet in half
both lengthwise and
widthwise.

step 2
Fold paper lengthwise
then fold the ends in
like this.







Cut from here to here.

step 3 Open up the center Push in ends like this

and flatten like this.

step 4
Flatten into book
shape.

