# Australasian Police & Emergency Services Games

# Past Results

2004

Perth Australia

2005

Adelaide Australia

2012

Lower Hutt New Zealand

2016

Sunshine Coast

Australia





CONTENTS	PAGE
Angling	
AQUATHON	
ARM WRESTLING	
CYCLING	
Mountain Bikes	











## **ANGLING**

#### **Inshore Team**

1st Geoff Burnnard & Mick Shaugnessy Victoria Police. 2nd Mick Hayes & Chas Riegert W. A. Police. 3rd Ken Anderson & Ken Scott Victoria Police

#### Off Shore team

1st Mick Hayes & Chas Riegert W. A. Police 2nd Rob Borbley & Alan Millar W.A. Police 3rd Ken Anderson & Mick Shaugnessy Victoria Police

#### Off Shore Individual

1st Mick Haves W. A. Police 2nd Chas Riegert W.A. Police 3rd **Rob Borbley** W.A. Police

#### Inshore Individual

1st Mick Hayes W.A. Police 2nd Mick Shaugnessy Victoria Police 3rd Neville Sternbeck N.S. W. Police

29.03

**GOLD** 

**SILVER** 

**BRONZE** 

## AQUATHON

Flissa Patterson

#### **Open Female**

**GOLD** 

W.A. Police **SILVER** Jaime Naera Aust Nursing Fed. 29.42 **BRONZE** Kirsty Miller W. A. Police 33.06 Open Male **GOLD Todd Bowler** W.A.Police 27.33 **BRONZE** Tim Schroeder S.A. Police 32.17 Female Over 30 **GOLD** Lyndell Shipton Vic Ambulance3 3.03 Male Over 30 **GOLD** Adam Mack W.A. Police 29.43 **SILVER** Leon Cooper W.A. Police 323.07

GOLD	Brett Adamson	Victoria Police	29.58
SILVER	Scott Richardson	W.A. Police	31.01
BRONZE	Martyn Clancy-Lowe	W.A. Police	33.38

#### Female Over 40

Male Over 35

GOLD	Suzanne Grasso	Aust Prot. Services	33.42	
Male Ove	er 40			
GOLD	Vince Hughes W.A. Pol	Vince Hughes W.A. Police		
SILVER	Peter Weaver		31.48	
BRONZE	Stephen Wright	Aust. Customs	33.17	
Male Ove	er 45			
GOLD	Michael Varker	Aus. Prot. Service	27.24	
SILVER	Andrew Howland	S.A. Police	30.25	
BRONZE	Graham Smith	Victoria Police	37.01	
Male Ove	er 50			
GOLD	Jim Prendergast	N.S.W. Police	32.42	
SILVER	Lindsay Duncan	N.Z.Police	41.24	
Male Ove	er 55			
GOLD	Bill Gayther Victoria	Police	33.23	
SILVER	Ivan Clare Victoria	Police	35.46	
Male Ove	er 60			
GOLD	John Irvine Australi	an Customs	34.31	
Male Team Up to 70 yrs				
GOLD	Paul Nayler David Suite	er W.A.Police	23.02	
SILVER	Peter Jones Peter Verso	chauer Australia	Air Services	
Mala 70				
<i>Male 70 –</i> GOLD	90 yrs Michael Varker/Ted Ha	rm 2 n		
GOLD		otective Service	28.28	
SILVER	Andy Blevins Mark Eth		_00	
	W.A. Pol		30.47	
<b>BRONZE</b>	Peter McMonagle Willi	amson QLD Fire	36.33	
Male 90 yrs +				
GOLD	White Church New So	uth Wales	25.16	
SILVER	Martyn Clancy-Lowe/S	itephen Clark		
	W.A. Pol	lice	36.47	
Female Team up to 70yrs				
GOLD	Cathy Kath Sykes	S.A. Police	38.34	
Mixed Team 70 – 90 yrs				

Joe Beshara Wendy Booth

Darrin Kerr/Michelle Kerr

Williamson /Smith

South Australia Fire

OLD Police & Fire

**Queensland Fire** 

30.08

30.27

41.42



Women	60-75kg
vvoilleii	00-/ JN4

**GOLD** Julie Perejmibida Western Australia Police **SILVER** Ann Heitman Western Australia Police **BRONZE** Ingrid Olfacius South Australia Police

#### Women 90-105kg

**GOLD** Julia Boyle Vic Sherriffs Office **SILVER** Sonja Mangelson South Australia Police **BRONZE Coral Young Oueensland Police** 

#### Men 75ka

**GOLD** Scott McGlashan Victoria Corrections

#### Men 75-90kg

**GOLD** Victoria Police Roland Kurzke **SILVER** Victoria Police Dean Bertram **BRONZE** South Australia Police Peter Rodney

#### Men 95-120kg

GOLD Murray McKay Western Australia Police David Dykes **SILVER New South Wales Police BRONZE** Ivan Draper New South Wales Police

#### **Individual Time Trial**

### Men Open

**GOLD** 

Men 30 Y	'ears		
GOLD	Craig Bartlett	W.A. Police	30:57
SILVER	Damian Vendy	Victoria Police	31:01
<b>BRONZE</b>	Mark Falconer	NSW Police	31:21
4th	John Tzinberg	NSW Police	31:41
5th	Ted Harman	Victoria Police	31:59
6th	Roly Kurzke	Victoria Police	32:50
7th	Richard Monaghan	W. A. Fire	34:40
8th	Stephen Geiles	W.A. Police	36:48

W.A. Ambulance

36:27

**Christopher Hopkins** 

#### Men 40 Years

GOLD	Marcus Coppock	Victoria Police	30:23
SILVER	Bill Darby	W.A. Police	30:59
<b>BRONZE</b>	Michael Varker	Aus. Protect Serv.	31.01

4th 5th	Keith Winch Dennis Nixon	W. A. Police Australia Customs	33:17 41:00
Men 50 Ye	ears		
GOLD	Stu Estcourt	W. A. Police	30:15
SILVER	Tony Retra	Victoria Police	30:26
<b>BRONZE</b>	Les Evans	W.A. Police	32.17
4th	Patrick Coolican	W. A. Correction	35:30
5th	Noel Smith	NSW Correction	38:44
Men 60 Ye	ears		
GOLD	Colin Rossiter	Aust.Air Services	31:47
SILVER	Peter Cartledge	UK Police	36:13
<b>BRONZE</b>	Roger Bower	QLD Police	43:02
Women 3	0 Years		
GOLD	Lyndall Shipton	Vic. Ambulance	41:55
SILVER	Rebecca Hackett	Australia Customs	42:53
Women 4	0 Years		
GOLD	Beth Brady	W. A. Police	36:28
SILVER	Kirsten Estcourt	W.A. Police	37:15

## **HILL CLIMB (KING OF THE MOUNTAIN)**

#### Men Open

wen Opei	1		
GOLD	Christopher Hopkins	W. A. Ambulance	11.57.0
Men 30 Ye	ears		
GOLD	John Tzinberg	NSW Police	8.33.8
SILVER	Mark Falconer	NSW Police	9.34.6
<b>BRONZE</b>	Ted Harman	Victoria Police	9.43.3
4th	Craig Bartlett	W.A. Police	9.55.8
5th	Richard Monaghan	W.A. Police	10.43.6
6th	Stephen Geiles	W.A. Police	11.45.4
Men 40 Ye	ears		
GOLD	Keith Winch	W.A. Police	9.26.0
SILVER	Michael Varker	Aust. Prot. Serv.	9.59.4
BRONZE	Les Evans	W.A. Police	10.31.5
4th	Graeme Smith Victoria I	Police	12.06.9
5th	Dennis Nixon Australia	Customs	17.25.9
Men 50 Ye	ears		
GOLD	Tony Retra	Victoria Police	0 34 0

GOLD	Tony Retra	Victoria Police	9.34.9
SILVER	Stu Estcourt	W.A. Police	10.04.1



BRONZE 4th	Patrick Coolican Noel Smith	W.A. Correction NSW Correction	10.51.1 13.12.6
Men 60 Ye GOLD	e <b>ars</b> Colin Rossiter	Aust. Air Services	11.11.1
Women 3	<b>O Years</b> Lyndall Shipton	Vic. Ambulance	14.08.4
Women 4	0 Years		

W.A.Police

17.27.9

## ROAD RACE

**Beth Brady** 

GOLD

KOAD	NACE		
Men Ope	en		
GOLD	Dan Rutherford	Australia Air Servic	es
SILVER	Christopher Hopkins	W. A. Ambulance	
Men 30 Ye	ears		
GOLD	John Tzinberg	NSW Police	1.28.44
SILVER	Craig Bartlett	W.A. Police	1.30.00
<b>BRONZE</b>	Mark Falconer	NSW	1.30.18
4th	Damian Vendy	Victoria Police	1.31.23
5th	Roly Kurzke	Victoria Police	1.33.17
6th	Ed Lamperd	W.A. Police	1.48.21
Men 40 Ye	ears		
GOLD	Marcus Coppock	Victoria Police	1.24.23
SILVER	Michael Varker	Aust. Prot. Serv.	1.26.10
<b>BRONZE</b>	Keith Winch	W.A. Police	1.28.33
4th	Les Evans	W.A. Police	1.29.16
5th	Graeme Smith	W.A. Police	1.49.52
Men 50 Ye	ears .		
GOLD	Tony Retra	Victoria Police	1.04.07
SILVER	Stu Estcourt	W.A.Police	1.05.40
<b>BRONZE</b>	Patrick Coolican	W.A. Correction	1.08.52
4th	Ken Post	W.A.Police	1.09.34
5th	Noel Smith	NSW Correction	1.11.49
Men 60 Ye	ears ears		
GOLD	Colin Rossiter Australia	Air Services	39.36
SILVER	Roger Bower	Qld Police 43.50	
BRONZE	Roger Orr	Victoria Police	1.01.30

Women 30 GOLD SILVER	<b>9 Years</b> Lyndall Shipton Rebecca Hackett	Vic. Ambulance Australia Customs	39.38 40.31
Women 40 GOLD SILVER	<b>O Years</b> Kirsten Estcourt Beth Brady	W A Police W APolice	39.40 40.31

## **CRITERIUM**

Men Ope	n				
GOLD	Dan Rutherford	Australia Air Services			
SILVER	Tim Schroeder	South Australia Police			
<b>BRONZE</b>	Christopher Hopkins	W. A. Ambulance			
Men 30 Y	Men 30 Years				
GOLD	Mark Falconer	NSW Police			
SILVER	Ted Harman	Victoria Police			
<b>BRONZE</b>	Craig Bartlett	W. A. Police			
4th	Roly Kurzke	Victoria Police			

GOLD	Mark Falconer	NSW Police
SILVER	Ted Harman	Victoria Police
<b>BRONZE</b>	Craig Bartlett	W. A. Police
4th	Roly Kurzke	Victoria Police
5th	Damian Vendy	Victoria Police
6th	John Tzinberg	NSW Police

Men 40 Years			
GOLD	Marcus Coppock	Victoria Police	
SILVER	Michael Varker	Australia Protective Service	
<b>BRONZE</b>	Bill Darby	W.A. Police	

<b>SILVER</b> Michael Varker		Australia Protective Servi		
BRONZE Bill Darby		W.A. Police		
<b>4th</b> Keith Winch		W. A. Police		
Men 50 Years				

MEH JO I	men 30 rears			
GOLD	Stu Estcourt	W. A. Police		
SILVER	Tony Retra	Victoria Police		
<b>BRONZE</b>	Patrick Coolican	W. A. Correction		
4th	Noel Smith	<b>NSW Correction</b>		

Men 60 Years				
GOLD	Colin Rossiter	Australia Air Services		
SILVER	<b>LVER</b> Roger Orr Victoria Police			
<b>BRONZE</b>	Roger Bower	Queensland Police		
Women 3	80 Years			

GOLD	Lyndall Shipton	Victoria Ambulance
Women 4	40 Years	
GOLD	Beth Brady	W. A. Police
SILVER	Kirsten Estcourt	W. A. Police



## **MOUNTAIN BIKES**

#### **Cross Country**

Men Open

**GOLD** Scott Sutton Western Australia Ambulance **SILVER** Neil Lockwood Western Australia Police **BRONZE** Gerard Monks Western Australia Ambulance 4th Australia Defence Force Jac Hennah

Men 30 Years

**GOLD New South Wales Police** John Tzinberg **SILVER** Kim Mahony Western Australia Police BRONZE New South Wales Police Ken Schack 4th Chris Gleisinger Western Australia Ambulance 5th Western Australia Police Ed Lamperd 6th Jason Kaul **New South Wales Country Fire** 

Men 40 Years

**GOLD Brett Butler** New South Wales Fire **SILVER Brian Witheridge** Western Australia Police BRONZE Bill Darby Western Australia Police

Men 50 Years

GOLD Ken Post Western Australia Police

Men 60 Years

**GOLD** Colin Rossiter Australia Air Services

## MOUNTAIN BIKES

#### **DOWN HILL**

Men 30 Years

**GOLD** Dave Flood New South Wales Police **SILVER** Ken Shack **New South Wales Police BRONZE** Jason Kaul **New South Wales Country Fire** 

Men 40 Years

**GOLD New South Wales Fire Brett Butler** 

INDOOR **C**RICKET

Gold New South Wales 1 **New South Wales Police Silver** New South Wales 2 **New South Wales Police**  **Bronze** Western Australia Police Western Australia Police 4th WA Ministry of Justice Western Australia Justice 5th Western Australia Navy Australia Defence Force

## CROSS COUNTRY

#### 5km

JKIII					
Open Mal	e				
GOLD	Tim Schroeder	S.A. Police	19m 42sec		
Female O	ver 30				
GOLD	Karen Lyttle	N. Z. Police	29m 45sec		
Male Ove	r 30				
GOLD	Will Withers	W.A. Police	16m 34sec		
Female O	ver 35				
GOLD	Doylne Divino	QLD. Police	20m 49 sec		
SILVER	Maree White	N.S.W. Police	34m 55sec		
BRONZE	Ingrid Lewis	N.S.W. Police	45m 00sec		
Male Ove	Male Over 35				
GOLD	Brett Adamson	Victoria Police	18m 56sec		
SILVER	Martin Church	N.S.W. Police	19m 14sec		
BRONZE	James Jenkin	W.A. Police	19m 48sec		
Female O	ver 40				
GOLD	Jill Pearce	S.A. Police	26m 47sec		
Male Ove	r 40				
GOLD	Vince Hughes	W.A. Police	20m 04sec		
SILVER	Scott Haywood	N.S.W. Police	22m 35sec		
BRONZE	Steve Breach	N.Z. Police	23m 05sec		

## Male Over 45

**GOLD** Andrew Howland S.A. Police 19m 08sec **SILVER** Murray Lewis N. Z. Police 19m 14sec

Male Over 50

**GOLD** Russell Johnson Vic. Fire Brigade 17m 29sec

Male Over 55

GOLD Tim Masters N.Z. Police 20m 43sec **SILVER Lionel Tomlins** QLD. Police 30m 08sec



Ma	ما	O	or	60
IVICI	ıe	$\mathbf{u}$	ıvı	nu

GOLDAlbert CarseWestern Australia Police18m 47secSILVERMurray AndersonN.S.W Police28m 53sec

#### 10km

#### Male Over 30

GOLDTodd IngrahamW.A. Police33m 55secSILVERPaul JacksonQLD Ambulance34m 35secBRONZEMick McGeachieN.S.W. Police51m 21sec

#### **Female Over 40**

**GOLD** Colly Chan Hong Kong Corr. 47m 48sec

#### Male Over 40

GOLDStephen WrightA.C.S44m 48secSILVERMark HenryW.A. Police46m 21sec

#### Male Over 45

GOLDMartin SchotQLD Ambulance42m 06secSILVERWarwick CookVictoria Police43m 48secBRONZEChi-Keung LamHong Kong Corr.44m 22sec

#### Male Over 50

GOLDMike MorrisseyN.Z Agriculture36m 29secSILVERWon-Cheung SoHong Kong Corr.45m 37secBRONZEChuen KwokHong Kong Corr.47m 21sec

#### Male Over 60

**GOLD** John Irvine A.C.S 46m 32sec

## **DARTS**

#### **Mixed Singles**

GOLDLouise BallWestern Australian PoliceSILVERPeter SinclairNew South Wales CorrectionsBRONZEKevin ShawNew South Wales Corrections

#### **Mixed Doubles**

**GOLD** Peter Sinclair/

Preston Esquilant N.S.W. Corrections

**SILVER** Kevin Shaw/

Dave Jeanes N.S.W. Corrections

**BRONZE** John Watkins/

Chris Neale N.S.W. Police/ W.A. Police

#### **Mixed Team**

**GOLD** Preston Esquilant/

Ingrid Olfacius/ Dave Jeanes/ Rodney/ Treloar/ John Watkins/

Peter Sinclair/ Harvey N.S.W. Mixed

**SILVER** Dillpy/ Brett Inglis/

Owen Finnegan/ Body Trotter/ Louise Ball/

Leigh Inglis W.A. Police Service

**BRONZE** Di Smith/ lan Barnes /

Jarrod Greenwood/ Jo Versteeg/ Innis/ Alice Cockram/

Sue Le Tessier W.A. Police Service

## **DUATHLON**

#### **Open Female**

GOLDJen McRaeW.A. Police58m 43secSILVERRhonda CopelandW.A. Police64m 14sec

#### **Open Male**

**GOLD** Tim Schroeder S.A. Police 50m 11sec

#### Female Over 30

**GOLD** Lyndall Shipton VIC. Amb. Serv. 60m 12sec

#### Male Over 30

GOLDAdam MackW.A. Police51m 58secSILVERLeon. CooperW.A. Police53m 26secBRONZEJohn IrvineN.S.W. Police55m 10sec

#### **Female Over 40**

**GOLD** Beth Brady W.A. Police 59m 21sec

Male Over 40GOLDKeith WinchW.A. Police51m 32secSILVERBill DarbyW.A. Police52m 22secBRONZEPeter WarschauerAus. Air Services56m 35sec

Male Over 45GOLDMichael VarkerAus.I Prot. Serv.47m 15secSILVERGraeme SmithVictoria Police59m 00secBRONZEPeter BradleyAus. Fed. Police62m 36sec



Male Ove	<b>r 50</b> Jim Prendergast	N.S.W. Police	54m 10sec
Male Ove			
GOLD SILVER	Bill Gayther Ivan Clare	VIC. Police Victoria Police	62m 32sec 63m 53sec
Mixed Ted GOLD	<b>im Up to 70 yrs</b> Gunnas/Brett Adamson		
SILVER	Roly Kurzke SaltyRob Brown/	Victoria Police	45m 10sec
Mixed Tea	D. Bandy <b>1m 70 – 90 yrs</b>	Victoria Police	46m 07sec
GOLD	Code 6 Lauretta Mellows/ David Vaughan	N.S.W. Fire	53m 47sec
<i>Male 70 –</i> GOLD	<b>90 yrs</b> Evans/Les Evans		

|--|

#### **Preliminary Dressage**

**David Suiter** 

GOLD	Dave Carey	Wybella Park Fro	do W.A.Police
SILVER	Liz Plunkett	PH Belladona	W.A. Police
<b>BRONZE</b>	Stephanie Cooper		
	Melissa Ellery	PH Wilbur	

Sundale Dhaki Sadeek

W.A. Police

S.A. Police W.A. Police

43m 14sec

**Novice Dressage** 

**GOLD Dave Carey** Wybella Park Frodo

W.A. Police

**SILVER** Melissa Ellery Sundale Dhaki Sadeek

W.A. Police

**BRONZE** Liz Plunkett PH Belladona

W.A. Police

**Elementary Dressage** 

**GOLD** Melissa Ellery Sundale Dhaki Sadeek

W.A. Police

**SILVER** Lara Haynes PH Forward Chief

N.S.W. Police

**BRONZE** Liz Plunkett PH Jurassic Park W.A. Police

Rider Class 30 Yrs and Under

**GOLD** Melissa Ellery Sundale Dhaki Sadeek

W.A. Police

**SILVER** Lisa Rowe Yallara Private Collection

W.A. Police

**BRONZE** Mel Whittemore PH Spud

S.A. Police

**Rider Class Over 30 Yrs** 

**GOLD** Liz Plunkett PH Belladona W.A. Police **SILVER** W.A. Police Don Hawkins George

W.A. Police BRONZE Shelagh Goodman **Balios Obsession** 

Hack Up to 7 inc 16HH

GOLD Mel Cooper Starways Romeo W.A. Fire

**SILVER** Amanda Bowman Winbrook Secret Affair

W.A. Police

**BRONZE** Melissa Ellery Sundale Dhaki Sadeek W.A. Police

Hack Over 16HH

**GOLD** Shelagh Goodman **Balios Obsession** W.A. Police **SILVER** Lara Haynes PH Forward Chief N.S.W.

Police

**BRONZE** Karen Clarkson Ivey Park Cointreau W.A. Police

**Ladies Hack** 

GOLD Mel Cooper Starways Romeo W.A. Fire **SILVER** Melissa Ellery

Sundale Dhaki Sadeek W.A. Police

**BRONZE** Helena Cox **Conspiracy Theory** 

> Aus. Fed. Police

**Gents Hack** 

GOLD Dave Carey Wybella Park Frodo W.A. Police **SILVER** Don Hawkins W.A. Police George

**BRONZE Robert Steers** Omega Gold Circuit

W.A. Police

Pleasure Hack

**GOLD Brian Cowie** PH Fairly Ugly W.A. Police



						- (7)	
SILVER	Melissa Ellery	Sundale Dhaki Sac	leek	SILVER	Shane Giblett	Sovereign Heritage	e W.A. Police
			W.A. Police	BRONZE	Stephanie Walsh	Blythe Spirit	W.A. Police
BRONZE	Mel Whittemore	PH Spud	S.A. Police	Show Jun	nping AM7 110cm		
0-1	1			GOLD	Mel Cooper	Starways Romeo	W.A. Fire
Pair of Ho				GOLD	Shane Giblett	Sovereign Heritage	
GOLD	Liz Plunkett Paula Wilbraham	PH Belladona		BRONZE	Jahna Trethowan	Glendale Wolf	W.A. Police
	r dala Wilbraham	PH Madeline	W.A. Police	Jigsaw Po	airs		
SILVER	Karen Clarkson			GOLD	Liz Plunkett		
	Don Hawkins	PH Napoleon			Shane Giblet	PH Belladona	
DDONZE	D 11 D 11	George	W.A. Police			Sovereign Heritage	e W.A. Police
BRONZE	Robin Buller Helena Cox	PH Beau		SILVER	Melissa Ellery Jahna Trethowan	Complete Disability	la al.
	пејена СОХ	Conspiracy	S.A. Police		Glendale Wolf	Sundale Dhaki Sad	W.A. Police
Clas Dass		20.136.1.02)	J J	BRONZE	Brenda Duddy		W.A. POIICE
Flag Race	Glen Potter	la els	WA Doline	BRONZE	Lara Haynes	Caped Crusader	
SILVER	Lara Haynes	Jack PH Forward Chief	W.A. Police N.S.W.			PH Forward Chief	W.A. Police
SILVLIN	Lata Hayries	TTTT OF Ward Chile	Police	Top Score	,		
<b>BRONZE</b>	Mark Cocksey	Ima True Freckles	W.A. Police	GOLD	Jahna Trethowan	Overkill	W.A. Police
Sack Race	•			SILVER	Shane Giblet	Sovereigh Heritage	
GOLD	Mike Donaghy	PH Our Gypsy	W.A. Police	BRONZE	Melissa Ellery	Sundale Dhaki Sad	
SILVER	Lara Haynes	PH Forward Chief			,		W.A. Police
	,		Police	0	-4 DI		
<b>BRONZE</b>	Glen Potter	Jack	W.A. Police	GOLD	stern Pleasure	C:	WA Dalias
Barrel Ra	ce			SILVER	Mark Cocksey Glen Potter	Spinflicity Jack	W.A. Police W.A. Police
GOLD	Glen Potter	Jack	W.A. Police	BRONZE	Lara Haynes	PH Forward Chief	N.S.W
SILVER	Mike Donaghy	PH Our Gypsy	W.A. Police	DRONZE	Lata Hayries	TTTT OF Ward Ciller	Police
<b>BRONZE</b>	Roy Mientjes	PH Braveheart	QLD Police				Tonce
Show Jun	nping AM7 80cm			Open Rei			
GOLD	Stephanie Walsh	Blythe Spirit	W.A. Police	GOLD	Mark Cocksey Ima True		W.A. Police
SILVER	Mel Cooper	Starways Romeo	W.A. Fire	SILVER	Paula Wilbraham	Zac	W.A. Police
<b>BRONZE</b>	Lara Haynes	PH Forward Chief	N.S.W.	Open Tra	il Horse		
			Police	GOLD	Lara Haynes	PH Forward Chief	N.S.W
Show Jun	nping AM7 90cm						Police
GOLD	Brenda Duddy	Caped Crusader	W.A. Police	SILVER	Mark Cocksey	Ima True Freckles	W.A. Police
SILVER	Melissa Ellery	Sundale Dhaki Sa		BRONZE	Karen Clarkson	PH Napoleon	W.A. Police
DD01175	D 11 11		W.A. Police	Tent Pego	ging With Lance		
BRONZE	Don Hawkins	George	W.A. Police	GOLD	Kevin McDonald	PH McGuyver	W.A. Police
	nping AM7 100cm			SILVER	Don Hawkins	George	W.A. Police
GOLD	Mel Cooper	Starways Romeo	W.A. Fire	BRONZE	Mike Donaghy	PH Our Gypsy	W.A. Police



**Tent Pegging With Sword** 

**GOLD** Kevin McDonald PH McGuyver W.A. Police **SILVER** W.A. Police Don Hawkins George **BRONZE** Mike Donaghy W.A. Police PH Our Gypsy

**Tent Pegging Mini Assault Course** 

**GOLD** Mike Donaghy W.A. Police PH Our Gypsy **SIIVFR Don Hawkins** W.A. Police George **BRONZE** Kevin McDonald W.A. Police PH McGuyver

**Fancy Dress** 

**GOLD** Liz Plunkett Trailer

Paula Wilbraham Park Trash

PH Madeline W.A. Police **Dave Carey** 

**SILVER** Josh Gardiner The Wiggles PH Jurassic Park

Karen Clarkson PH Napoleon PH Don't Shoot Wayne Pugh Kevin McDonald PH McGuyver

Lisa Rowe Yallara Private Collection

W.A. Police

**BRONZE** Lord of the PH Braveheart **Gavin Bonser** 

> W.A. Police Rings

**BRONZE** Stephanie

Walsh

Zebra Crossing 7ebedee

W.A. Police

GOLF

A Grade Gross

**GOLD** Owen Spackman Victorian Police service **SILVER** Rodney Isles **Australian Protective Services BRONZE** Wayne Buick **Australian Protective Services** 

A Grade Nett

**GOLD** Doug Backhouse Western Australian Police **SILVER** Rodney Millican Australian Protective Services **BRONZE** Steven Wright **New South Wales Police** 

**B** Grade Gross

**GOLD** Western Australian Police Justy Jensen **SILVER** Victorian Police Service Barry Gibson **BRONZE Darryl Howes Australian Air Services** 

**B** Grade Nett

**GOLD** Wes Bell Western Australian Police **SILVER** Craig Waterhouse Tasmanian Police

**BRONZE** Bryan Perry **Oueensland Police** 

C Grade Gross

GOLD John Roche Western Australia Police **SILVER Brett Cassidy** Western Australia Police **BRONZE** Vincent Ahern **Oueensland Police** 

C Grade Nett

**Queensland Police** GOLD Sean Dugger

**SILVER** Brian Kapea **Australian Protective Services BRONZE** Colin Haymon Northern Territory Police

**Ladies Gross** 

GOLD Victorian Police Vivian Daniels **SILVER** Shayne Wright **New South Wales Police BRONZE** Julie Shelldrake Victorian Nursing Federation

**Ladies Nett** 

GOLD Celistine Hade Victorian Nursing Federation **SILVER** Leonie Lipman **New South Wales Ambulance** 

**BRONZE** Kate Smith Victorian Police

Hockey

Men

**GOLD New South Wales Police SILVER** Western Australia Police **BRONZE** Hong Kong Corrections

Women

**GOLD** Western Australia Police **SILVER New South Wales Police** 

Mixed

**GOLD** Western Australia Police **SILVER New South Wales Police BRONZE** Western Australia Customs

**Bowls AWN** 

**Pairs** 

**SILVER** 

**GOLD** Chris Venning /

Tony Tapper

Gary Kern /

Scott Kohler Australian Defence Force

Australian Defence Force

**BRONZE** Bernie Hett /

13



	Gary Cox	Western Australian Police
Fours		
GOLD	Bernie Hett / Graham Moon / Les McMillan/	
SILVER	Doug Wickhan Chris Venning / Gary Kern / Tony Tapper/	Western Australian Police
BRONZE	Scott Kohler Des Foley / Terry Wright / Gary Cox /	Australian Defence Force
	Frank Kirkby	Western Australian Police

## **NETBALL**

#### **Mixed Teams**

GOLDBlue JaysSouth Australian PoliceSILVERAnimal HouseSouth Australian PoliceBRONZEJacksWestern Australian Police

## WOMEN'S NETBALL

GOLD	NSW 2	New South Wales Police	
SILVER	Blue Jays	South Australian Police	
<b>BRONZE</b>	WA Demons	Western Australian Police	
ORIENTEERING			

#### Men

GOLD John Spooner Australian Federal Police
SILVER Michael Morrissey New Zealand Environmental
Services

**BRONZE** Warwick Cook Victorian Police Service

## **ROAD RACE**

#### 5km

Men - Open

**GOLD** Tim Schroeder S.A. Police 19.52

Men – 30 years

**GOLD** Todd Ingraham W.A. Police 15.46

		- N	
SILVER BRONZE	David Suiter Michael Williamson	W.A. Police Queensland Fire	15.53 33.24
Men - 35 GOLD SILVER BRONZE	Brett Adamson Martin Church	Victoria Police N.S.W Police W.A. Police	18.38 18.44 19.29
Men - 40 y GOLD SILVER	<b>/ears</b> Vincent Hughes Stephen Wright	W.A. Police Australia Customs	19.35 26.53
<b>Men – 45</b> <b>GOLD</b> 19.05	<b>years</b> Andrew Howland	South Australia Pol	ice
SILVER BRONZE 4th	Jeff Wright Graham Smith Stephen Clark	N.S.W. Police Victoria Police W.A. Police	22.43 23.57 24.49
Men – 50 GOLD SILVER BRONZE	Russell Johnson Chuen Kwok	N.Z Police Hong Kong Corr. W.A. Police	17.29 22.33 19.29
Men - 55 GOLD SILVER BRONZE	Jim Prendergast Pat McMahon	N.S.W. Police TAS Police Service W.A. Police	20.41 22.03 28.34
Men - 60 GOLD SILVER 5km	<b>years</b> Albert Carse John Irvine	W.A. Police Australia Customs	18.46 22.42
Women -	<b>Open</b> Kirsten Miller	W.A. Police	22.31
Women – GOLD SILVER	<b>30 years</b> Julie Tompkins Deeann Williamson	N.S.W. Police Queensland Fire	25.38 33.40
<i>Women –</i> GOLD	<b>35 years</b> Wendy Booth	S.A. Police	20.55
Women - A GOLD SILVER	<b>40 years</b> Colly Chan Tania Lewis	Hong Kong Corr. Victoria Police	22.52 25.01



**SILVER** 

**GOLD** 

BRONZE

60 yrs Men

Lindsay Duncan

**Bruce Smith** 

John Gittus

BRONZE	Jill Pearce	S.A. Police	26.14
Women – GOLD	<b>45 years</b> Susy Butler	N.Z Police	25.47
10km			
Men - Ope GOLD	<b>en</b> Troy Gildersleeve	W.A. Police	48.21
Men – 30	years		
GOLD SILVER	Will Withers Paul Jackson	W.A. Police QLD Ambulance	35.25 37.49
Men - 40	years		
GOLD	Mark Henry	W.A. Police	45.30
Men – 45	years		
GOLD	Martin Schot	QLD Ambulance	40.51
SILVER	Chi-Keung Lam	Hong Kong Corr.	41.39
BRONZE	Warwick Cook	Victoria Police	46.30
Men – 50	years		
GOLD	Mike Morrissey	N.Z. Environ	36.46
SILVER	Woon – Cheung So	Hong Kong Corr.	41.37
BRONZE	Tim Masters	N.Z Police	42.31
Men – 55	•		
GOLD	Kin – Wo Yao	Hong Kong Corr.	46.45
SILVER	Lionel Tomlins	Queensland Police	64.49
10km			
Women –	30 years		
GOLD	Suzy Mulherin	N.S.W. Police	55.22
SILVER	Karen Lyttle	N.Z Police	63.25
Women -	•		
GOLD	Lauretta Mellows	N.S.W. Ct Fire	44.04
<i>Women –</i> GOLD	<b>50 years</b> Marlene Stevens	Aust. Federal Police	51,22

## **Rowing Indoor**

#### Individual

**Open Women** 

**GOLD** Sally Heitman Western Australia Police

		The second secon
Open Mei GOLD SILVER	<b>n</b> Todd Bowler Tim Schroeder	Western Australia Police South Australia Police
30 yrs Wo GOLD SILVER	<b>Dimen</b> Naomi Pomfret Jacquie Elliss	Western Australia Police Western Australia Police
	Aaron Sweet Wil Schutze	Victoria Corrections Western Australia Police
35 yrs Wo GOLD	<b>Omen</b> Maree White	New South Wales Police
35 yrs Me GOLD SILVER BRONZE 4th 5th 6th	Eric Boelen John Spooner Mark Nieass Gavan Clarke Darrin Kerr Alan Nimmo	Western Australia Police Australia Federal Police South Australia Fire Queensland Corrections Queensland Fire Service Western Australia Police
40 yrs Wo GOLD SILVER	Liane Garrod-Horne	Western Australia Police Western Australia Police
40 yrs Me GOLD SILVER BRONZE 4th 5th	<b>J</b> oe Beshara Peter Walters	outh Australia Fire New Zealand Police Western Australia Police New South Wales Police Queensland Corrections
45 yrs Me GOLD SILVER BRONZE	Phil Maynard Peter Bradley Bruce Fowler	South Australia Police Australia Federal Police Western Australia Police
50 yrs Me	John McCoomb	Queensland Police

New Zealand Police

**Oueensland Fire** 

Victoria Police



**PAIRS** 

Open Men

**GOLD** Eric Boelen/

**Todd Bowler** 

Western Australia Police

**SILVER** Phil Maynard

> Tim Schroeder South Australia Police

30 yrs Men

**GOLD** Aaron Sweet Joe Beshara

South Australia Fire

**SILVER** Will Schutze Mark Nieass Western Australia Police South Australia Fire

Victoria Corrections

35 yrs Men

**GOLD** Gavan Clarke

Mark Muharem

**Oueensland Corrections** 

50 yrs Men

**GOLD** Lindsay Duncan

**Bruce Smith** 

New **7**ealand Police

60 yrs Men

**GOLD** Danny Sheehan

John Gittus

Victoria Police

**Open Women** 

**GOLD** Sally Heitman

Jacquie Elliss

Western Australia Police

30 yrs Women

**GOLD** Liane Garrod-Horne

Naomi Pomfret

Western Australia Police

Western Australia Police

35 yrs Women

**GOLD** Jo Versteea

Western Australia Police

Maree White **New South Wales Police** 

**Open Mixed** 

**GOLD** Sally Heitman

**Todd Bowler** 

**SILVER Ingrid Lucas New South Wales Police** 

> Tim Schroeder South Australia Police

30 yrs Mixed

**GOLD** Naomi Pomfret Western Australia Police

> Joe Beshara South Australia Fire

**SILVER** 

Jacquie Elliss Fric Boelen

Western Australia Police

35 vrs Mixed

**GOLD** Maree White New South Wales Police

Scott Haywood

**SILVER** Jo Versteeg Western Australia Police

Phil Maynard South Australia Police

**BRONZE Inarid Lewis New South Wales Police** 

John Hassett

40 yrs Mixed

GOLD Alice Cockram Western Australia Police

**Lindsay Duncan New Zealand Police** 

45 yrs Mixed

**GOLD** Lauretta Mellows

**New South Wales Country Fire** David Vaughan

**New South Wales Fire Brigades** 

SHOOTING LARGE BORE

A Grade

**SILVER** 

GOLD Bruce Ralph

Alex Timms

Western Australian Police

**BRONZE** Paul Hopkins

Australian Federal Police

**Australian Protective Services** 

**B** Grade

**GOLD SILVER** 

Michael Holden Tom Prosser

Victoria Police Force

Australia Defence

**BRONZE** Michael Crothers

Australian Defence

Victorian Ambulance Services

C Grade

GOLD Bill Rhodes **SILVER** Mick McGrath

Western Australian Police

**BRONZE** 

**New South Wales Police** 

Robert Phelps

RACTICAL **PISTOL** 

**Standard Division** 

GOLD

Mark Rakitich

Victoria Police

Western Australia Police

**SILVER** Vic Susinetti **BRONZE** 

Neil McPhearson

Western Australia Police

**Revolver Division** 

**GOLD** Michael Johns Australia Federal Police



**SILVER** Kieren Mussen Western Australia Fire

**Production Division** 

**GOLD** Wayne Emery Western Australia Justice

**Revolver Division** 

**GOLD** Dale Harris Victoria Police

**Rig Division** 

**GOLD** Jim Franceschini Western Australia Police

**SOCCER FIELD** 

Men

GOLDSingapore PoliceSILVERSouth Australia PoliceBRONZEWestern Australian Police

**S**occer Indoor

Men

GOLD Victoria Blue Victoria Police
SILVER Victoria White Victoria Police
PRONZE New South Wales Blue New South Wa

BRONZE New South Wales Blue New South Wales Police
 4th WA Police Service Western Australia Police
 5th New South Wales White New South Wales Police
 6th Ministry of Justice Western Australia Justice

**SQUASH** 

Male A Grade

GOLDPaul TicknerNew South Wales PoliceSILVERSimon UnderwoodWestern Australia PoliceBRONZEGus DorboloVictorian Police

Female A Grade

GOLD Robyn Watts Australia Customs
SILVER Linda Roberts Western Australia Fire
BRONZE Coral Young Oueensland Police

Male B Grade

GOLDSimon TaylorNew South Wales PoliceSILVERMichael ButcherWestern Australia PoliceBRONZEJohn WatkinsNew South Wales Police

Female B Grade

**GOLD** Lesleigh Jackson Queensland Police

Male C Grade

GOLD Trevor Cruickshank Western Australia Police
SILVER Zahed Martin New South Wales Sheriff

Male D Grade

GOLDStephen WongHong Kong CorrectionsSILVERBob BodycombVictorian Police

**BRONZE** Graham Clifford Western Australia Police

Female D Grade

**GOLD** N. Downith South Australia Police

**SUPERCOMPETITOR** 

Women - Open

**GOLD** Kirsten Miller Western Australia Police

Men – 40 years

GOLDAndrew HowlandSouth Australia PoliceSILVERVincent HughesWestern Australia Police

Men – 50 years

GOLDRussell JohnsonVictoria FireSILVERLindsay DuncanNew Zealand Police

## <u>Surfing</u>

#### Shortboard

Snortooa	ra	
GOLD	Andrew Parker	New South Wales Police
SILVER	Mathew Zimmer	New South Wales Police
BRONZE	Bradley Edgtton	New South Wales Police
4th	Simon Hodgson	New South Wales Police
5th	Mike Sloane	Western Australia Police
5th	Darryl Khng	Western Australia Police
7th	Shane Larsen	Western Australia Police
7th	Martin Lobo	Western Australia Police
9th	Simon Young	Queensland Police
9th	David Hurdle	Western Australia Police
9th	Craig Bourke	Western Australia Police
9th	Colin Green	New South Wales Police
13th	Andrew Bolton	New South Wales Police

14th	Tony Rosenberg	Western Australia Police
15th	Eddie Lyttle	New Zealand Police

## Longboard

GOLD	Mathew Zimmer	New South Wales Police
SILVER	Simon Young	Queensland Police
<b>BRONZE</b>	Bradley Edgtton	New South Wales Police
4th	Martin Lobo	Western Australia Police
5th	Andrew Parker	New South Wales Police
5th	Tony Rosenberg	Western Australia Police
7th	Darryl Khng	Western Australia Police
7th	Michael Sloane	Western Australia Police
9th	Simon Hodgson	New South Wales Police
9th	Shane Larsen	Western Australia Police
9th	Craig Bourke	Western Australia Police
9th	Eddie Lyttle	New Zealand Police
13th	Andrew Bolton	New South Wales Police
14th	Colin Green	New South Wales Police

## **SWIMMING**

#### 50m Backstroke 29yrs Men

GOLD	Konrad Seidl	W. A. Police	0:33.94
SILVER	Paul Nayler	W.A. Police	0:35.32
<b>BRONZE</b>	Jeremy Petersen	W.A. Police	0:37.26

#### 50m Backstroke 29yrs Women

GOLD	Therese Kearney	S.A. Police	0:34.50
SILVER	Janelle Snigg	S.A. Police	0:35.04
<b>BRONZE</b>	Rachel Greene	W.A. Police	0:36.28
4th	Elissa Patterson	W. A. Police	0:36.77

#### 50m Backstroke 39yrs Men

GOLD	Mark Etherton	W.A. Police	0:37.05
SILVER	Zahed Martin	N.S.W. Police	0:38.12
<b>BRONZE</b>	Dean Hancock	N.S.W. Police	0:38.87
4th	Paul Maguirel	Victoria Police	0:42.89
5th	Wayne Woltsche	Victoria Police	Disq

#### 50m Backstroke 39yrs Women

GOLD	Kathryn Morris	N.S.W. Corr	0:36.94
SILVER	Natalie Robertson	W.A. Police	0:38.32
<b>BRONZE</b>	Karyn Locke	A.F. Police	0:40.51
4th	Erin Condon	Victoria Police	0:46.26
5th	Pamela Reynolds	S.A. Police	0:54.05

#### 50m Backstroke 49yrs Men

GOLD	Ken Murphy	N.S.W. Fire	0:36.88
SILVER	Steve Pringle	W.A. Police	0:37.12
<b>BRONZE</b>	Gary Ballard	N.S.W. Police	0:38.75
4th	Neale Horsley	W.A. Police	0:39.34
5th	Warren Munns	W.A. Police	0:42.87
6th	Greg Medhurst	W.A. Police	0:45.06

#### 50m Backstroke 49yrs Women

GOLD	Carolyn Braybrook	N.S.W. Police	0:37.40
SILVER	Sylma Malyschko	S.A. Police	0:47.76
BRONZE	Gav MacFarlane	N.7. Police	0:50.65

#### 50m Backstroke 59yrs Men

GOLD	Ted Thompson	W.A. Police	0:42.76
SILVER	Bruce Smith	OLD Fire	0:43.82
BRONZE	Danny White	N.S.W. Police	0:47.70
4th	Bill Gayther	Victoria Police	0:50.38
5th	John McCoomb	QLD Police	0:52.05

#### 50m Backstroke 69yrs Men

GOLD	John McInerney	N.S.W. Police	0:49.02
SILVER	Ron Anstee	VIC Police	0:54.71
<b>BRONZE</b>	Ron Spencer	W.A. Police	1:08.81

#### 100m Backstroke 29yrs Men

GOLD	Paul Nayler	W.A. Police	1:26.91	
SILVER	Jeremy Petersen	W.A. Police	1:33.42	

## 100m Backstroke 29yrs Women

GOLD	Therese Kearney	S.A. Police	1:16.65
SILVER	Janelle Snigg	S.A. Police	1:16.78



BRONZE	Elissa Patterson	W.A. Police	1:21.49	GOLD	Rachel Greene	W.A. Police	0:40.10
100m Ba	ckstroke 39yrs M	len		SILVER	Janelle Snigg	S.A. Police	0:42.55
room ba	ekstroke szyrs m			BRONZE	Elissa Patterson	W.A. Police	0:43.01
GOLD	Paul Maguire	VIC Police	1:40.84	4th	Stacey Cranwell	W.A. Police	0:43.03
	•			5th	Joanna Rayner	W.A. Police	0:50.12
100m Ba	ckstroke 39yrs W	omen/		6th	Katherine Sykes	S.A. Police	0:52.66
GOLD	Kathryn Morris	N.S.W. Corr	1:24.49	50m Bred	aststroke 39yrs M	en	
SILVER	Natalie Robertson	W.A. Police	1:26.96				
<b>BRONZE</b>	Karen Locke	A.F. Police	1:34.46	GOLD	Richard Monaghan	W.A. Fire	0:33.77
100 m D =	aleaturalea 40 N			SILVER	Wayne Woltsche	VIC Police	0:38.20
I UUM Ba	ckstroke 49yrs M	ien		BRONZE	Dean Hancock	N.S.W. Police	0:40.87
GOLD	Ken Murphy	N.S.W. Fire	1:22.44	4th	Zahed Martin	N.S.W. Police	0:42.26
SILVER	Steve Pringle	W.A. Police	1:23.04	5th	Paul Maguire	VIC Police	0:48.48
BRONZE	Neale Horsley	W.A. Police	1:27.75	50m Bree	aststroke 39yrs W	lomen	
4th	Greg Medhurst	W.A. Police	1:41.03	Join Bree	ististione Joyis VI	Omen	
5th	Warren Munns	W.A. Police	1:42.09	GOLD	Kathryn Morris	N.S.W. Police	0:45.05
100m Ba	ckstroke 49yrs W	lomen		SILVER	Rowena Lacey	QLD Police	0:49.66
700111 201	enstrone izyis ii			BRONZE	Karyn Locke	A.Federal Police	0:50.07
GOLD	Carolyn Braybrook	N.S.W. Police	1:23.07	4th	Pamela Robertson	S.A. Police	1:06.26
100m Ba	ckstroke 59yrs M	len					
				50m Bred	aststroke 49yrs M	en	
GOLD	Ted Thompson	W.A. Police	1:35.29				
SILVER	Danny White	N.S.W. Police	1:50.58	GOLD	Steve Pringle	W.A. Police	0:38.63
BRONZE	Bill Gayther	VIC Police	1:58.10	SILVER	Warren Munns	W.A. Police	0:43.75
4th	Alan Nelson	Aust Air Services	No Time	BRONZE	Greg Medhurst	W.A. Police	0:43.80
100m Ba	ckstroke 69yrs M	len		4th	lan Watson	N.S.W. Police	0:54.96
GOLD	John McInerney	N.S.W. Police	1:58.67				
SILVER	Ron Anstee	VIC Police	2:19.58	50m Bred	aststroke 49yrs W	'omen	
BRONZE	Ron Spencer	W.A. Police	3:09.00				
EOm Buo	·	100		GOLD	Carolyn Braybrook	N.S.W. Police	0:45.01
50m Bred	iststroke 29yrs N	nen		SILVER	Sylma Malyschko	S.A. Police	0:50.80
GOLD	Paul Nayler	W.A. Police	0:35.73	50m Bred	aststroke 59yrs M	en	
SILVER	Jeremy Petersen	W.A. Police	0:37.38				
<b>BRONZE</b>	Todd Bowler	W.A. Police	0:40.76	GOLD	Peter McMonagle	QLD Fire	0:37.62
50m Bred	aststroke 29yrs W	Vomen		SILVER	Bruce Smith	QLD Fire	0:42.42
				BRONZE	Ted Thompson	W.A. Police	0:45.20
				T. Control of the Con			



4th	John McCoomb	QLD Police	0:52.44	SILVER	Ted Thompson	W.A. Police	1:40.64
5th	Danny White	N.S.W. Police	0:52:43	<b>BRONZE</b>	Danny White	N.S.W. Police	1:49.01
EOm Bros	estatualea 60mm M			4th	Bruce Smith	QLD Fire	1:49.41
Sum Bred	iststroke 69yrs M	en		100m Bre	eaststroke 69yrs N	1en	
GOLD	Gordon Williams	N.S.W. Police	0:55.11	GOLD	Gordon Willliams	N.S.W. Police	2:00.63
	Ron Spencer	W.A. Police	Disq	50m Butt	erfly 29yrs Men		
100m Bre	aststroke 29yrs N	⁄len			,,,		
				GOLD	Konrad Seidl	W.A. Police	0:29.53
GOLD	Paul Nayler	W.A. Police	1.21.11	SILVER	Paul Nayler	W.A. Police	0:30.16
SILVER	Jeremy Petersen	W.A. Police	1.24.45	<b>BRONZE</b>	Jeremy Petersen	W.A. Police	0:39.92
BRONZE	Todd Bowler	W.A. Police	1.31.01	50 D	•		
100m Br	eaststroke 29yrs l	Nomen		50m Butt	erfly 29yrs Wome	n	
GOLD	Innalla Cuina	C A Dolino	1:31.04	GOLD	Elissa Patterson	W.A. Police	0:32.61
SILVER	Janelle Snigg Stacey Cranwell	S.A. Police W.A. Police	1:31.04	SILVER	Jaime Naera	Aust Nursing Fed	0:33.00
BRONZE	Joanna Rayner	W.A. Police	1:49.30	<b>BRONZE</b>	Janelle Snigg	S.A. Police	0:33.07
DITOTAL	Therese Kearney	S.A. Police	Disq	4th	Rachel Green	W.A. Police	0:33.43
	•		Disq	5th	Therese Kearney	S.A. Police	0:34.90
100m Bre	aststroke 39yrs N	/len		50m Butt	erfly 39yrs Men		
GOLD	Mark Etherton	W.A. Police	1:29.37		•		
SILVER	Dean Hancock	N.S.W. Police	1:32.57	GOLD	Wayne Woltsche	VIC Police	0:28.69
	Paul Maguire	Victoria Police	Disq	SILVER	Zahed Martin	N.S.W. Police	0:30.46
100m Rre	aststroke 39yrs V	Vomen		<b>BRONZE</b>	Todd Harris	QLD Police	0:30.50
room bro	usistione stylis i	Vomen		4th	Richard Monaghan	W.A. Fire	0:30.90
GOLD	Kathryn Morris	N.S.W. Corre	1:39.34	5th	Dean Hancock	N.S.W. Police	0:34.01
100m Bre	aststroke 49yrs N	1en		50m Butt	erfly 39yrs Wome	n	
GOLD	Steve Pringle	W.A. Police	1:29.41	GOLD	Kathryn Morris	N.S.W. Corr	0:34.58
SILVER	Ken Murphy	N.S.W. Fire	1:34.74	SILVER	Natalie Robertson	W.A. Police	0:35.13
<b>BRONZE</b>	Warren Munns	W.A. Police	1:35.01	<b>BRONZE</b>	Karyn Locke	Aust Federal Police	e 0:37.86
4th	Greg Medhurst	W.A. Police	1:37.78	4th	Pamela Reynolds	S.A. Police	0:52.87
	Murray Lewis	N.Z. Police	Disq	5th	Natalie Morris	W.A. Police	No Time
100m Bre	aststroke 49yrs V	Vomen		50m Butt	erfly 49yrs Men		
6015		6.4.5.11					
GOLD	Sylma Malyschko	S.A. Police	1:46.54	GOLD	Darryl Hurley	QLD Fire	0:31.82
SILVER	Gay MacFarlane	N.Z. Police	2:05.73	SILVER	Ken Murphy	N.S.W. Fire	0:33.31
100m Bre	aststroke 59yrs N	⁄len		<b>BRONZE</b>	Neale Horsley	W.A. Police	0:34.06
GOLD	Peter McMonagle	QLD Fire	1:32.02	4th	Gary Ballard	N.S.W. Police	0:34.77
	-						



5th	Graeme Field	N.S.W. Amb	0:35.36	100m Bu	tterfly 59yrs Men		
50m Butt	erfly 49yrs Wome	n		GOLD	Ted Thompson	W.A. Police	1:31.23
COLD	Coul a Day Israel	N.C.W.D.P.	0.26.10	SILVER	Danny White	N.S.W. Police	1:47.10
GOLD SILVER	Carolyn Braybrook	N.S.W. Police	0:36.19 0:46.59		•	14.5.W.1 Office	1.17.110
	Sylma Malyschko	S.A. Police	0:46.59	50m Free	estyle 29yrs Men		
50m Butt	erfly 59yrs Men			GOLD	Paul Nayler	W.A. Police	0:27.16
				SILVER	Konrad Seidl	W.A. Police	0:28.80
GOLD	Ted Thompson	W.A. Police	0:35.63	<b>BRONZE</b>	Jeremy Petersen	W.A. Police	0:30.56
SILVER	Danny White	N.S.W. Police	0:46.25	4th	Todd Bowler	W.A. Police	0:30.68
BRONZE	Bill Gayther	VIC Police	0:52.98				
	•		0.52.50	50m Free	estyle 29yrs Wome	n	
50m Butt	erfly 59yrs Wome	n		601 D			
				GOLD SILVER	Jaime Naera Therese Kearney	Aust Nursing Fed S.A. Police	0:29.96
GOLD	Merron George	VIC Nursing Fed	0:57.00	BRONZE	Janelle Snigg	S.A. Police	0:30.94 0:30.95
50 D44	aufler Corma Man	_		4th	Rachel Greene	W.A. Police	0:30.33
50m Butt	erfly 69yrs Men			5th	Elissa Patterson	W.A. Police	0:31.57
				6th	Joanna Rayner	W.A. Police	0:38.17
GOLD	John McInerney	N.S.W. Police	0:59.03				
100m Ru	tterfly 29yrs Men			50m Free	estyle 39yrs Men		
i oonii bu	iterity 29yrs Men						
GOLD	Paul Nayler	W.A. Police	1:12.26	GOLD	Todd Harris	QLD Police	0:28.27
	•		1.12.20	SILVER	Paul Eddington	N.Z.Police	0:30.47
100m Bu	tterfly 39yrs Wom	en		BRONZE	Dean Hancock	N.S.W. Police	0:31.17
				4th	Paul Isherwood	S.A. Police	0:34.89
GOLD	Jaime Naera	Aust Nursing Fed	1:15.13	5th	Paul Maguire Zahed Martin	VIC Police N.S.W. Police	0:35.14
SILVER	Elissa Patterson	W.A. Police	1:16.63		Wayne Woltsche	VIC Police	Disq Disq
<b>BRONZE</b>	Janelle Snigg	S.A. Police	1:20.39		•		Disq
100m Bu	tterfly 39yrs Men			50m Free	estyle 39yrs Wome	'n	
GOLD	Zahed Martin	N.S.W. Police	1:11.20	GOLD	Kathryn Morris	N.S.W. Corr	0:30.14
SILVER	Dean Hancock	N.S.W. Police	1:30.46	SILVER	Natalie Robertson	W.A. Police	0:31.35
100m B.	staufly 20vya Way			<b>BRONZE</b>	Karyn Locke	Aust Federal Police	e 0:33.47
TOUM BUT	tterfly 39yrs Wom	en		4th	Rowena Lacey	QLD Police	0:36.25
COLD	V LL.	A of Follow I Dollar	. 1 20 21	5th	Pamela Reynolds	S.A. Police	0:39.41
GOLD	Karyn Locke	Aust Federal Police	2 1:30.31	50m Free	estyle 49yrs Men		
100m Bu	tterfly 49yrs Men				•		
				GOLD	Darryl Hurley	QLD Fire	0:27.71
GOLD	Darryl Hurley	QLD Fire	1:13.65	SILVER	Ken Murphy	N.S.W. Fire	0:30.52
SILVER	Ken Murphy	N.S.W. Fire	1:25.91	<b>BRONZE</b>	Gary Ballard	N.S.W. Police	0:30.56



4th	Neale Horsley	W.A. Police	0:31.12	SILVER	Elissa Patterson	W.A. Police	1:06.61
5th	Warren Munns	W.A. Police	0:31.99	BRONZE	Janelle Snigg	S.A. Police	1:09.03
6th	Duncan Fairbairn	Australia Customs	0:32.10	4th	Joanna Rayner	W.A. Police	1:27.39
7th	Greg Medhurst	W.A. Police	0:32.86	100 5	ŕ		
8th	Phil Maynard	S.A. Police	0:39.35	100m Fre	eestyle 39yrs Men		
50m Free	style 49yrs Wom	en		GOLD	Wayne Woltsche	VIC Police	0:59.64
				SILVER	Todd Harris	OLD Police	1:04.22
GOLD	Carolyn Braybrook	N.S.W. Police	0:33.73	BRONZE	Zahed Martin	N.S.W. Police	1:06.34
SILVER	Sylma Malyschko	S.A. Police	0:37.08	4th	Richard Monaghan	W.A. Fire	1:08.64
BRONZE	Gay MacFarlane	N.Z. Police	0:42.01	5th	Dean Hancock	N.S.W. Police	1:09.94
	,			6th	Paul Maguire	VIC Police	1:20.82
50m Free	style 59yrs Men			7th	Paul Isherwood	S.A. Police	1:21.79
				100m Fre	estyle 39yrs Won	nen	
GOLD	Peter McMonagle	QLD Fire	0:30.39	10011110	estyle 37yl3 lloll	1011	
SILVER	Bruce Smith	QLD Fire	0:31.28	GOLD	Kathryn Morris	N.S.W. Corr	1:07.86
BRONZE	Ted Thompson	W.A. Police	0:31.54	SILVER	Natalie Robertson	W.A. Police	1:10.19
4th	John McCoomb	QLD Police	0:33.41	BRONZE	Karyn Locke	Aust Federal Police	1:18.93
5th	Danny White	N.S.W. Police	0:36.45	4th	Lyndall Shipton	VIC Ambulance	1:30.02
6th	Bill Gayther	VIC Police	0:36.91	5th	Pamela Reynolds	S.A. Police	1:36.04
7th	Alan Nelson	Aust Air Services	No Time	100m Fra	eestyle 49yrs Men		
8th	John Scott	N.S.W. Police	No Time	10011111	estyle <del>4</del> 2yl3 Mell		
50m Free	style 59yrs Wom	on .		GOLD	Darryl Hurley	QLD Fire	1:01.37
Jonnine	style Joyls Wolli	CII		SILVER	Gary Ballard	N.S.W. Police	1:08.05
GOLD	Merron George	VIC Nursing Fed	0:44.51	BRONZE	Ken Murphy	N.S.W. Fire	1:09.19
	•	vic ivaising rea	0.77.51	4th	Warren Munns	W.A. Police	1:09.76
50m Free	style 69yrs Men			5th	Neale Horsley	W.A. Police	1:10.93
				6th	Graeme Field	N.S.W. Amb	1:11.66
GOLD	Danny Sheehan	VIC Police	0:35.01	7th	Greg Medhurst	W.A. Police	1:12.99
SILVER	John McInerney	N.S.W. Police	0:36.80	8th	Duncan Fairbairn	Australia Customs	
BRONZE	Gordon Williams	N.S.W. Police	0:36.85	9th	Phil Maynard	S.A. Police	1:34.31
4th	Ron Anstee	VIC Police	0:37.65	100m Fre	estyle 49yrs Won	nen	
5th	Jim Macllwain	VIC Police	0:39.49		,		
6th	Ron Spencer	W.A. Police	0:54.47	GOLD	Sylma Malyschko	S.A. Police	1:21.87
100m Fre	estyle 29yrs Men	1		100m Fre	estyle 59yrs Men		
GOLD	Paul Nayler	W.A. Police	1:00.71	COLD	T. 1Th	MA D.P.	1 10 2 :
SILVER	Todd Bowler	W.A. Police	1:06.58	GOLD	Ted Thompson	W.A. Police	1:10.24
<b>BRONZE</b>	Jeremy Petersen	W.A. Police	1:08.39	SILVER	Peter McMonagle	QLD Fire	1:11.74
100m Eur	octulo 20ure Mar	nan		BRONZE	John McCoomb	QLD Police	1:14.95
i uuiii Fre	estyle 29yrs Wor	iieii		4th	Danny White	N.S.W. Police	1:15.67
				5th	Bruce Smith	QLD Fire 1:16.72	

John Scott

Aust Nursing Fed 1:04.71

**GOLD** 

Jaime Naera

1:20.02

N.S.W. Police



	-	_			Julius Book	The state of the s	
7th	Bill Gayther	VIC Police	1:25.58	200m Fre	estyle 49yrs Wom	en	
100m Fre	estyle 59yrs Wom	en		GOLD	Sylma Malyschko	S.A. Police	3:01.85
GOLD	Merron George	VIC Nursing Fed	1:41.40		estyle 59yrs Men		
100m Evo	_						
room Fre	estyle 69yrs Men			GOLD	Ted Thompson	W.A. Police	2:40.80
GOLD	Danny Chachan	VIC Police	1:21.34	SILVER	Danny White	N.S.W. Police	2:43.77
SILVER	Danny Sheehan Ron Anstee	VIC Police	1:25.90	<b>BRONZE</b>	Peter McMonagle	QLD Fire	2:46.51
BRONZE	Gordon Williams	N.S.W. Police	1:29.04	4th	John McCoomb	QLD Police	2:59.20
4th	Jim Macllwain	VIC Police	1:35.17	5th	John Scott	N.S.W. Police	3:00.61
5th	John McInerney	N.S.W. Police	1:37.81	6th	Bill Gayther	VIC Police	3:07.80
6th	Ronald Spencer	W.A. Police	2:18.74	200m Era	estyle 59yrs Wom	an	
	•	W.A. FOIICE	2.10.74	200111 F16	estyle syyls wolli	en	
200m Fre	estyle 29yrs Men			GOLD	Merron George	VIC Nursing Fed	3:46.95
GOLD	Todd Bowler	W.A. Police	2:38.66	200m Fre	estyle 69yrs Men		
200m Fre	estyle 29yrs Wom	en		GOLD	Danny Sheehan	VIC Police	3:06.84
				SILVER	Gordon Williams	N.S.W. Police	3:16.22
GOLD	Jaime Naera	Aust Nursing Fed	2:28.99	BRONZE	Ron Anstee	VIC Police	3:21.45
SILVER	Therese Kearney	S.A. Police	2:40.23	4th	John Irvine	Australia Customs	
<b>BRONZE</b>	Katherine Sykes	S.A. Police	4:06.23	5th	John McInerney	N.S.W. Police	3:40.16
200m Fre	estyle 39yrs Men			6th	Jim MacIlwain	VIC Police	3:45.12
GOLD	Dean Hancock	N.S.W. Police	2:33.53	400m Fre	estyle 29yrs Men		
SILVER	Richard Monaghan	W.A. Fire 2:36.52	2.55.55				
BRONZE	Paul Maguire	VIC Police3:10.95		GOLD	Todd Bowler	W.A. Police	5:53.58
200m Fre	estyle 39yrs Wom	en		400m Fre	estyle 29yrs Wom	en	
6015				GOLD	Jaime Naera	Aust Nursing Fed	5:16.02
GOLD	Kathryn Morris	N.S.W. Corr	2:31.23	SILVER	Elissa Patterson	W.A. Police	5:34.93
SILVER	Karyn Locke	Aust Federal Police		400m Fue	actula 20us Man		
BRONZE	Lyndall Shipton	VIC Ambulance	3:09.77	400m Fre	estyle 39yrs Men		
200m Fre	estyle 49yrs Men			GOLD	Dean Hancock	N.S.W. Police	5:27.66
				SILVER	Paul Maguire	VIC Police	6:43.94
GOLD	Darryl Hurley	QLD Fire	2:17.86		-		0.43.74
SILVER	Ken Murphy	N.S.W. Fire	2:34.62	400m Fre	estyle 39yrs Wom	en	
BRONZE	Gary Ballard	N.S.W. Police	2:41.26				
4th	Greg Medhurst	W.A. Police	2:42.41	GOLD	Kathryn Morris	N.S.W. Corr	5:16.18 GR
5th	Graeme Field	N.S.W. Amb	2:42.77	SILVER	Karyn Locke	Aust Federal Police	5:52.90
6th	Warren Munns	W.A. Police	2:44.96	400m Fre	estyle 49yrs Men		
7th	Duncan Fairbairn	Australia Customs	3:16.41		, ,		



GOLD	Darryl Hurley	QLD Fire	4:58.66	5th	Pamela Reynolds	S.A. Police	16:09.90
SILVER	Ken Murphy	N.S.W. Fire	5:40.44	800m Fre	eestyle 49yrs Men		
<b>BRONZE</b>	Greg Medhurst	W.A. Police	5:46.62	000111116	estyle 42yls Mell		
4th	Warren Munns	W.A. Police	6:04.33	GOLD	Darryl Hurley	QLD Fire	10:31.69
5th	Steve Pringle	W.A. Police	6:17.76	SILVER	Greg Medhurst	W.A. Police	11:55.40
6th	Gary Ballard	N.S.W. Police	6:29.63	BRONZE	Ken Murphy	N.S.W. Fire	12:12.91
400m Fre	estyle 49yrs Wom	en		4th	Warren Munns	W.A. Police	12:37.17
GOLD	Sylma Malyschko	S.A. Police	6:19.54	800m Fre	estyle 49yrs Wom	nen	
400m Fre	estyle 59yrs Men			GOLD	Sylma Malyschko	S.A. Police	12:41.13
GOLD	Ted Thompson	W.A. Police	5:43.87	800m Fre	eestyle 59yrs Men		
SILVER	Danny White	N.S.W. Police	5:54.33	GOLD	Danny White	N.S.W. Police	11:50.34
BRONZE	Bill Gayther	VIC Police	6:27.62	SILVER	Ted Thompson	W.A. Police	11:50.61
4th	John Scott	N.S.W. Police	6:34.07	BRONZE	Bill Gayther	VIC Police	13:30.80
5th	John McCoomb	QLD Police	6:38.53		•		13.30.00
400m Fre	estyle 59yrs Wom	en		800m Fre	eestyle 59yrs Wom	nen	
	•			GOLD	Merron George	VIC Nursing Fed	16:18.04
GOLD	Merron George	VIC Nursing Fed	7:55.69	800m Fre	eestyle 69yrs Men		
400m Fre	estyle 69yrs Men			GOLD	Gordon Williams	N.S.W. Police	15:02.17
COLD	D (I I	VII.C D. II.		SILVER	Ron Anstee	VIC Police	15:02.17
GOLD SILVER	Danny Sheehan Gordon Williams	VIC Police N.S. W. Police	6:39.74 6:54.98	BRONZE	Jim MacIlwain	VIC Police	17:00.36
BRONZE	Ron Anstee	VIC Police	7:14.84				17.00.50
4th	John Irvine	Australia Customs		200m Ind	liv Medley 29yrs N	1en	
5th	Jim MacIlwain	VIC Police	8:27.30	GOLD	David Navday	WA Delice	2.44.04
000m Fra	actuala 20una Mana			SILVER	Paul Nayler Jeremy Petersen	W.A. Police W.A. Police	2:44.84 2:58.68
800m Fre	estyle 29yrs Wom	еп		BRONZE	Todd Bowler	W.A. Police	2:59.55
GOLD	Jaime Naera	Aust Nursing Fed	10:37.88				2.59.55
		Aust Nursing Feu	10.37.00	200m Ind	liv Medley 29yrs V	Vomen	
800m Fre	estyle 39yrs Men			GOLD	Jaime Naera	Aust Nursing Fed	2:45.73
GOLD	Dean Hancock	N.S.W. Police	11:13.65	SILVER	Therese Kearney	S.A. Police	2:49.08
SILVER	Mark Etherton	W.A. Police	12:14.01	BRONZE	Elissa Patterson	W.A. Police	2:49.26
BRONZE	Paul Maguire	VIC Police	13:43.10	4th	Janelle Snigg	S.A. Police	2:50.85
	-		.57.57.7	200m Inc	liv Medley 39yrs N	1en	
800m Fre	estyle 39yrs Wom	en		200111 111u	iiv mealey 39yrs n	nen	
GOLD	Kathryn Morris	N.S.W. Corr	10:38.68	GOLD	Wayne Wolsche	VIC Police	2:44.02
SILVER	Natalie Morris	W.A. Police	10:39.13	SILVER	Zahed Martin	N.S.W. Police	2:54.80
<b>BRONZE</b>	Karyn Locke	Aust Federal Police	12:11.65	<b>BRONZE</b>	Dean Hancock	N.S.W. Police	3:05.71
4th	Lyndall Shipton	VIC Ambulance	13:34.67				



200m Ind	iv Medley 39yrs W	lomen		BRONZE	NSW Police	N.S.W. Police	2:17.49
GOLD	Kathryn Morris	N.S.W. Corr	2:55.77	200m Fre	estyle Relay-160+	- Men	
SILVER BRONZE 4th	Natalie Robertson Karyn Locke Pamela Reynolds	W.A. Police Aust Federal Police S.A. Police	3:06.14 2 3:07.20 Disq	GOLD SILVER BRONZE	NSW Police WA Police Qld Firies	N.S.W. Police W.A. Police QLD Fire	2:06.65 2:07.79 No Time
200m Ind	iv Medley 49yrs N	len			estyle Relay-200+		NO TIME
GOLD SILVER BRONZE 4th	Ken Murphy Neale Horsley Gary Ballard Steve Pringle	N.S.W. Fire W.A. Police N.S.W. Police W.A. Police	2:57.01 3:00.93 3:02.12 3:12.52	GOLD SILVER BRONZE	Qld Firies NSW Police Victoria Police	QLD Fire N.S.W. Police VIC Police	2:02.29 2:16.81 2:27.95
200m Ind	iv Medley 49yrs W			4th 5th	Flames NSW Police 2	Australia Customs N.S.W. Police	2:31.04 2:39.54
GOLD SILVER	Carolyn Braybrook Sylma Malyschko	N.S.W. Police S.A. Police	3:03.72 3:36.34		estyle Relay-70+		
200m Ind	iv Medley 59yrs N	len		GOLD SILVER	WA Police Snails	W.A. Police S.A. Police	4:49.76 5:38.18
GOLD SILVER	Ted Thompson Danny White	W.A. Police N.S.W. Police	3:09.27 3:23.11	400m	Freestyle Relay -	-120+ Men	
BRONZE	Bill Gayther	VIC Police	4:08.57	GOLD SILVER	WA Police Qld Police	W.A. Police QLD Police	4:34.22 No Time
200m Ind	iv Medley 9yrs Wo	omen			estyle Relay-160 l		NO TIME
GOLD	Merron George	VIC Nursing Fed	4:27.10	400111116	estyle heldy-100 l	VICII	
200m Fre	estyle Relay-70+	Women		GOLD SILVER	WA Police NSW Police	W.A. Police N.S.W. Police	4:53.72 5:07.26
GOLD SILVER	WA Police Snails	W.A. Police S.A. Police	2:05.18 2:26.15	400m Fre	estyle Relay-200+	- Men	
200m Fre	estyle Relay –120	+ Men		GOLD SILVER	Qld Firies NSW Police	QLD Fire N.S.W. Police	4:53.06 5:19.88
GOLD SILVER BRONZE	Victoria Police Bubbles Victoria Sharks	VIC Police S.A. Police VIC Police	2:12.06 2:13.45 2:14.26	BRONZE 4th 5th	Victoria Police NSW Police 22 Flames	VIC Police N.S.W. Police Australia Customs	5:50.07 5:56.66
200m Fre	estyle Relay-120+	- Women		6th	WA Police	W.A. Police	No Time
GOLD SILVER	WA Police Perth Friends	W.A. Police W.A. Police	1:55.66 2:11.08	200m Me	<b>dley Relay –120+</b> WA Police	<b>Men</b> W.A. Police	2:17.55
				GOLD	WA FUILLE	VV.A. FUIICE	2.17.33



200m Medley R	Relav-120+	Women
---------------	------------	-------

 GOLD
 WA Police
 W.A. Police
 2:28.86

 SILVER
 Snails
 S.A. Police
 2:40.30

 BRONZE
 NSW Ambo's
 N.S.W. Amb
 2:44.62

#### 200m Medley Relay-160+ Men

GOLDWA PoliceW.A. Police2:28.48SILVERNSW PoliceN.S.W. Police2:36.24BRONZEVictoria PoliceVIC Police2:39.28

#### 200m Medley Relay- 200+ Men

GOLDNSW PoliceN.S.W. Police2:41.15SILVERVictoria PoliceVIC Police3:09.17Qld FiriesQueensland FireDisq

## SWIMMING OPEN WATER

#### Female Open

GOLDJaime NaeraAust Nursing Fed21m 35secSILVERElissa PattersonW.A. Police24m 07secBRONZETherese KearneyS.A. Police24m 55sec

#### Male Open

**GOLD** Jeremy Petersen W.A. Police 29m 00sec

#### Male Over 30

GOLDWayne WoltscheVIC Police22m 25secSILVERPaul MaguireVIC Police28m 18secBRONZEHeath CayVIC Police32m 20sec

#### Male Over 35

GOLDDean HancockN.S.W. Police24m 20secSILVERMark EthertonW.A. Police27m 22sec

**BRONZE** Ian Jansen W.A. Police 31m 17sec

#### **Male Over 40**

GOLDKen MurphyN.S.W. Fire25m 33secSILVERLaurie AllenVIC Police31m 25sec

#### Male Over 45

GOLD Darryl Hurley QLD Fire Brigade 21m 50sec
SILVER Warren Munns W.A. Police 25m 30sec

#### Male Over 50

GOLDTed ThompsonW.A. Police24m 50secSILVERDanny WhiteN.S.W. Police25m 08sec

#### Male Over 55

GOLDJohn ScottN.S.W. Police29m 50secSILVERBill GaytherVIC Police30m 45sec

#### Male Over 60

GOLDGordon WilliamsN.S.W. Police30m 49secSILVERJohn IrvineAust Customs32m 13sec

## **TOUGHEST COMPETITOR ALIVE**

#### **Overall Winners**

GOLDDarren BoyleNew South Wales CorrectionsSILVERTodd BowlerWestern Australia PoliceBRONZEJohn HassettNew South Wales Police

#### Men Open

GOLDTodd BowlerWestern Australia PoliceSILVERDavid WilliamsSouth Australia Police



Men	30	years	+
-----	----	-------	---

GOLDDarren BoyleNew South Wales CorrectionsSILVERPaul EddingtonNew Zealand PoliceBRONZEAaron SweetVictoria Corrections4thAaron DugganNew Zealand Police

#### Men 35 Years +

GOLDJohn HassettNew South Wales PoliceSILVERDarrin KerrQueensland FireBRONZEGavin ClarkeQueensland Corrective Service

**4th** Mark Nieass South Australia Fire Service

#### Female 40 Years +

**GOLD** Laura Mellows New South Wales Country Fire

#### Men 40 Years +

**GOLD** Joe Beshara South Australia Metro Fire

#### Female 45 years +

**GOLD** Barbara Etter Northern Territory Police

**SILVER** Susan Lucas South Australia Police

#### Men 45 Years +

**GOLD** David Vaughan New South Wales Fire Brigade

#### Men 50 Years +

GOLDRobert BenjaminWestern Australia Airport FireSILVERLindsay DuncanNew Zealand Police

#### Men 55 Years +

**GOLD** Arnold Jenkins Western Australia Police

# TRACK AND FIELD TRACK

#### 100m Sprint Women 18 - 29 yrs

**GOLD** Alison Spong N.S.W. Fire Brigade 13.48sec

SILVER	Emma McLoughlin	W.A. Police	14.04sec
BRONZE	Aleisha Sutton	W.A. Police	14.40sec

#### 100m Sprint Women 30 - 34 yrs

GOLD	Kristin Enman	S.A.Police	15.36sec
SILVER	Julie Folev	W.A. Police	16.91sec

#### 100m Sprint Women 35 - 39 yrs

GOLD	Ann Heitman	W.A. Police	14.00sec
SILVER	Wendy Booth	S.A. Police	14.28sec
<b>BRONZE</b>	Ingrid Lewis	N.S.W. Police	16.40sec

#### 100m Sprint Women 45 - 49 yrs

GOLD	Susan Lucas	S.A. Police	16.97sec

#### 100m Sprint Male 18 - 29 yrs

GOLD	Stephen Stingemore	W.A. Police	12.86sec
SILVER	David Sim	W.A. Police	13.06sec
<b>BRONZE</b>	Darryn Jones	W.A. Police	13.33sec

#### 100m Sprint Male 30 - 34 yrs

GOLD	John Deleo	W.A. Police	11.32sec
SILVER	Peter Crane	VIC Ambulance Ser	11.40sec
BRONZE	Dean Justice	N.S.W. Sheriffs	12.29sec

#### 100m Sprint Male 35 - 39 yrs

GOLD	Paul Harris	VIC Police	12.13sec
SILVER	Martin Campbell	W.A. Police	12.15sec
BRONZE	John Skrivanic	N S W Police	12 23sec

#### 100m Sprint Male 40 - 44 yrs

GOLD	Bernie Smith	VIC Ctry Fire Auth	12.18sec
SILVER	lan Frater	N.S.W. Police	12.33sec
<b>BRONZE</b>	Dean Bertram	VIC Police	13.39sec

#### 100m Sprint Male 45 - 49 yrs

GOLD	Charles Hill-Brown	S.A. Police	13.38sec
SILVER	Martin Schot	QLD Ambulance	13.71sec
<b>BRONZE</b>	David Wilkins	VIC Police	14.31sec



#### 100m Sprint Male 50 - 54 yrs

GOLD	Paul Hurney	N.S.W. Police	12.39sec
SILVER	Garrie Watt	N.S.W. Police	14.49sec
<b>BRONZE</b>	Peter Quick	N.S.W. Police	14.67sec

#### 100m Sprint Male 55 -59 yrs

GOLD	Noel George	VIC Correct Serv	14.30sec
SILVER	Dennis Lane	N.S.W. Police	14.57sec
BRONZE	Arnold Jenkins	W.A. Police	15 54sec

#### 100m Sprint Male 65 - 69 yrs

**GOLD** Peter Berry N.S.W. Police 15.31sec

#### 200m Sprint

#### 200m Sprint Women 18 - 29 yrs

GOLD	Jacqueline Crane	VIC Nursing Fed	28.32
SILVER	Alison Spong	N.S.W. Fire Brigade	28.34
<b>BRONZE</b>	Aleisha Sutton	W.A. Police	30.52
4th	Emma McLoughlin	W.A. Police	30.93
5th	Naomi Thomas	W.A. Police	34.40

#### 200m Sprint Women 30 - 34 yrs

**GOLD** Julie Foley W.A. Police 35.56sec

#### 200m Sprint Women 35 - 39 yrs

GOLD	Ann Heitman	W.A. Police	30.73sec
SILVER	Wendy Booth	S.A. Police	31.22sec

#### 200m Sprint Women 40 - 45 yrs

**GOLD** Kwok Lin Chan Hong Kong Corrs 36.14sec

#### 200m Sprint Male 18 - 29 yrs

GOLDSteve StingemoreW.A. Police27.15secSILVERDarryn JonesW.A. Police28.45sec

#### 200m Sprint Male 30 - 34 yrs

GOLD	John Deleo	W.A. Police	23.07sec
SILVER	Peter Crane	VIC Ambulance Se	r 24.43sec
<b>BRONZE</b>	Dean Justice	N.S.W. Sheriffs	26.36sec
4th	Paul Eddington	N.Z. Police	26.92sec

#### 200m Sprint Male 35 - 39 yrs

GOLD	Paul Harris	VIC Police	25.84sec
SILVER	John Skrivanic	N.S.W. Police	26.59sec
<b>BRONZE</b>	Allan Berry	W.A. Police	27.39sec
4th	John Hassett	N.S.W. Police	27.41sec

#### 200m Sprint Male 40 - 44 yrs

GOLD	Bernie Smith	VIC Ctry Fire Auth	25.72sec
SILVER	lan Frater	N.S.W. Police	25.99sec

#### 200m Sprint Male 45 - 49 yrs

GOLD	Charles Hill- Brown	S.A. Police	28.15sec
SILVER	Martin Schot	QLD Ambulance	29.51sec
BRONZE	Stephen Clark	W.A. Police	31.74sec

#### 200m Sprint Male 50 - 54 yrs

GOLD	Paul Hurney	N.S.W. Police	26.22sec
SILVER	Peter Quick	N.S.W. Police	31.07sec
BRONZE	Garrie Watt	N.S.W. Police	33.26sec

#### **200m Sprint Male 55 -59 yrs**

GOLD	Noel George	VIC Corrs Service	31.71sec
SILVER	Arnold Jenkins	W.A. Police	36.37sec

#### 200m Sprint Male 65 - 69 yrs

GOLD	Alan Pollock	N.S.W. Police	30.98sec
SILVER	Peter Berry	N.S.W. Police	32.19sec

#### 400m Run

#### 400m Run Women 18 – 29 yrs

GOLD	Jacqueline Crane	VIC Nursina Fed	1:01.75

#### 400m Run Women 30 – 34 yrs

**GOLD** Julie Foley W.A. Police 1:25.11

#### 400m Run Women 35 -39 yrs

**GOLD** Wendy Booth S.A. Police 1:12.12



400m Ru	n Women 40 – 44 j	yrs		800m Ru	n		
GOLD	Kwok-Lin Chan	Hong Kong Corrs	1:16.73	800m Ru	n Women 30 – 34 y	yrs	
400m Ru	n Male 18 –29 yrs			GOLD	Julie Foley	W.A. Police	3:05.77
GOLD	Stephen Stingemore	W.A. Police	0:59.11	800m Ru	n Women 35 –39		
SILVER	David Sim	W.A. Police	1:02.25	GOLD	Wendy Booth	S.A. Police	2:46.04
400m Ku	n Male 30 –34 yrs			800m Ru	n Women 40 – 44 y	yrs	
GOLD SILVER	John Deleo Paul Eddington	W.A. Police N.Z. Police	0:49.50 0:57.97	GOLD	Colly Chan	Hong Kong Corrs	3:10.30
BRONZE	David Smith	W.A. Police	0:59.53	800m Ru	n Male 18 –29 yrs		
400m Ru GOLD	<b>n Male 35 – 39 yrs</b> John Skrivanic	N.S.W. Police	0:57.48	GOLD SILVER	Stephen Stingemore Darren Jones	W.A. Police W.A.Police	2:08.93 2:43.71
SILVER BRONZE	Paul Harris  Darren Hammond	VIC Police W.A. Police	0:59.47 1:00.18	800m Ru	n Male 30 –34 yrs		
400m Ru	n Male 40 – 44 yrs			GOLD SILVER BRONZE	Todd Ingraham David Smith	W.A. Police W.A. Police N.Z. Police	2:09.03 2:18.67
GOLD	Bernie Smith	VIC Country Fire	0:58.66		Paul Eddington		2:31.38
400m Ru	n Male 45 – 49 yrs			800m Ku	n Male 35 – 39 yrs		
GOLD SILVER	Charles Hill – Brown Chi-Keung Lam	S.A. Police Hong Kong Corrs	1:05.11 1:12.08	GOLD SILVER BRONZE	Martin Church Brett Adamson Darren Hammond	N.S.W. Police VIC Police W.A. Police	2:22.78 2:59.41 2:30.08
400m Ru	n Male 50 – 54 yrs			800m Ru	n Male 45 – 49 yrs		
GOLD SILVER BRONZE	Paul Hurney Mike Morrissey Woon-Cheung So	N.S.W.Police N.Z. SearchRescue Hong Kong Corrs		GOLD SILVER	Chi-Keung Lam Stephen Clarke	Hong Kong Corrs W.A. Police	2:35.89 2:59.41
400 m Ru	ın Male 55 – 59 yr:	5		800m Ru	n Male 50 – 54 yrs		
GOLD SILVER	Arnold Jenkins Kin-Wo Yau	W.A. Police Hong Kong Corrs	1:13.43 1:16.78	GOLD SILVER BRONZE	Mike Morrissey Woon-Cheung So Chuen Kwok	N.Z. SearchRescue Hong Kong Corrs Hong Kong Corrs	2:48.55
400 m Ru	ın Male 65 - 69 yrs			4th	Amarjeet Sidhu	Hong Kong Corrs	3:25.37
GOLD	Alan Pollock	N.S.W. Police	1:07.09	800 m Ru	ın Male 55 – 59 yrs	5	
SILVER	Peter Berry	N.S.W. Police	1:24.91	GOLD SILVER	Kin-Wo Yau Arnold Jenkins	Hong Kong Corrs W.A. Police	3:09.85 3:13.97



800 m Ru	n Male 60 – 64 yr.	S		SILVER BRONZE	Warwick Cook Geoffrey Luscombe	VIC Police N.S.W. Police	5:50.38 5:53.22
GOLD	Albert Carse	W.A. Police	2:31.69	1500m R	un Male 50 - 54 yr	'S	
800 m Ru	n Male 65 - 69 yrs	5			,		
				GOLD	Mike Morrissey	N.Z. Search Rescue	
GOLD	Alan Pollock	N.S.W. Police	2:43.39	SILVER BRONZE	Russell Johnson Woon-Cheung So	VIC Country Fire Hong Kong Corrs	4:52.02
1500m R	un					5 5	5:20.05
1500m R	un Women 30 – 34	4 vrs		1500m K	un Male 55 - 59 yr	S	
		•		GOLD	Kin-Wo Yau	Hong Kong Corrs	6:04.14
GOLD	Julie Foley	W.A. Police	6:48.44	1500m R	un Male 60 - 64 yr	· ·	
1500m R	un Women 35 – 39	9 yrs		150011111	an marc oo or yr	3	
GOLD	Wendy Booth	S.A. Police	5:43.58	GOLD	Albert Carse	W.A. Police	4:52.44
SILVER	Dolyne Divino	QLD Police	5:48.43				
	ŕ		51.167.15	5000m R	un		
i Suulli K	un Women 40 – 44	4 yrs		5000m R	un Women 35 – 39	9 yrs	
GOLD	Lauretta Mellows	N.S.W. Fire	5:32.89				
SILVER	Kwok-Lin Chan	Hong Kong Corrs	6:15.30	GOLD	Wendy Booth	S.A. Police	22:25.55
1500m R	un Women 50 - 54	yrs		5000m R	un Women 40 – 44	1 yrs	
GOLD	Pam Minahan	W.A. Police	6:48.45	GOLD	Kwok-Lin Chan	Hong Kong Corrs	23:07.78
1500m R	un Male 18 - 29 yr	<b>'</b> C		SILVER	Jillian Pearce	S.A. Police	26:21.43
150011111	un maic 10 27 yi	•		5000m R	un Male 18 - 29 yr	s	
GOLD	Stephen Stingemore	W.A. Police	4:17.92				
SILVER	Troy Gildersleeve	W.A. Police	5:00.23	GOLD	Stephen Stingemore	W.A. Police	16:46.99
1500m R	un Male 30 - 34 yr	's		5000m R	un Male 30 - 34 yr	S	
GOLD	Todd Ingraham	W.A. Police	4:18.67	GOLD	Paul Jackson	QLD Ambulance	16:37.24
SILVER	Paul Jackson	QLD Ambulance	4:28.40	SILVER	Ming-Sang Chung	Hong Kong Corrs	19:02.14
BRONZE	David Smith	W.A. Police	4:44.40	BRONZE	Dave Smith	W.A. Police	19:08.59
1500m R	un Male 35 – 39 yı	rs		4th	Jason McCoomb	QLD Police	19.22.98
	·			5000m R	un Male 35 – 39 yı	rs	
GOLD	Martin Church	N.S.W. Police	4:49.25	COLD	Mantin Charle	N.C.W.D.P.	10.41.00
SILVER	Brett Adamson	VIC Police	4:53.20	GOLD SILVER	Martin Church Rob Scantlebury	N.S.W. Police W.A. Police	19:41.09 19:44.99
BRONZE	Rob Scantlebury	W.A. Police	5:13.48		ŕ		12.77.22
1500m R	un Male 45 - 49 yr	'S		SUUUM K	un Male 45 - 49 yr	5	

**GOLD** 

Hong Kong Corrs 5:12.11

**GOLD** 

Chi-Keung Lam

Martin Schot

19:43.51

QLD Ambulance



SILVER	Warwick Cook	VIC Police	22:33.44
BRONZE	Murray Lewis	N.S.W. Police	24:09.75

#### 5000m Run Male 50 - 54 yrs

GOLD	Mike Morrissey	N.Z. Search	17:37.07
SILVER	Russell Johnson	VIC Country Fire	19:17.19
<b>BRONZE</b>	Woon-Cheung So	Hong Kong Corrs	20:13.55
4th	Tim Masters	N.Z. Police	20:58.47
5th	Chuen Kwok	Hong Kong Corrs	23:01.90
6th	Amarjeet Sidhu	Hong Kong Corrs	24:01.38

#### 5000m Run Male 55 - 59 yrs

GOLD	Kin-Wo Yau	Hong Kong Corrs	22:52.81

#### 5000m Run Male 60 - 64 yrs

**GOLD** Albert Carse W.A. Police 18:47.03

## **H**URDLES

100m

#### 100m Hurdles Women 18 - 29 yrs

GOLD	Emma McLoughlin	W.A. Police	17.95sec
SILVER	Aleisha Sutton	W.A. Police	20.01sec
<b>BRONZE</b>	Alison Spong	N.S.W. Fire	20.75sec

#### 100m Hurdles Women 30 - 34 yrs

**GOLD** Kristin Enman S.A. Police 21.18sec

#### 100m Hurdles Women 35 -39 yrs

**GOLD** Ann Heitman W.A. Police 18.37sec

110m Hurdles Men 30 - 34 yrs

**GOLD** Kim Mahony W.A. Police 19.69sec

110m Hurdles Male 35 –39 yrs

**GOLD** Martin Campbell W.A. Police 19.68sec

**SILVER** Jeffrey Bruynesteyn QLD Police 21.45sec

110m Hurdles Male 40 - 44 yrs

**GOLD** Dean Bertram VIC Police 25.14sec

110m Hurdles Male 45 – 49 yrs

**GOLD** David Wilkins VIC Police 24.01sec

80m Hurdles Male 65 –69 yrs

**GOLD** Peter Berry N.S.W. Police 17.93sec

400m Hurdles

400m Hurdles Men 30 - 34 yrs

**GOLD** Kim Mahony W.A. Police 1:26.60sec

400m Hurdles Male 40 - 44 yrs

**GOLD** Dean Bertram VIC Police 1:51.31sec

300m Hurdles Male 65 -69 yrs

**GOLD** Peter Berry N.S.W. Police 1:02.33sec

## 3000m Race Walk

#### 3000m Race Walk Women 40-44 yrs

**GOLD** Kwok-Lin Chan Hong Kong Corrs 27:53.87

3000m Race Walk Women 45 -49 yrs

**GOLD** Rose-Maree Hollaway Aust Nursing Fed 17:34.85

3000m Race Walk Male 50 - 54 yrs

**GOLD** Amarjeet Sidhu Hong Kong Corrs 27:53.87

3000m Race Walk Male 55 - 59 yrs

**GOLD** Arnold Jenkins W.A. Police 23:21.03



#### 3000m Race Walk Male 45 - 49 yrs

**GOLD** Geoffrey Luscombe N.S.W. Police 17:48.02 **SILVER David Wilkins** VIC Police 20:04.14 **BRONZE Garry Tuffin** W.A. Police 23:20.44

## 100m RELAY

#### 4 x 100m Relay Women 120+ yrs

**GOLD** Julie Foley

Ann Heitman

Emma McLaughlin

Aleisha Sutton W.A. Police 59.98

**SILVER** Wendy Booth

> Natalie Donnell Jillian Pearce

Cathy Van der Biezen S.A. Police 1:04.11

#### 4 x 100m Relay Women 160+ yrs

**GOLD** Kwok-Lin Chan

> **Inarid Lewis** Sonia Mangelson

Coral Young S.A. Police /

Hong Kong Corrs 1:15.84

#### 4 x 100m Relay Mixed 120+ yrs

**GOLD** Jacqueline Crane

> Peter Crane Jackie Knight

**VIC Police** Bernie Smith 58.27

#### 4 x 100m Relay Men 120+ yrs

**GOLD** John Deleo

Alan Berry

Darryn Jones

Stephen Stingemore W.A. Police 49.90

**SILVER** Ted Harman

**Brett Adamson** 

Wayne Woltsche

Graham Smith VIC Police 54.60

#### 4 x 100m Relay Men 160+ yrs

**GOLD** Dean Bertram

Paul Harris

Darren Hammond

Paul Eddington VIC Police /

> W.A. Police 50.53

**SILVER** Dean Justice

> Mike Morrissev John Skrivanic

Martin Schot N.S.W. Police 53.40

**BRONZE** Noel George

> Stephen Clarke Martin Clancy-Lowe

**VIC Corrections** Charles Hill-Brown 55.70

#### 4 x 100m Relay Male 200+ yrs

**GOLD** Paul Hurney

Geofrey Luscombe

**Garrie Watt** 

Peter Ouick N.S.W. Police 58.25

**SILVER** Kin-Wo Yau

> Chuen Kwok Woon Cheung So

Chi-Keung Lam Hong Kong Corrs 1:05.87

#### 4 x 200m Relay

#### 4 x 200m Relay Men 120+ yrs

**GOLD** Allan Berry

> John Deleo Darryn Jones

Stephen Stingemore W.A. Police 1:44.20

#### 4 x 200m Relay Men 160+ yrs

**GOLD** Dean Bertram

Paul Eddington

Darren Hammond

**Paul Harris** VIC Police /

W.A. Police 1:44.98

**SILVER** Dean Justice

> Stephen Clark Alan Pollock

> > 32



John Skrivanic N.S.W. Police 1:53.26

4 x 200m Relay Men 200+ yrs

**GOLD** Jacqueline Crane

Peter Crane

Jacqueline Knight

Bernie Smith N.S.W.Police 2:02.93

**SILVER** Kin-Wo Yau

> Chuen Kwok Woon Cheung So

Chi-Keung Lam Hong Kong Corrs 2:13.63

800m American Swedish Relay

Swedish Relay Women 120+ Yrs

**GOLD** Julie Foley

> Ann Heitman Emma McLoughlin

Aleisha Sutton W.A. Police "B" 2:20.60

Swedish Relay Mixed 120+ Yrs

**GOLD** Peter Crane

> Jacqueline Crane Jacqueline Knight

Bernie Smith VIC Ambulance/

> Fire/Hospital "A" 1:56.15

Swedish Relay Men 120+ Yrs

**GOLD** Dean Bertram

Paul Eddington

Darren Hammond

Paul Harris Mixed Boys "A" 1:51.12

**SILVER** Allan Berry

Martin Campbell

John Deleo

W.A. Police "A" 1:52.32 Rob Scantlebury

Swedish Relay Men 160+ Yrs

**BRONZE** John Hassett

> Dean Justice John Skrivanic

Alan Pollock N.S.W. Police "B" 1:55.60

Swedish Relay Men 200+ Yrs

**GOLD** Paul Hurney

Peter Ouick

Geoffrey Luscombe

**Garrie Watt** N.S.W. Police 2:10.37

**SILVER** Kin-Wo Yau

> Chuen Kwok Woon-Cheung So

Hong Kong Corrs 2:18.75 Chi Keung Lam

FIELD

**Discus Throw** 

Discus Throw Women 18 - 29 yrs

**GOLD** Aleisha Sutton W.A. Police 25.38m **SILVER** Alison Sprong N.S.W. Fire 23.44m **BRONZE Erin Forrest** VIC Sheriffs Office 19.80m

Discus Throw Women 30 - 34 yrs

**GOLD** Julie Foley W.A. Police 17.30m

Discus Throw Women 35 - 39 yrs

**GOLD Engrid Lewis** N.S.W. Police 20.00m **SILVER** Wendy Booth S.A. Police 16.96m BRONZE W.A. Police Ann Heitman 16.95m

Discus Throw Men 18 - 29 yrs

**GOLD** Dean Bentham N.S.W. Police 28.12m

Discus Throw Men 35 - 39 yrs

**GOLD** Darren Hammond W.A. Police 28.12m **SILVER** John Hassett N.S.W. Police 27.25m

Discus Throw Men 40 - 44 yrs

**GOLD** Grant Edwards Aust Federal Police 38.27m



#### Discus Throw Men 45 - 49 yrs

GOLD	Greg Webb	W.A. Police	23.60m
SILVER	David Wilkins	VIC Police	22.33m
<b>BRONZE</b>	Murray Lewis	N.Z. Police	21.82m
4th	Geoffrey Luscombe	N.S.W. Police	20.61m

#### Discus Throw Men 50 - 54 yrs

GOLD	Bob Scott	W.A. Police	27.45m
SILVER	Garrie Watt	N.S.W. Police	21.11m

#### Discus Throw Men 55 – 60 yrs

GOLD	Dennis Lane	N.S.W. Police	18.26m

#### Discus Throw Men 60 - 64 yrs

**GOLD** Charles Palframan S.A. Corrections 33.37m

## **JAVELIN THROW**

## Javelin Throw Women 18 – 29 yrs

GOLD	Aleisha Sutton	W.A. Police	29.64m
SILVER	Erin Forrest	VIC Sheriffs Office	18.46m

#### Javelin Throw Women 30 - 34 yrs

GOLD	Di Smith	W.A. Police	20.81m
SILVER	Julie Folev	W.A. Police	20.53m

#### Javelin Throw Women 35 - 39 yrs

GOLD	Linda Nimmo	W.A. Police	34.33m
SILVER	Ann Heitman	W.A. Police	21.97m
<b>BRONZE</b>	Wendy Booth	S.A. Police	20.64m
4th	Ingrid Lewis	N.S.W. Police	15.58m
5th	Jackie Knight	VIC Ambulance	11.15m

#### Javelin Throw Women 40 - 44 yrs

GOLD	Coral Young	QLD Police	22.59m
SILVER	Sonia Mangelson	S.A. Police	15.70m

#### Javelin Throw Men 35 - 39 yrs

GOLD	Martin Church	N.S.W. Police	28.12m
SILVER	Darren Hammond	W.A. Police	27.25m
<b>BRONZE</b>	Jeffrey Bruynestey	QLD Police	32.41m

#### Javelin Throw Men 40 - 44 yrs

GOLD	Dean Bertram	VIC Police	31.79m

#### Javelin Throw Men 45 - 49 yrs

GOLD	Garry Tuffin	W.A. Police	29.16m
SILVER	Dean Wilkins	VIC Police	28.48m
BRONZE	Stephen Clark	W.A. Police	25.61m
4th	Geoffrey Luscombe	N.S.W. Police	23.07m
5th	Murray Lewis	N.Z. Police	22.20m
6th	Greg Webb	W.A. Police	21.98m

#### Javelin Throw Men 50 - 54 yrs

GOLD	Bob Scott	W.A. Police	31.27m
SILVER	Garrie Watt	N.S.W. Police	18.41m

#### Javelin Throw Men 55 - 59 yrs

**GOLD** Arnold Jenkins W.A. Police 19.23m

#### Javelin Throw Men 60 - 64 yrs

GOLDCharles PalframanS.A. Corrections27.69mSILVERRon SpencerW.A. Police16.72m

**High Jump** 

#### High Jump Women 18-29 yrs

GOLD	Aleisha Sutton	W.A. Police	1.45m
SILVER	Erin Forrest	VIC Sheriffs Office	1.25m

#### High Jump Women 35 – 39 yrs

**GOLD** Ann Heitman W.A. Police 1.25m

#### High Jump Male 18 - 29 yrs

**GOLD** Dave Sim W.A. Police 1.65m



-			
High Jum	np Male 30 – 34 yı	rs	
GOLD High Jum	John Deleo <b>np Male 35 -39 yrs</b>	W.A. Police	1.82m
GOLD SILVER BRONZE	John Hassett Darren Hammond Jeffrey Bruynesteyn	N.S.W. Police W.A. Police QLD Police	1.55m 1.50m 1.45m
High Jum	np Male 40 -45 yr:	5	
GOLD	Dean Bertram	VIC Police	1.30m
High Jum	np Male 45 - 49 yr	s	
GOLD SILVER	David Wilkins Geoffrey Luscombe	VIC Police N.S.W. Police	1.55m 1.30m
High Jum	np Male 50 - 59 yr	s	
GOLD	Noel George	VIC Corrections	1.20m
High Jun	np Male 60 - 64 yr	S	
GOLD	Ron Spencer	W.A. Police	1.05m
High Jum	np Male 65 - 69 yr	S	
GOLD	Peter Berry	N.S.W. Police	1.20m
Long	<u>Jump</u>		
Long Jun	np Women 18 – 2	9 yrs	
GOLD SILVER BRONZE	Alison Sprong Emma McLoughlin Aleisha Sutton	N.S.W. Fire W.A. Police W.A. Police	5.27m 4.45m 4.11m

GOLD	Alison Sprong	N.S.W. Fire	5.27m
SILVER	Emma McLoughlin	W.A. Police	4.45m
<b>BRONZE</b>	Aleisha Sutton	W.A. Police	4.11m

## Long Jump Women 30 – 34 yrs

GOLD	Kristin Enman	S.A. Police	3.86m
SILVER	Julie Foley	W.A. Police	3.27m

## Long Jump Women 35 - 39 yrs

GOLD	Ann Heitman	W.A. Police	4.21m
SILVER	Wendy Booth	S.A. Police	4.13m

		- N	
BRONZE	Ingrid Lewis	N.S.W. Police	3.16m
Long Jun	np Women 40 - 44	yrs	
GOLD	Sonia Mangelsen	S.A. Police	2.34m
Long Jun	np Male 18 – 29 yr:	S	
GOLD	David Sim	W.A. Police	5.24m
Long Jun	np Male 35– 39 yrs	;	
GOLD SILVER BRONZE	Paul Harris Darren Hammond Jeffrey Bruyensteyn	VIC Police W.A. Police QLD Police	5.57m 5.57m 4.25m
Long Jun	np Male 40 - 44 yrs	i	
GOLD SILVER	lan Frater Dean Bertram	N.S.W. Police VIC Police	5.27m 4.05m
Long Jun	np Male 45 - 49 yrs	;	
GOLD SILVER	David Wilkins Jeffrey Wright	VIC Police N.S.W. Police	4.35m 3.54m
Long Jun	np Male 50 - 54 yrs	•	
GOLD SILVER	Garrie Watt Mike Morrissey	N.S.W. Police N.Z. SearchRescue	3.79m 3.59m
Long Jump Male 55 - 59 yrs			
GOLD	Dennis Lane	N.S.W. Police	3.00m
Long Jump Male 60 – 64 yrs			

## SHOT PUT

**GOLD** 

**GOLD** 

#### Shot Put Women 18 - 29 yrs

Ron Spencer

Long Jump Male 65 - 69 yrs

Peter Berry

**GOLD** Aleisha Sutton W.A. Police 9.49m

W.A. Police

N.S.W. Police

2.12m

3.92m



SILVER BRONZE 4th	Erin Forrest Emma McLoughlin Alison Sprong	VIC Sheriffs Office W.A. Police N.S.W. Fire	8.71m 7.90m 7.70m
Shot Put	Women 35 - 39 yrs	5	
GOLD SILVER BRONZE	Ingrid Lewis Ann Heitman Wendy Booth	N.S.W. Police W.A. Police S.A. Police	6.99m 6.94m 6.38m
Shot Put	Women 40 - 44 yrs	5	
GOLD	Sonia Mangelson	S.A. Police	8.52m
Shot Put	Men 30 - 34 yrs		
GOLD	Dean Justice	N.S.W. Sheriff's	8.02m
Shot Put	Men 35 - 39 yrs		
GOLD SILVER	John Hassett Darren Hammond	N.S.W. Police W.A. Police	8.92m 8.34m
Shot Put	Men 40 - 44 yrs		
GOLD SILVER	Grant Edwards Dean Bertram	Aust Federal Police	13.09m 7.82
SILVER	Dean Bertiani	VIC I Office	
01-1-11	Men 45 - 49 yrs	Victorice	
01-1-11		N.Z. Police W.A. Police N.S.W. Police W.A. Police VIC Police W.A. Police	8.55m 8.09m 7.65m 7.65m 7.23m 6.96m
Shot Put GOLD SILVER BRONZE 4th 5th 6th	Men 45 - 49 yrs  Murray Lewis Garry Tuffin Geoffrey Luscombe Greg Webb David Wilkins	N.Z. Police W.A. Police N.S.W. Police W.A. Police VIC Police	8.09m 7.65m 7.65m 7.23m
Shot Put GOLD SILVER BRONZE 4th 5th 6th	Men 45 - 49 yrs  Murray Lewis Garry Tuffin Geoffrey Luscombe Greg Webb David Wilkins Stephen Clark	N.Z. Police W.A. Police N.S.W. Police W.A. Police VIC Police	8.09m 7.65m 7.65m 7.23m
Shot Put  GOLD SILVER BRONZE 4th 5th 6th Shot Put  GOLD SILVER	Men 45 - 49 yrs  Murray Lewis Garry Tuffin Geoffrey Luscombe Greg Webb David Wilkins Stephen Clark  Men 50 - 54 yrs  Bob Scott	N.Z. Police W.A. Police N.S.W. Police W.A. Police VIC Police W.A. Police	8.09m 7.65m 7.65m 7.23m 6.96m

Shot Put Men 60 - 64 yrs	Shot	Put	Men	60 -	64	vrs
--------------------------	------	-----	-----	------	----	-----

GOLD	Charles Palframan	S.A. Corrections	10.78m
SILVER	Ron Spencer	W.A. Police	6.92m

## **TRIPLE JUMP**

Triple Jump	Women	18 –	29 vrs
IIIDIE JUIID	vvoilieli	10-	27 VI3

Triple Jump Women 18 – 29 yrs				
GOLD SILVER BRONZE	Alison Sprong Emma McLoughlin Aleisha Sutton	N.S.W. Fire W.A. Police W.A. Police	10.61m 9.02m 8.08m	
Triple Jui	mp Women 30 – 3	4 yrs		
GOLD	Julie Foley	W.A. Police	6.86m	
Triple Jui	mp Women 35 - 3	9 yrs		
GOLD SILVER	Wendy Booth Ann Heitman	S.A. Police W.A. Police	8.87m 8.33m	
Triple Jui	mp Women 40 - 4	4 yrs		
GOLD	Sonia Mangelsen	S.A. Police	5.37m	
Triple Jui	mp Male 35– 39 y	rs		
GOLD SILVER Triple Jui	Darren Hammond Jeffrey Bruyensteyn <b>mp Male 40 - 44 y</b>	W.A. Police QLD Police	11.06m 8.68m	

# GOLD Dean Bertram VIC Police Triple Jump Male 45 - 49 yrs

GOLD Dean Wilkins VIC Police 9.68m

Triple Jump Male 50 - 54 yrs

GOLDPeter QuickN.S.W. Police9.14mSILVERGarrie WattN.S.W. Police6.98m

Triple Jump Male 60 – 64 yrs

8.37m



**GOLD** Ron Spencer W.A. Police 4.54m

Triple Jump Male 65 - 69 yrs

**GOLD** Peter Berry N.S.W. Police 8.06m

## TEN PIN BOWLING

#### **TEAMS**

#### A Grade Teams

**GOLD** Mike Powers /

> Shane Gregorini / Dave Vos /

**Tony Walton** W.A. Police 3561

**SILVER** Peter Milne /

Michael Brayley/

Jason McConkey /

VIC Police Bernie Allan 3425

**BRONZE** Barry England /

Brian Venning / Brian Viant /

Phil Turnbull S.A. Police 3231

**B** Grade Teams

**GOLD** Brian Jovnes /

Peter Fredericks /

Luke Dick / Ray Hinds W.A. Police 3602

**SILVER** Gary Arnfield /

Jim McLaughlin /

Stephen Conroy /

Stephen Baker S.A. Police 3268

**BRONZE** Phil Parsons /

Andrew McGlashin /

Ian Traynor /

Phil Scallion VIC Police 2962

#### C Grade Teams

**GOLD** Alan Gronow /

Ken Watkins /

Vince Curulli /

Brvan Bird W.A. Police

**SILVER** Natalie Greatwood /

	James Brooker /		
	Grant Wainwright /		
	Harry Bennett	W.A. Police	3029
BRONZE	Gai Stirling /		
	Natalie Ferguson /		

Combined Police 2421

### **DOUBLES**

#### A Grade Doubles

Rita Whitby / Nicole Harris

A Grade I	Joudies		
GOLD	Luke Dick /		
	Brian Joynes	W.A. Police	2084
SILVER	Michael Brayley /		
	Peter Milne	VIC Police	1767
<b>BRONZE</b>	David Vos /		
	Shane Gregorini	W.A. Police	1752

#### **B** Grade Doubles

**GOLD** 

**BRONZE** 

**GOLD** 

	Bernie Allan	VIC Police	1814
SILVER	Stephen Conroy /		
	Jim McLaughlin	S.A. Police	1694

Jason McConkey /

Brian Venning /

Harry Bennett

Mike Powers / Tony Walton W.A. Police 1668

#### C Grade Doubles

SILVER	Barry England Alan Gronow /	VIC Police	1931
	Vince Curulli	W.A. Police	1703

**BRONZE** Grant Wainwright /

W.A. Police

#### **SINGLES**

#### A Grade Singles

GOLD	Luke Dick	W.A. Police	1061
SILVER	Jason McConkey	VIC Police	946
<b>BRONZE</b>	Brian Joynes	W.A. Police	935

#### **B** Grade Singles

GOLD	Jim McLaughlin	S.A. Police	1031
SILVER	Garry Arnfield	S.A. Police	1019
BRONZE	Barry England	S.A. Police	903

#### C Grade Singles

3136

**GOLD Tony Walton** W.A. Police 1053

1635



SILVER BRONZE	Bernie Allan Michael Brayley	VIC Police Service VIC Police Service	879 872
Women's GOLD SILVER BRONZE	<b>Singles</b> Natalie Greatwood Natalie Ferguson Gai Stirling	W.A. Police N.S.W. Correction N.S.W. Correction	775 726 640
A Grade A GOLD SILVER BRONZE	<b>All Events</b> Luke Dick Jason McConkey Brian Joynes	W.A. Police VIC Police W.A. Police	3300 2895 2803
B Grade A GOLD SILVER BRONZE	<b>All Events</b> Garry Arnfield Jim McLaughlin Barry England	S.A. Police S.A. Police S.A. Police	2811 2806 2732
C Grade A GOLD SILVER BRONZE	<b>All Events</b> Tony Walton Michael Brayley Bernie Allan	W.A. Police VIC Police VIC Police	2781 2602 2554
Women's GOLD SILVER BRONZE	<b>All Events</b> Natalie Ferguson  Natalie Greatwood  Gai Stirling	N.S. W. Correction W.A. Police N.S.W. Correction	2432 2242 1987
Champio GOLD SILVER BRONZE	<b>n's Challenge</b> Brian Joynes Barry England Luke Dick	Western Australian South Australian P Western Australia I	olice

## **TENNIS**

Singles Open Women				
GOLD	Siobhan Munro	New South Wales Police		
SILVER	Julia Boyle	Victoria Sherriff's Office		
<b>BRONZE</b>	Kay Price	Victoria Police		
4th	Sian Bennett	New South Wales Police		
5th	Laura Lambert	New South Wales Police		
Singles Open Men				
GOLD	Andrew Dent	New South Wales Police		
SILVER	Cameron Price	South Australian Police		

BRONZE 4th 4th	Sean Gabin Simon Gillard Ben Warren	New South Wales Police New South Wales Police Australian Federal Police
Singles 30 GOLD SILVER	<b>Oyr Women</b> Bernadette McGrady  Julie Tompkins	Victoria Police New South Wales Police
01-1	<b>Oyr Women</b> Jill Pearce  Leslie Ridgeway	South Australian Police Victorian Police
Singles 40 GOLD SILVER BRONZE 4th 5th 6th 7th 8th 9th 10th	Chris Blazevic Brett Nicholson Craig Cobern Danny Bodycoat Garth Dartnell Vince Paduano Ray Briggs Phil Nation Rex Tunks Ray Wharton	Victorian Police New South Wales Ambulance Western Australian Police Victorian Police Victorian Police Western Australian Police
50yr Sing GOLD Singles 50 GOLD Singles 60	Gerald Prideaux	South Australian Police  Australia Defence
-		

#### **DOUBLES**

Vic Harris

**Terry Mountain** 

**GOLD** 

**SILVER** 

DOODLLS				
Doubles Open Women				
GOLD	Julie Tompkins /			
	Siobhan Munro	New South Wales Police		
SILVER	Julia Boyle /			
	Bernadette McGrady	Victoria Sheriff's Office		
<b>BRONZE</b>	Ceryn Campbell /			
	Kaye Price	Victoria Police		
4th	Laura Lambert /			
	Sian Bennett	New South Wales Police		

Western Australian Police

Victorian Police



**5th** Tania Lewis /

Leslie Ridgeway Victoria Police

**Doubles Open Men** 

**GOLD** Paul Frankel /

Troy Martin New South Wales Police

**SILVER** Gerald Prideank /

Cameron Price South Australia Police

**BRONZE** Andrew Dent /

Kurt Webb New South Wales Police

**4th** Sean Gabin New South Wales Police

**5th** Brad Foot /

Simon Gillard New South Wales Police

Doubles 30yr Men'

**GOLD** Mark Castelli /

Mark Shephard New South Wales Police

**SILVER** John Horton /

Vince Paduano Western Australian Police

**BRONZE** Mike Fountain /

Ray Briggs Western Australian Police

**Doubles 40yr Men** 

**GOLD** Craig Cobern /

Mike Patterson Western Australian Police

**SILVER** Graeme Bracken /

Brett Nicholson Western Australian Police /

**New South Wales Ambulance** 

**BRONZE** Chris Blazevic /

Garth Dartnell Victorian Police

**4th** Vic Harris / Phil Nation Western Australian Police

**Doubles Group 2 Open Mixed** 

**GOLD** Craig Cobern /

Vanessa Deegan Western Australian Police

**SILVER** Chris Blazevic /

Ceryn Campbell Victorian Police

**BRONZE** Graeme Bracken /

Cheryl Bracken Western Australian Police

**Doubles 40yr Mixed** 

**GOLD** Chris Blazevic /

Ceryn Campbell Victorian Police

**SILVER** Graham Bracken /

Chervl Bracken Western Australian Police

**BRONZE** Garth Dartnell /

Cameron Price Victorian Police

**Event - 30yr Mixed Doubles** 

**GOLD** Craig Cobern /

Vanessa Deegan

**SILVER** John Hassett /

Tania Lewis Ne

New South Wales Police

Western Australian Police

## **TOUCH RUGBY**

Men Open

**GOLD** New Zealand Police

**SILVER** New South Wales Fire Brigades

**BRONZE** Queensland Police

Mixed Open

GOLD New Zealand Police
SILVER Queensland Police
BRONZE Western Australia Police

**Over 35's** 

**GOLD** New Zealand Police

**SILVER** New South Wales Fire Brigades

**BRONZE** Western Australia Police

## **TRIATHLON**

**Open Women** 

GOLDElissa PattersonWestern Australian PoliceSILVERAndrea HopkinWestern Australian PoliceBRONZEJenny McraeWestern Australian Police

30 - 34yr Women

GOLD Lyndall Shipton Victorian Ambulance

30 - 34yr Men

GOLDAdam MackWestern Australian PoliceSILVERMick McGeachieNew South Wales Police

**BRONZE** Leon Cooper Western Australian Police



35 - 39yr Men

GOLDDarren KingWestern Australian PoliceSILVERScott RichardsonWestern Australian PoliceBRONZEGary WyattWestern Australian Police

40 - 44yr Men

**GOLD** Steven Arnaudon Australian Fire Air Services

45 - 49yr Men

GOLDMick VarkerAustralian Protective ServicesSILVERPeter JonesAustralian Fire Air Services

**BRONZE** Graeme Smith Victorian Police

50 - 54yr Men

**GOLD** Jim Prendergast New South Wales Police

55 - 59yr Men's

GOLDIvan ClareVictorian PoliceSILVERBill GaytherVictorian Police

**90yrs Mixed Teams** 

**GOLD** Rulan Carr/

Shane Gorman/

Karl Williams Western Australian Police

90 - 120 yr Mixed Teams

**GOLD** Paul Naylor/

Stuart Estcourt/

DavidSuiter Western Australian Police

**SILVER** Wayne Woltche/

Roly Kurzke/

Brett AdamsonVictorian Police

**BRONZE** Mark Etherton/

Les Evans/

Nick Steel Western Australian Police

120+yr Mixed Teams

**GOLD** Stephen Clark/

Moynahan/

Stephen Stingemore Western Australian Police

90 - 120yr Women's Teams

**GOLD** Rachel Greene/

Ann Heitman/

Julie Foley Western Australian Police

### **BEACH VOLLEYBALL**

#### **Pairs Open Women**

**GOLD** Blue Blockers

Anna Pearce Sarah Graham

J. Heoke New Zealand Police

**SILVER** Surf n'Turf

Stacey Thorburn Santa Cardinia

Jo Williams Western Australia Police

Pairs Open Men

**GOLD** That's My Boys

Linda Nimmo

A. Gerritson Western Australia Police

**SILVER** Wilko - Jano

Vaughan Wilkinson

lan Jansen Western Australia Police

**Bronze** Bendigo Boys

Scott Andrews

Wade Andrews Victoria Police

Pairs Over 40 Men

**GOLD** MFB Frank Maguire

**Garry Watson** 

Mike Thomas Victoria Fire

SILVER Good Screws

Andrew McGlashan

Phil Scallion Victoria Corrections

**BRONZE** The Strikers

Peter Rodney

Adam Romanawski South Australia Police

4's Open Men

**GOLD** Hot Screws

Lachlan Fraser Frank Maguire Phil Scallion Mike Thomas



**Garry Watson SILVER** Woodford 4's

Gavan Clarke Shane Jackwitz Rod Jellyman Mark Muharem

Donnie Smith

**BRONZE** That's My Boys

G. Barber Craig Butler Glen Liddelow

Linda Nimmo Western Australia Police / Australian Defence Force

**Oueensland Correction** 

South Australian Police

Victoria Corrections

4's Open Mixed

**GOLD** Sand Wrestlers

Nigel Armstrong Fiona Clark Michelle Judson

Blair Telford **New Zealand Police** 

**SILVER** The Shrikes

> Amanda Marett Peter Rodney Adam Romanowski Cathy Ross

Nicole Wagner

**BRONZE** Port Kennedy

Rob Cox

Jenny Glamuzina Annette Revel

**Darren Simmons** Western Australia Police

4's Over 40's

**GOLD** Hot Screws

> Andrew McGlashan Frank Maguire Phil Scallion Mike Thomas

**Garry Watson** 

**SILVER** Mount Maunganui SandCrabs

> Susy Butler Steve Hill J. Lewis Murray Lewis

Gaylene MacFarlane New Zealand Police

**VOLLEYBALL INDOOR** 

Men

**GOLD** South Australia Police **SA Shrikes SILVER Hot Screws** Victoria Corrections **BRONZE** That's My Boys Western Australia Police

Mixed

**GOLD New Zealand Police Swingers SILVER** SA Shrikes South Australia Police **BRONZE** SA Shrikes 2 South Australia Police

RECORDS ATTAINED 2004 GAMES

**AQUATHON** 

Individual

40 Years Female Suzanne Grasso Aust Protective Servs 33.42 45 Years Male Michael Varker Aust Protective Servs 27.24 **55 Years** Male VIC Police Bill Gayther 33.23 **60 Years** Male John Irvine Australian Customs 34.21

Team

35 Years Male Michael Varker Aust Protective Servs 28.28 Ted Harman **45 Years** Male Danny White N.S.W. Police 25.16

Martin Church

35 Years Mixed Joe Beshara S.A. Fire 30.08

Wendy Booth

**Cross Country** 

5km

**30 Years** Male Will Withers W.A. Police 16.34 35 Years Female Doylene Divino **QLD Police** 21.49 35 Years Male S. Adams VIC Police 18.56 40 Years Female Jenny Pearce S.A. Police 26.47



40 Years Male 50 Years Male 50 Years Male 50 Years Male 50 Years Male 60 Years Male 60 Years Male 60 Years Male 71 m Masters Albert Carse Albert Carse W.A. Police 17.29 10km 30 Years Male 60 Years Male 60 Years Male 60 Years Male 71 m Masters Albert Carse W.A. Police 18.47  10km 30 Years Male 60 Years Male 60 Years Male 60 Years Male 70 m Mike Morrissey Australian Customs Mike Morrissey N.Z. Environ Mike Morrissey N.Z.	1.21.87 g Fed 1.41.40
SO Years   Male   Female   Stevens   Male   So Years   Male   Albert Carse   M.Z.   20.43	g Fed 1.41.40
## Albert Carse   W.A. Police   18.47   ## 200m Freestyle   30 Years Female Kathryn Morris   S.A. Police   33.55   50 Years Female   Mike Morrissey   M.Z. Environ   36.29   40 Years Female   Sylma Malyschko   S.A. Police   50 Years Female   Sylma Malyschko   S.A. Police   40 Years Female   Sylma Malyschko   S.A. Police   40 Years Female   Sylma Malyschko   S.A. Police   40 Years Female   Sylma Malyschko   S.A. Police   50 Years Female   Merron George   VIC Nursing Female   Solve   Merron George   VIC Nursing Female   Merron Geor	
10km 30 Years Male Todd Ingraham W.A. Police 33.55 50 Years Male Mike Morrissey Australian Customs 46.32  Road Race 10km 30 Years Female Merron George VIC Nursing Fe	
10km 30 Years Male 50 Years Male 60 Years Male 60 Years Male 60 Years Male 70 Mike Morrissey Australian Customs 70 Years Male 70 Mill Withers 70 Years Male 70 Years Female Marlene Stevens 70 Years Female 70 Years 70 Ye	
10km 30 Years Male	on 2.31.23
30 Years Male 50 Years Male 60 Years Male 70 Years Female Merron George 70 Years Male 70 Years Female Sylma Malyschko 70 Years Female Merron George 70 Years Male 70 Years Female Merron George 70 Years Male 70 Years Female Merron George 70 Years Female Merron George 70 Years Female Merron George 70 Years Male 70 Years Female Merron George 70 Years Male 70 Years Female Merron George 70 Years Male 70 Years Female Merron George 70 Years	3.01.85
## Australian Customs	d 3.46.95
Road Race  10km 30 Years Male Will Withers Make Morrissey SO Years Female Marlene Stevens Make Marlene Stevens Rowing Indoor  1km  Individual Open Male Todd Bowler W.A. Police 3.5.45  SYears Female W.A. Police 3.5.45  Pairs  35 Years Female Jo Versteeg Maree White  35 Years Male Gavan Clarke Mark Muharen Stevens Make Mark Muharen Bruce Smith  60 Years Male Danny Sheehan John Gittus  35 Years Make Danny Sheehan John Gittus  35 Years Mixed Scott Haywood N.S.W. Police 3.3.3.7  40 Years Female Sylma Malyschko S.A. Police 3.5.25  800m Freestyle 30 Years Female Kathryn Morris N.S.W. Corrections 50 Years Female Kathryn Morris N.S.W. Corrections 40 Years Female Carolyn Braybrook N.S.W. Police 40 Years Female Carolyn Braybrook N.S.W. Police 50 Mark Muharen 50 Years Male Danny Sheehan John Gittus  35 Years Mixed Scott Haywood N.S.W. Police 3.3.3.7	
## A0 Years Female Sylma Malyschko 50 Years Female Sylma Malyschko 50 Years Female Merron George VIC Nursing Female 70 Years Male Will Withers Mike Morrissey 50 Years Male Marlene Stevens Rowing Indoor  ### Marken Marke	
## So Years   Male   Will Withers   W.A. Police   35.25   So Years   Male   Mike Morrissey   N.Z. Environ   36.46   30 Years   Female   Kathryn Morris   N.S.W. Corrections   So Years   Female   Marlene Stevens   Aust Federal Police   50 Years   Female   Marlene Stevens   Aust Federal Police   50 Years   Female   Marlene Stevens   Aust Federal Police   50 Years   Female   Merron George   VIC Nursing Female   Merron	6.19.54
30 Years Male Will Withers W.A. Police 35.25 50 Years Male Mike Morrissey Aust Federal Police 50 Years Female Marlene Stevens Rowing Indoor  1km Individual Open Male Todd Bowler W.A. Police 3.14.0  Pairs 35 Years Female Jo Versteeg Mare White 35 Years Male Gavan Clarke Mark Muharen 50 Years Male Lindsay Duncan Bruce Smith 60 Years Male Danny Sheehan John Gittus 35 Years Mixed Scott Haywood N.S.W. Police 3.37.7  800m Freestyle 30 Years Female Kathryn Morris N.S.W. Correction 50 Years Female Merron George VIC Nursing Female Carolyn Braybrook N.S.W. Police 3.14.0  800m Freestyle 30 Years Female Kathryn Morris N.S.W. Correction 50 Years Female Merron George VIC Nursing Female Carolyn Braybrook N.S.W. Police 3.54.4  100m Backstroke 40 Years Female Carolyn Braybrook N.S.W. Police 50 Years Male Peter McMonagle QLD Fire  100m Breaststroke	d 7.55.69
30 Years Male Will Withers W.A. Police 35.25 50 Years Male Mike Morrissey Aust Federal Police 50 Years Female Marlene Stevens Rowing Indoor  1km Individual Open Male Todd Bowler W.A. Police 3.14.0  Pairs 35 Years Female Jo Versteeg Mare White 35 Years Male Gavan Clarke Mark Muharen 50 Years Male Lindsay Duncan Bruce Smith 60 Years Male Danny Sheehan John Gittus 35 Years Mixed Scott Haywood N.S.W. Police 3.37.7  800m Freestyle 30 Years Female Kathryn Morris N.S.W. Correction 50 Years Female Merron George VIC Nursing Female Carolyn Braybrook N.S.W. Police 3.14.0  800m Freestyle 30 Years Female Kathryn Morris N.S.W. Correction 50 Years Female Merron George VIC Nursing Female Carolyn Braybrook N.S.W. Police 3.54.4  100m Backstroke 40 Years Female Carolyn Braybrook N.S.W. Police 50 Years Male Peter McMonagle QLD Fire  100m Breaststroke	
Todd Bowler Wite  Todd Bowler W.A. Police  Togen Mare White  Togen	
Todd Bowler   W.A. Police   3.14.0   S Pears Female   Merron George   VIC Nursing Female   S Wich Marker   S Wich Marker   S Wich Marker   Wich Marker   W.A. Police   3.53.4   Marker Muharen   Michael Marker   Marker Muharen   S Wich Marker   W.A. Police   S Wich Marker   W.A. Police   S Wich Marker   S Wich Marker   S Wich Marker   S Wich Marker   W.A. Police   S Wich Marker   S Wich	on 10.38.68
1/2 1/2 1/2 1/2 1/2 1/2 1/2 1/2 1/2 1/2	12.41.13
Individual Open Male Todd Bowler W.A. Police 3.14.0  Pairs 35 Years Female Jo Versteeg Maree White 35 Years Male Gavan Clarke Mark Muharen 50 Years Male Lindsay Duncan Bruce Smith 60 Years Male Danny Sheehan John Gittus 35 Years Mixed Scott Haywood N.S.W. Police 3.37.7  30 Years Female Kathryn Morris N.S.W. Corrections 40 Years Female Carolyn Braybrook N.S.W. Police 40 Years Female Carolyn Braybrook N.S.W. Police 50 Years Male Peter McMonagle QLD Fire	d 16.18.04
Individual Open Male Todd Bowler W.A. Police 3.14.0  Pairs 35 Years Female Jo Versteeg Maree White 35 Years Male Gavan Clarke Mark Muharen 50 Years Male Lindsay Duncan Bruce Smith 60 Years Male Danny Sheehan John Gittus 35 Years Mixed Scott Haywood N.S.W. Police 3.37.7  30 Years Female Kathryn Morris N.S.W. Corrections 40 Years Female Carolyn Braybrook N.S.W. Police 40 Years Female Carolyn Braybrook N.S.W. Police 50 Years Male Peter McMonagle QLD Fire	
Open Male Todd Bowler W.A. Police 3.14.0  Pairs  35 Years Female Jo Versteeg Maree White  35 Years Male Gavan Clarke Mark Muharen  50 Years Male Lindsay Duncan Bruce Smith  60 Years Male Danny Sheehan John Gittus  35 Years Mixed Scott Haywood N.S.W. Police 3.37.7  40 Years Female Carolyn Braybrook N.S.W. Police 40 Years Female Carolyn Braybrook N.S.W. Police 40 Years Female Carolyn Braybrook N.S.W. Police 50 Years Male Peter McMonagle QLD Fire	
OpenMaleTodd BowlerW.A. Police3.14.040 Years Female Carolyn Braybrook N.S.W. PolicePairs35 Years Female Jo Versteeg Maree WhiteW.A. Police3.53.4100m Backstroke35 Years MaleGavan Clarke Mark MuharenQLD Corrections3.28.750 Years MaleLindsay Duncan Bruce SmithN.Z. Police3.47.640 Years Female Carolyn Braybrook N.S.W. Police60 Years MaleDanny Sheehan 	on 36.94
Pairs 35 Years Female Jo Versteeg Maree White 35 Years Male Gavan Clarke Mark Muharen 50 Years Male Lindsay Duncan Bruce Smith  60 Years Male Danny Sheehan John Gittus  3.53.4  100m Backstroke 40 Years Female Carolyn Braybrook N.S.W. Police 40 Years Female Carolyn Braybrook N.S.W. Police 50 Years Male Danny Sheehan John Gittus  100m Breaststroke 40 Years Female Carolyn Braybrook N.S.W. Police 50 Years Male Peter McMonagle QLD Fire  100m Breaststroke 40 Years Female Carolyn Braybrook N.S.W. Police 50 Years Male Peter McMonagle QLD Fire	37.40
35 Years Female Jo Versteeg Maree White  35 Years Male Gavan Clarke Mark Muharen  50 Years Male Lindsay Duncan Bruce Smith  60 Years Male Danny Sheehan John Gittus  3.53.4  W.A. Police 3.53.4  40 Years Female Carolyn Braybrook N.S.W. Police  40 Years Female Carolyn Braybrook N.S.W. Police  50 MBreaststroke  40 Years Female Carolyn Braybrook N.S.W. Police  50 Years Male Peter McMonagle QLD Fire  100m Backstroke  40 Years Female Carolyn Braybrook N.S.W. Police  50 Years Male Peter McMonagle QLD Fire  100m Breaststroke  40 Years Female Sylma Malyschko, S.A. Police	
Maree White  35 Years Male Gavan Clarke Mark Muharen  50 Years Male Lindsay Duncan Bruce Smith  60 Years Male Danny Sheehan John Gittus  3.28.7  Mark Muharen  50 Mark Muharen  50 Years Male Danny Sheehan John Gittus  3.28.7  Mark Muharen  50 Mark Muharen  50 Mark Muharen  50 Years Male Carolyn Braybrook N.S.W. Police  40 Years Female Carolyn Braybrook N.S.W. Police  50 Years Male Peter McMonagle QLD Fire  100m Breaststroke  40 Years Female Carolyn Braybrook N.S.W. Police  50 Years Male Peter McMonagle QLD Fire	
35 Years Male Gavan Clarke Mark Muharen  50 Years Male Lindsay Duncan Bruce Smith  60 Years Male Danny Sheehan John Gittus  3.28.7  50m Breaststroke  40 Years Female Carolyn Braybrook N.S.W. Police 50 Years Male Peter McMonagle QLD Fire  100m Breaststroke  100m Breaststroke  40 Years Female Sylma Malyschko, SA Police	1.23.07
Mark Muharen  50 Years Male Lindsay Duncan Bruce Smith  60 Years Male Danny Sheehan John Gittus  3.47.6  John Gittus  3.47.6  John Gittus  3.58.6  John Breaststroke  40 Years Female Sylma Malyschko, S.A. Police	
50 Years Male Lindsay Duncan Bruce Smith  60 Years Male Danny Sheehan John Gittus  3.47.6  40 Years Female Carolyn Braybrook N.S.W. Police 50 Years Male Peter McMonagle QLD Fire  100m Breaststroke 40 Years Female Sylma Malyschko, S.A. Police	
60 Years Male Danny Sheehan VIC Police 3.58.6  John Gittus  35 Years Mixed Scott Haywood N.S.W. Police 3.37.7  100m Breaststroke 40 Years Female Sylma Malyschko, S.A. Police	45.01
John Gittus  35 Years Mixed Scott Haywood N.S.W. Police 3.37.7  100m Breaststroke 40 Years Female Sylma Malyschko, S.A. Police	37.62
35 Years Mixed Scott Haywood N.S.W. Police 3.37.7	
<b>35 Years</b> Mixed Scott Haywood N.S.W. Police 3.37.7	
	1.46.54
Maree White  50 Years Male Peter McMonagle QLD Fire	1.32.02
Swimming 50m Butterfly	
30 Years Male Wayne Woltsche VIC Police	28.69
50m Freestyle 40 Years Female Carolyn Braybrook N.S.W. Police	36.19
<b>30 Years</b> Female Kathryn Morris N.S.W. Correction 30.14 <b>50 Years</b> Female Merron George VIC Nursing Fe	
<b>40 Years</b> Female Carolyn Braybrook N.S.W. Police 33.73	
100m Butterfly	
100m Freestyle 50 Years Male Ted Thompson WA Police	1.31.23
<b>30 Years</b> Female Kathryn Morris N.S.W. Correction 1.07.86	1.31.23



200m Individu	ual Medley			100m				
30 Years Female	· Kathryn Morris	N.S.W. Correction	2.55.77	35 Years	Female	Ann Heitman	W.A. Police	14.00
40 Years Female	Carolyn Braybrook	N.S.W. Police	3.03.72	50 Years	Male	Paul Hurney	N.S.W. Police	12.39
<b>50 Years</b> Male	Ted Thompson	W.A. Police	3.09.27	65 Years	Male	Peter Berry	N.S.W. Police	15.31
<b>50 Years</b> Female	Merron George	VIC Nursing Fed	4.27.10			·		
				200m				
4x 50m Freest	tyle Relay				Famala	Ann Heitman	W.A. Police	30.73
70+ Years	Female	W.A. Police	2.05.18	65 Years		Allan Pollock	N.S.W. Police	30.73
120+ Years	Female	W.A. Police	1.55.66	OS Icais	Maic	Allairi Ollock	14.5.44.1 Office	30.70
200+	Male	QLD Fire Brigades	2.02.29					
2001	Walc	QLD The brigades	2.02.27	400m				
				30 Years	Male	John Deleo	W.A. Police	49.50
4x 50m Medle	ey Relay			35 Years	Female	Wendy Booth	S.A. Police	1.12.12
120+	Female	W.A. Police	2.28.86	65 Years	Male	Allan Pollock	N.S.W. Police	1.07.09
Ten Pin Bowli	ng			800m				
				60 Years	Male	Albert Carse	W.A. Police	2.31.69
Singles								
A Grade	Luke Dick	W.A. Police	1061	1500m				
<b>B</b> Grade	Jim McLaughlin	S.A. Police	1031		Fomalo	Pam Minahan	W.A. Police	6.48.45
C Grade	Tony Walton	W.A. Police	1053	50 Years		Mike Morrissey	N.Z. Environment	4.39.53
				60 Years		Albert Carse	W.A. Police	4.52.44
Doubles				oo rears	Marc	Albert carse	vv., ar once	1.52.11
A Grade	Luke Dick	W.A. Police	2084					
A Glade	Brian Joynes	W.A.T Office	2004	5000m				
C Grade	Brian Venning	VIC Police	1931			Wendy Booth	S.A. Police	22.25.55
Colude	Barry England	VIC I OIICC	1751	60 Years	Male	Albert Carse	W.A. Police	18.47.03
	burry Erigiana							
Teams				100m H	urdles			
B Grade	Luke Dick	W.A. Police	3602	35 Years	Female	Ann Heitman	W.A. Police	18.37
	Peter Fredericks		5552	65 Years	Male	Peter Berry	N.S.W. police	30.73
	Ray Hinds							
	Brian Joynes			3000m l	Nalk			
All Events						RoseMaree Hollo	way Aust Nursing Fed	17.34.85
A Grade	Luke Dick	W.A. Police	3300	To rears	remaie	NOSCIVILITEE FIORIO	way must rear sing i ea	17.54.05
B Grade	Garry Arnfield	S.A. Police	2811					
C Grade	Tony Walton	W.A. Police	2781	4 x 100n	n Rela	y		
Colude	iony waiton	vv./ (. 1 Office	2/01	120+	Female		W.A. Police	59.98
				160+	Male		W.A. Police	49.90
Track and Fiel	ld							

200+

Male

58.25

N.S.W. Police



4 x 200n	n Rela	y		
120+	Female		W.A. Police	2.12.10
120+	Mixed		Mixed Team	1.50.28
160+	Male		Mixed Team	1.44.98
200+	Male		N.S.W. Police	2.02.93
800m Sv	vedish	Relav		
70+	Female		VIC Mixed	1.56.15
160+	Female		W.A. Police	2.20.60
120+	Male		Mixed	1.51.12
Discus				
40 Years	Male	Grant Edwards	Aust Federal Police	38.27
60 Years		Charles Palframan		33.37
00 10010				
High Im	<b></b>			
High Jur 30 Years	•	Jaha Dalaa	MA Delice	1.00
45 Years		John Deleo David Wilkins	W.A. Police VIC Police	1.82 1.55
45 leais	Male	David Wilkins	VIC POIICE	1.55
Javelin				
35 Years	Female	Linda Nimmo	W.A. Police	34.33
Long Jui	mp			
Open	Female	Alison Spong	N.S.W. Fire	5.27
		Ann Heitman	W.A. Police	4.21
40 Years	Female	Sonia Mangelson	S.A. Police	2.34
Shot Put	t			
40 Years	Female	Sonia Mangelson	S.A. Police	8.52
40 Years	Male	Grant Edwards	Aust Federal Police	13.09
60 Years	Male	Charles Palframan	n S.A. Corrections	10.78
ANIZ	Dan	C	D	
ANZ	POL	ICE GAMES	Records	

<b>ANZ POLICE</b>	GAMES	<b>RECORDS</b>
1984 - 200	)4	

### **AQUATHON**

CATEGORY COMPETITOR AGENCY TIME YEAR

FO	Chanelle Harper	QUPO	32.24	1997
F30	Colleen Bolton	NSPO	29.33	unk
F35	Rowena McLean	VIAM	35.50	1999
F40	Suzanne Grasso	AUPS	33.42	2004
F45	M. Anderson	NSPO	35.05	1993
MO	Matt Stephens	SAPO	20.57	1999
M30	Adrian Panozzo	VIPO	23.30	1999
M35	Frank McGowan	VIPO	21.01	1999
M40	Trevor Wendt	QUPO	25.27	1999
M45	Michael Varker	AUPS	27.24	2004
M50	Danny White	NSPO	26.53	1999
M55	Bill Gayther	VIPO	33.23	2004
M60	John Irvine	NSPO	34.21	2004
Draughthorse	D Allan	NZPO	32.55	1993

### Relays

<b>CATEGORY</b>	COMPETITOR	<b>AGENCY</b>	TIME	YEAR
FO	Smith/Williams	QUPO	27.53	unk
F30	Ellis/Edgell	VIPO	31.09	unk
MO	Dohem/Trewin	WAPO	22.42	unk
M30	Elphick/Trewin	WAPO	26.04	1993
M35	Varker/Harman	AUPS	28.28	2004
M45	White/Church	NSWPO	25.16	2004
M50	Frawler/Makin	NSPO	33.18	1993
MX 35	Beshara/Booth	SAFI	30.08	2004

#### **Cross Country**

#### 5K

CATEGORY	COMPETITOR	<b>AGENCY</b>	TIME	YEAF
FO	Tracey McNamara	SA	21.30	unk
F30	Wendy Hall	NZ	17.40	unk
F35	D Divino	QUPO	21.49	2004
F40	Jenny Pearce	SAPO	26.47	2004
F45	Georgina McDonald	NZ	25.40	unk
MO	Mark Turner	QUPO	18.19	1999
M30	Will Withers	WAPO	16.34	2004
M35	S Adams	VIPO	18.56	2004
M40	Vincent Hughes	WAPO	20.04	2004
M45	Russell Johnson	VIFI	17.27	1999
M50	Russell Johnson	VICI	17.29	2004
M55	Tim Masters	NZPO	20.43	2004
M60	Albert Carse	WAPO	18.47	2004

#### 10K

CATEGORY	COMPETITOR	<b>AGENCY</b>	TIME	<b>YEAR</b>
F35	Sue Haines	NZCO	46.20	1999
F40	Heather Blong	NZPO	50.18	1999



	() 0 + 3 - 3 - 5 C	4	Р	erth 2	2004 – R€	esults book	W.
МО	George Christison	NZ	35.55	unk	M50	Mike Morrissey	NZEN
M30	Todd Ingraham	WAPO	33.55	2004	M60	Peter Leigh	VICO
M35	Bill Hunter	QUPO	33.49	unk			
M40	Mark O'Connor	NZ	39.25	unk			
M45	Ray Hewlett	NZ	39.44	unk	_	- Indoor — 1km	
M50	Mike Morrissey	NZEN	36.29	2004	CATEGO	RY COMPETITOR	AGENCY
M55	Joseph Franklin	NZ	44.33	unk	FO	Sally Heitman	WAPOL
M60	John Irvine	AUCU	46.32	2004	F30	Sophie Childs	VIEN
M65	Raymond Langmead	NZ	44.63	unk	F35	Maree White	NSPO
	, ,				F40	Bronwyn Woodward	VIPO
					F45	Beverly Hill	VIPO
Duathlo	n				MO	Todd Bowler	WAPO
<b>CATEGOI</b>	RY COMPETITOR	<b>AGENCY</b>	TIME	YEAR	M30	John Tzinberg	NSPO
FO	Cheryl Gazely	NZPO	1.02.42	1996	M35	Barry Doddrell	VIFI
F30	Karen Murphy	NZPO	58.09	1996	M40	Doug Divers	QLPO
F35	Sue Green	WAPO	1.23.25		M45	Wayne Elliott	VIPO
F40	Jo Holden	NZPO	1.28.46	1997	M50	Glen Crompton	NSPO
MO	Stephen Farrell	NZPO	51.15	1996	M55	Mike Holmes	NSPO
M30	Craig Prior	NZPO	54.14	1996	M60	Ronald Taylor	VIPO
M35	Michael Varker	VIPO	51.30	1996		·	
M40	Jim Prendergast	NSPO	56.48	1996			
M45	Allan Gould	VIPO	1.18.51		Pairs		
M50	Murray Anderson	NSPO	1.05.55	1996	CATEGO	RY COMPETITOR	AGENCY
M55	Philip Scott	NSPO	1.04.01		FO	Sally Heitman/	WAPO/
Draughthor	•	NSPO	59.09	1996		Sue Cooper	AUPO
-					F30	Loise Scoyne/	
Team						Maree White	NSPO
<b>CATEGOI</b>	RY COMPETITOR	<b>AGENCY</b>	TIME	YEAR	F35	Jo Versteeg/	WAPO/
FO	Serana Neve /					Maree White	NSWPO
	Sally Holland	NZPO	1.16.49	1996	MO	Joe Bishara/	
MO	Paul Byrnes/					Brett Fisher	SAFI
	Mick McIntyre	VIPO	1.08.00	1999	M30	John Tzinberg/	NSPO/
Mixed	Virginia LeBas/					Phil Maynard	SAPO
	Robert Scott	NZPO	53.24	1996	M35	Gavan Clarke/	
Road Ro	ace — 10km					Mark Muharen	QUCO
	RY COMPETITOR	ACENCY	TIME	VEAD	M40	David Andrews/	
		AGENCY				Andrew Hives	VIPO
FO	Catherine Carnes	QUPO	43.56.4		M50	Lindsay Duncan/	
F30	Franch Horlock	VIEN	44.45.7			Bruce Smith	NZPO
F35	Kirsten Halmarick	VIPO	46.08.5		M60	Sheehan/	
F40	Heather Blong	NZPO	46.29.3			John Gittus	VIPO
F45	Phillipa Edgell	VIPO	50.55.4				
F50	Marlene Stevens	AUPO	51.22	2004			
MO	Tim Forster	VIPO	41.24.8		Mixed Po	airs	
M30	Will Withers	WAPO	35.25	2004	CATEGO	RY COMPETITOR	AGENCY
M35	Bill Hunter	QUPO	32.10.9		XO	Sally Heitman	
M40	Steve Daniluk	VIPO	37.57.1			Troy Gildersleeve	WAPO
M45	Russell Johnson	VIFI	33.30.4	1999	X30	Loise Scoyne	-

MISO	Mike Morrissey	INZEIN	30.40	2004
M60	Peter Leigh	VICO	43.13.8	1999
Rowing - L	ndoor — 1km			
_				
CATEGORY	COMPETITOR	<b>AGENCY</b>	TIME	YEAR
FO	Sally Heitman	WAPOL	3.31.30	2001
F30	Sophie Childs	VIEN	3.36.20	1999
F35	Maree White	NSPO	3.34.40	
F40	Bronwyn Woodward		4.04.50	
	•	VIPO		
F45	Beverly Hill	VIPO	4.12.10	
MO	Todd Bowler	WAPO	3.14.00	2004
M30	John Tzinberg	NSPO	3.07.40	1999
M35	Barry Doddrell	VIFI	3.10.30	1999
M40	Doug Divers	QLPO	3.03.10	
M45	Wayne Elliott	VIPO	3.09.50	
M50	Glen Crompton	NSPO	3.13.70	
M55	Mike Holmes	NSPO	3.28.50	
M60	Ronald Taylor	VIPO	3.53.60	1999
Pairs				
CATEGODY	COMPETITOR	<b>AGENCY</b>	TIME	YEAR
			IIIVIE	ILAN
FO	Sally Heitman/	WAPO/		
	Sue Cooper	AUPO	3.50.80	2001
F30	Sue Cooper Loise Scoyne/	AUPO	3.50.80	2001
F30	•	AUPO NSPO	3.50.80 3.53.80	
	Loise Scoyne/ Maree White	NSPO		
F30 F35	Loise Scoyne/ Maree White Jo Versteeg/	NSPO WAPO/	3.53.80	2001
F35	Loise Scoyne/ Maree White Jo Versteeg/ Maree White	NSPO		2001
	Loise Scoyne/ Maree White Jo Versteeg/ Maree White Joe Bishara/	NSPO WAPO/ NSWPO	3.53.80 3.53.40	2001 2004
F35 MO	Loise Scoyne/ Maree White Jo Versteeg/ Maree White Joe Bishara/ Brett Fisher	NSPO WAPO/ NSWPO SAFI	3.53.80	2001 2004
F35	Loise Scoyne/ Maree White Jo Versteeg/ Maree White Joe Bishara/ Brett Fisher John Tzinberg/	NSPO WAPO/ NSWPO SAFI NSPO/	3.53.80 3.53.40	2001 2004
F35 MO	Loise Scoyne/ Maree White Jo Versteeg/ Maree White Joe Bishara/ Brett Fisher	NSPO WAPO/ NSWPO SAFI	3.53.80 3.53.40	2001 2004 2001
F35 MO M30	Loise Scoyne/ Maree White Jo Versteeg/ Maree White Joe Bishara/ Brett Fisher John Tzinberg/ Phil Maynard	NSPO WAPO/ NSWPO SAFI NSPO/	3.53.80 3.53.40 3.15.30	2001 2004 2001
F35 MO	Loise Scoyne/ Maree White Jo Versteeg/ Maree White Joe Bishara/ Brett Fisher John Tzinberg/ Phil Maynard Gavan Clarke/	NSPO WAPO/ NSWPO SAFI NSPO/ SAPO	3.53.80 3.53.40 3.15.30 3.10.00	<ul><li>2001</li><li>2004</li><li>2001</li><li>1999</li></ul>
F35 MO M30 M35	Loise Scoyne/ Maree White Jo Versteeg/ Maree White Joe Bishara/ Brett Fisher John Tzinberg/ Phil Maynard Gavan Clarke/ Mark Muharen	NSPO WAPO/ NSWPO SAFI NSPO/	3.53.80 3.53.40 3.15.30	<ul><li>2001</li><li>2004</li><li>2001</li><li>1999</li></ul>
F35 MO M30	Loise Scoyne/ Maree White Jo Versteeg/ Maree White Joe Bishara/ Brett Fisher John Tzinberg/ Phil Maynard Gavan Clarke/ Mark Muharen David Andrews/	NSPO WAPO/ NSWPO SAFI NSPO/ SAPO QUCO	3.53.80 3.53.40 3.15.30 3.10.00 3.28.70	2001 2004 2001 1999 2004
F35 MO M30 M35 M40	Loise Scoyne/ Maree White Jo Versteeg/ Maree White Joe Bishara/ Brett Fisher John Tzinberg/ Phil Maynard Gavan Clarke/ Mark Muharen David Andrews/ Andrew Hives	NSPO WAPO/ NSWPO SAFI NSPO/ SAPO	3.53.80 3.53.40 3.15.30 3.10.00	2001 2004 2001 1999 2004
F35 MO M30 M35	Loise Scoyne/ Maree White Jo Versteeg/ Maree White Joe Bishara/ Brett Fisher John Tzinberg/ Phil Maynard Gavan Clarke/ Mark Muharen David Andrews/	NSPO WAPO/ NSWPO SAFI NSPO/ SAPO QUCO	3.53.80 3.53.40 3.15.30 3.10.00 3.28.70	2001 2004 2001 1999 2004
F35 MO M30 M35 M40	Loise Scoyne/ Maree White Jo Versteeg/ Maree White Joe Bishara/ Brett Fisher John Tzinberg/ Phil Maynard Gavan Clarke/ Mark Muharen David Andrews/ Andrew Hives	NSPO WAPO/ NSWPO SAFI NSPO/ SAPO QUCO	3.53.80 3.53.40 3.15.30 3.10.00 3.28.70	2001 2004 2001 1999 2004 1999
F35 MO M30 M35 M40	Loise Scoyne/ Maree White Jo Versteeg/ Maree White Joe Bishara/ Brett Fisher John Tzinberg/ Phil Maynard Gavan Clarke/ Mark Muharen David Andrews/ Andrew Hives Lindsay Duncan/	NSPO WAPO/ NSWPO SAFI NSPO/ SAPO QUCO VIPO	3.53.80 3.53.40 3.15.30 3.10.00 3.28.70 3.12.25	2001 2004 2001 1999 2004 1999
F35 MO M30 M35 M40 M50	Loise Scoyne/ Maree White Jo Versteeg/ Maree White Joe Bishara/ Brett Fisher John Tzinberg/ Phil Maynard Gavan Clarke/ Mark Muharen David Andrews/ Andrew Hives Lindsay Duncan/ Bruce Smith Sheehan/	NSPO WAPO/ NSWPO SAFI NSPO/ SAPO QUCO VIPO NZPO	3.53.80 3.53.40 3.15.30 3.10.00 3.28.70 3.12.25 3.47.60	2001 2004 2001 1999 2004 1999 2004
F35 MO M30 M35 M40 M50	Loise Scoyne/ Maree White Jo Versteeg/ Maree White Joe Bishara/ Brett Fisher John Tzinberg/ Phil Maynard Gavan Clarke/ Mark Muharen David Andrews/ Andrew Hives Lindsay Duncan/ Bruce Smith	NSPO WAPO/ NSWPO SAFI NSPO/ SAPO QUCO VIPO	3.53.80 3.53.40 3.15.30 3.10.00 3.28.70 3.12.25	2001 2004 2001 1999 2004 1999 2004
F35 MO M30 M35 M40 M50	Loise Scoyne/ Maree White Jo Versteeg/ Maree White Joe Bishara/ Brett Fisher John Tzinberg/ Phil Maynard Gavan Clarke/ Mark Muharen David Andrews/ Andrew Hives Lindsay Duncan/ Bruce Smith Sheehan/	NSPO WAPO/ NSWPO SAFI NSPO/ SAPO QUCO VIPO NZPO	3.53.80 3.53.40 3.15.30 3.10.00 3.28.70 3.12.25 3.47.60	2001 2004 2001 1999 2004 1999 2004
F35 MO M30 M35 M40 M50 M60	Loise Scoyne/ Maree White Jo Versteeg/ Maree White Joe Bishara/ Brett Fisher John Tzinberg/ Phil Maynard Gavan Clarke/ Mark Muharen David Andrews/ Andrew Hives Lindsay Duncan/ Bruce Smith Sheehan/ John Gittus	NSPO WAPO/ NSWPO SAFI NSPO/ SAPO QUCO VIPO NZPO	3.53.80 3.53.40 3.15.30 3.10.00 3.28.70 3.12.25 3.47.60	2001 2004 2001 1999 2004 1999 2004
F35 MO M30 M35 M40 M50 M60  Mixed Pair	Loise Scoyne/ Maree White Jo Versteeg/ Maree White Joe Bishara/ Brett Fisher John Tzinberg/ Phil Maynard Gavan Clarke/ Mark Muharen David Andrews/ Andrew Hives Lindsay Duncan/ Bruce Smith Sheehan/ John Gittus	NSPO WAPO/ NSWPO  SAFI NSPO/ SAPO  QUCO  VIPO  NZPO  VIPO	3.53.80 3.53.40 3.15.30 3.10.00 3.28.70 3.12.25 3.47.60 3.58.60	2001 2004 2001 1999 2004 1999 2004 2004
F35 MO M30 M35 M40 M50 M60  Mixed Pair	Loise Scoyne/ Maree White Jo Versteeg/ Maree White Joe Bishara/ Brett Fisher John Tzinberg/ Phil Maynard Gavan Clarke/ Mark Muharen David Andrews/ Andrew Hives Lindsay Duncan/ Bruce Smith Sheehan/ John Gittus	NSPO WAPO/ NSWPO SAFI NSPO/ SAPO QUCO VIPO NZPO	3.53.80 3.53.40 3.15.30 3.10.00 3.28.70 3.12.25 3.47.60 3.58.60	2001 2004 2001 1999 2004 1999 2004 2004
F35 MO M30 M35 M40 M50 M60  Mixed Pair	Loise Scoyne/ Maree White Jo Versteeg/ Maree White Joe Bishara/ Brett Fisher John Tzinberg/ Phil Maynard Gavan Clarke/ Mark Muharen David Andrews/ Andrew Hives Lindsay Duncan/ Bruce Smith Sheehan/ John Gittus	NSPO WAPO/ NSWPO  SAFI NSPO/ SAPO  QUCO  VIPO  NZPO  VIPO	3.53.80 3.53.40 3.15.30 3.10.00 3.28.70 3.12.25 3.47.60 3.58.60	2001 2004 2001 1999 2004 1999 2004 2004
F35 MO M30 M35 M40 M50 M60  Mixed Pair CATEGORY	Loise Scoyne/ Maree White Jo Versteeg/ Maree White Joe Bishara/ Brett Fisher John Tzinberg/ Phil Maynard Gavan Clarke/ Mark Muharen David Andrews/ Andrew Hives Lindsay Duncan/ Bruce Smith Sheehan/ John Gittus	NSPO WAPO/ NSWPO  SAFI NSPO/ SAPO  QUCO  VIPO  NZPO  VIPO	3.53.80 3.53.40 3.15.30 3.10.00 3.28.70 3.12.25 3.47.60 3.58.60	2001 2004 2001 1999 2004 1999 2004 2004 <b>YEAR</b>

36.46

2004



	John Tzinberg	NSPO	3.27.10 2001
X35	Scott Haywood/		
	Maree White	NSPO	3.37.70 2004
X40	Beverley Hill/		
	Andrew Hives	VIPO	3.43.50 1999

### Overall Aggregate

COMPETITOR AGENCY TIME YEAR
Steven Steenstrup OUPO 49/50 1997

VIPO

45/50

1997

Glenn Woodhatch

## Champion Team COMPETITOR

DMPETITOR AGENCY TIME YEAR

Durre/Steel
Steenstrup QUPO 833/900 1997

### High Gun

COMPETITOR AGENCY TIME YEAR

Steven Steenstrup QUPO 290/300 1997

### SHOOTING - TRAP & S

#### **Double Barrel Championship**

COMPETITOR	<b>AGENCY</b>	TIME	YEAR
Craig Bishop	NSPO	49.51	1997
lan Prior	AUPO	74/75	1997
Nick Steel	QUPO	50/57	1997

#### **Overall Aggregate**

COMPETITOR AGENCY TIME YEAR
Allan Vilcins SAPO 75/75 1997

#### Single Barrel Championship

COMPETITOR	<b>AGENCY</b>	TIME	<b>YEAR</b>
Craig Bishop	NSPO	45/50	1997
Trevor Coutts	AUPO	48/50	1997
Nicky Steel	QUPO	43/50	1997

### **Overall Aggregate**

COMPETITOR AGENCY TIME YEAR
Steven Steenstrup QUPO 49/50 1997

#### **Points Score Championship**

COMPETITOR	<b>AGENCY</b>	TIME	YEAR
Craig Bishop	NSPO	143/150	1997
Nicky Steel	QUPO	139/150	1997
Allan Vilcins	SAPO	145/150	1997

### Overall Aggregate

COMPETITOR AGENCY TIME YEAR
Roger Bright NZPO 149/150 1997

### **Skeet Championship**

COMPETITOR AGENCY TIME YEAR

Peter Beaman VIPO 44/50 1997

Barry Clissold AUPO 85/88 1997

#### Shooting — Revolver

## Practical Pistol Match CATEGORY COMPETITOR

CATEGORYCOMPETITORAGENCYSCOREYEARMODale HarrisVIPO17791997FONicky SteelQUPO15931997

#### **Service Pistol**

CATEGORYCOMPETITORAGENCYSCOREYEARMODale HarrisVIPO17541997FONicky SteelQUPO16791997

#### **Highest Team**

CATEGORY COMPETITOR AGENCY SCORE YEAR

Victoria Police 1 VIPO 6839 1997

#### Shooting — Large Bore

#### A Grade

<b>CATEGORY</b>	COMPETITOR	<b>AGENCY</b>	<b>SCORE</b>	<b>YEAR</b>
300m	Marcus Pearce	TAPO	35.2	1997
400m	Peter Male	NSPO	35.4	1997
500m	Reginald Cunningham	NSPO	35.3	1997
600m	Trevor Kingston	NSCO	47.2	1997
600m (Day 3)	Nigel Paul	TAPO	47.1	1997
700m	Nigel Paul	TAPO	49.2	1997
800m	Alexander Timms	WAPO	48.2	1997



Agg. (Day 1)	Trevor Kingston	NSCO	113.07	1997
Agg. (Day 2)	Reginald Cunningham	SAPO	127.05	1997
Agg. (Day 3)	Nigel Paul	TAPO	96.03	1997
Grand Agg.	Reginald Cunningham	SAPO	330.15	1997

### B Grade

<b>CATEGORY</b>	COMPETITOR	<b>AGENCY</b>	<b>SCORE</b>	<b>YEAR</b>
300m	Brian Smith	NSPO	34.2	1997
400m	Phillip Stubb-Mills	NSPO	33.3	1997
500m	Donald Reay	QUPO	35.3	1997
600m	Donald Reay	QUPO	47.2	1997
600m (Day 3)	William Bell	VIPO	48.1	1997
700m	Donald Reay	QUPO	48.2	1997
800m	Donald Reay	QUPO	47.1	1997
Agg. (Day 1)	Donald Reay	QUPO	116.05	1997
Agg. (Day 2)	Donald Reay	QUPO	126.07	1997
Agg. (Day 3)	Donald Reay	QUPO	94.05	1997
Grand Agg.	Donald Reay	QUPO	336.17	1997

#### C Grade

<b>CATEGORY</b>	COMPETITOR	<b>AGENCY</b>	<b>SCORE</b>	<b>YEAR</b>
300m	Terrence Crichton	TAPO	34.3	1997
400m	lan Stacker	TAPO	34.3	1997
500m	Trevor Milne	SAPO	33.0	1997
600m	Trevor Milne	SAPO	48.5	1997
600m (Day 3)	Trevor Milne	SAPO	42.0	1997
700m	Terrence Crichton	TAPO	49.3	1997
800m	Terrence Crichton	TAPO	45.1	1997
Agg. (Day 1)	Terrence Crichton	TAPO	110.05	1997
Agg. (Day 2)	Trevor Milne	SAPO	124.08	1997
Agg. (Day 3)	Terrence Crichton	TAPO	89.03	1997
Grand Agg.	Terrence Crichton	TAPO	320.13	1997

### **SWIMMING**

### 50m Freestyle

<b>CATEGORY</b>	COMPETITOR	<b>AGENCY</b>	TIME	<b>YEAR</b>
FO	Natalie Morris	WAPO	28.85	1997
F30	Kathryn Morris	NSCO	30.14	2004
F35	Carolyn Harrigan	NZPO	31.76	1997
F40	Carolyn Braybrook	NSPO	33.73	2004
F45	Robyn Payne	QUPO	33.72	1997
F50	Wendy Trevena	VIPO	41.98	1990
MO	Timothy Putnin	WAPO	25.41	1991
M30	Philip Clews	WAPO	27.14	1996

M35	Russell Fletcher	VIPO	26.36	1997
M40	Philip Clews	WAPO	27.14	1996
M45	William Humphries	NZPO	29.25	1997
M50	Barry Beavis	NSPO	29.20	1997
M55	Phil Campbell	NSPO	30.17	1999
M60	Alexander Morton	NSPO	31.71	1991
M65	Alexander Morton	NSPO	33.49	1999

### 100m Freestyle

<b>CATEGORY</b>	COMPETITOR	<b>AGENCY</b>	TIME	YEAR
FO	Natalie Morris	WAPO	1.02.39	1993
F30	Kathryn Morris	NSWCO	1.07.86	2004
F35	Carolyn Harrigan	NSPO	1.13.19	1997
F40	Sylma Malyschko	SAPO	1.21.87	2004
F45	Robyn Payne	QUPO	1.17.30	1996
F50	Mroon George	VINF	1.41.40	2004
MO	Daniel Lee	SAPO	55.13	1999
M30	Wayne Dohmen	WAPO	58.74	1991
M35	Russell Fletcher	VIPO	58.27	1997
M40	Russell Fletcher	VIPO	59.53	1999
M45	Robert Bayley	VIPO	1.07.04	1997
M50	John Scott	NSPO	1.09.99	1996
M55	Phil Campbell	NSPO	1.08.96	1999
M60	Alexander Morton	NSPO	1.12.18	1991
M65	Alexander Morton	NSPO	1.14.87	1997

### 200m Freestyle CATEGORY COMPETITOR

CATEGORY	COMPETITOR	<b>AGENCY</b>	TIME	YEAR
FO	Natalie Morris	WAPO	2.15.71	1993
F30	Kathryn Morris	NSCO	2.31.23	2004
F35	Carolyn Harrigan	NSPO	2.42.98	1999
F40	Sylma Malyschko	SAPO	3.01.85	2004
F45	Robyn Payne	QUPO	2.52.31	1996
F50	Merron George	VINF	3.46.95	2004
MO	Dave Jones	NZPO	2.04.08	1996
M30	Wayne Dohmen	WAPO	2.09.55	1993
M35	Russell Fletcher	VIPO	2.08.03	1997
M40	Russell Fletcher	VIPO	2.14.02	1999
M45	Robert Bayley	VIPO	2.26.73	1997
M50	John Scott	NSPO	2.31.83	1996
M55	Ronald Cowley	NSPO	2.41.39	1990
M60	Alexander Morton	NSPO	2.47.82	1991
M65	Alexander Morton	NSPO	3.03.01	1999

400m Freestyle



									•
CATEGORY	COMPETITOR	AGENCY	TIME	YEAR	M55	Gordon Williams	NSPO	25.53.15	1997
FO	Natalie Morris	WAPO	4.51.04	1997	M60	Ron Cowley	NSPO	24.33.21	1997
F30	Melissa G. Halpin	NSW	5.17.68	1997	M65	Alexander Morton	NSPO	27.29.71	1997
F35	Carolyn Harrigan	NSPO	5.47.55	1999					
F40	Sylma Malyschko	SAPO	6.19.54	2004					
F45	Robyn Payne	QUPO	7.07.41	1999	50m Backs	stroke			
F50	Merron George	VINF	7.55.69	2004	CATEGORY	COMPETITOR	AGENCY	TIME	YEAR
MO	Dave Jones	NZPO	4.28.38	1996	FO	Carmel Clark	NZPO	33.57	1993
M30	Wayne Dohmen	WAPO	4.39.18	1991	F30	Kathryn Morris	NSCO	36.94	2004
M35	Russell Fletcher	VIPO	4.33.43	1997	F35	Carolyn Braybrook	NSPO	38.15	1999
M40	Russell Fletcher	VIPO	4.43.14	1999	F40	Carolyn Braybrook	NSWPO	37.40	2004
M45	Bob Bayley	VIPO	5.16.55	1993	F45	Robyn Payne	QUPO	42.45	1997
M50	John Scott	NSPO	5.27.21	1996	F50	Wenda Trevena	VIPO	50.66	1990
M55	Tom Courtney	VIPO	6.00.13	1993	MO	Ray Parlanti	VIPO	30.11	1986
M60	Alexander Morton	NSPO	6.07.17	1991	M30	Colin Graham	NZPO	32.35	1990
M65	Alexander Morton	NSPO	6.38.82	1997	M35	Russell Fletcher	VIPO	32.86	1997
	,		0.00.02		M40	Grant Odell	NSPO	33.07	1999
=					M45	Barry Beavis	NSPO	36.68	1991
800m Free	•				M50	Barry Beavis	NSPO	36.81	1993
CATEGORY	COMPETITOR	AGENCY	TIME	YEAR	M55	Barry Beavis	NSPO	36.97	1999
FO	Karyn Clark	QUPO	10.01.14	1993	M60	Ron Cowley	NSPO	44.51	1997
F30	Kathryn Morris	NSWCO	10.38.68	2004	M65	Ron Anstee	VIPO	48.04	1999
F35	Carolyn Braybrook	NSPO	13.15.58	1999					
F40	Sylma Malyschko	SAPO	12.41.13	2004					
F45	Robyn Payne	QUPO	13.57.97	1996	100m Back	kstroke			
F50	Merron George	VINF	16.18.04	2004	CATEGORY	COMPETITOR	AGENCY	TIME	YEAR
MO	Kip Hobson	NSPO	9.29.38	1990	FO	Carmel Clark	NZPO	1.12.19	1993
M30	Ross Brown	NZPO	10.03.31	1996	F30	Mellissa G. Haplin	NSPO	1.23.77	1997
M35	Russell Fletcher	VIPO	9.34.77	1997	F35	Carolyn Braybrook	NSPO	1.26.07	1999
M40	Russell Fletcher	VIPO	9.44.42	1999	F40	Carolyn Braybrook	NSPO	1.23.07	2004
M45	Danny White	NSPO	10.56.48	1991	F45	Robyn Payne	QUPO	1.33.96	1996
M50	John Scott	NSPO	11.40.32	1996	MO	Ray Parlanti	VIPO	1.05.88	1986
M55	Phil Campbell	NSPO	12.36.09	1999	M30	Grant O'Dell	NSPO	1.11.11	1991
M60	Ron Cowley	NSPO	13.04.36	1997	M35	Roger Ford	NSPO	1.22.07	1986
M65	Alexander Morton	NSPO	14.13.09	1999	M40	Grant Odell	NSPO	1.11.92	1999
1500m Fre	oostylo				M45	Barry Beavis	NSPO	1.27.53	1991
	•	A CENCY	TIME	VEAD	M50	Barry Beavis	NSPO	1.23.64	1997
	COMPETITOR	AGENCY		YEAR	M55	Barry Beavis	NSPO	1.25.04	1999
FO	Karyn Clark	QUPO	19.02.80	1993	M60	Ron Cowley	NSPO	1.39.75	1997
F30	Karyn Locke	AUPO	21.20.84		M65	Derrek Adams	VIPO	1.52.66	1997
F40	Robyn Payne	QUPO	26.12.17		1005	Deffet Additio	VII O	1.52.00	1771
F45	Christine Ellis	VIPO	25.22.51						
MO	Tony Bucci	VIPO	18.21.82		50m Breas	tstroke			
M30	Wayne Dohmen	WAPO	19.16.47			COMPETITOR	AGENCY	TIME	YEAR
M35	Russell Fletcher	VIPO	18.15.09		FO	Tracy Stone	NSPO	37.04	1997
M40	Russell Fletcher	VIPO	18.44.31		F30	Dawn Lunn	SAPO	39.99	1990
M45	Robert Bayley	VIPO	20.59.84		F35	Carolyn Braybrook	NSPO	38.47	1997
M50	Danny White	NSPO	22.31.66	1999	133	Caroly II Diay Diook	1451 0	JU. 77	1221



F40	Carolyn Braybrook	NSWPO	45.01	2004	M65	Alexander Morton	NSPO	49.18	1997
F45	Robyn Payne	QUPO	46.33	1996	100m Butt	aufl.			
F50	Wenda Trevena	VIPO	61.39	1990	100m Butt	•			
MO	Christopher Woods	NSPO	31.20	1996		COMPETITOR	AGENCY		YEAR
M30	Wayne Dohmen	WAPO	34.90	1991	FO	Natalie Morris	WAPO	1.08.77	1997
M35	Kevin Brown	NZPO	35.15	1996	F30	Karyn Locke	AUPO	1.18.73	1997
M40	John Laugesen	NZPO	37.02	1997	F40	Robyn Payne	QUPO	1.47.53	1993
M45	Max Nathan	VIPO	39.59	1988	F45	Robyn Payne	QUPO	1.45.73	1996
M50	Peter McMonagle	QUFI	37.62	2004	MO	Warren Whatmough	VIPO	1.02.13	1990
M55	Max Nathan	VIPO	42.11	1999	M30	Dean Elphick	WAPO	1.07.43	1991
M60	Alexander Morton	NSPO	41.75	1996	M35	Russell Fletcher	VIPO	1.06.72	1997
M65	Alexander Morton	NSPO	43.87	1997	M40	Russell Fletcher	VIPO	1.08.00	1999
					M45	Robert Bayley	VIPO	1.15.25	1997
					M50	Ted Thompson	WAPO	1.31.23	2004
	Breaststroke				M55	John McInerney	NSPO	2.03.71	1990
	ORY COMPETITOR	AGENCY		YEAR	200m Indi	vidual Medley			
FO	Louise Bastian	SAPO	1.23.78	1991		COMPETITOR	AGENCY	TIME	YEAR
F30	Dawn Lunn	SAPO	1.31.44	1990	FO				
F35	Carolyn Harrigan	NSPO	1.26.00	1999		Natalie Morris	WAPO	2.36.09	1993
F40	Sylma Malyschko	SAPO	1.46.54	2004	F30	Kathryn Morris	NSCO	2.55.77	2004
F45	Robyn Payne	QUPO	1.48.22	1996	F35	Yoshie Machida	VIEN	3.21.59	1999
MO	Christopher Woods	NSPO	1.09.67	1996	F40	Carolyn Braybrook	NSPO	3.03.72	2004
M30	Wayne Dohmen	WAPO	1.17.47	1991	F45	Robyn Payne	QUPO	3.24.54	1996
M35	Russell Fletcher	VIPO	1.20.53	1997	F50	Merron George	VINF	4.27.10	2004
M40	Grant Odell	NSPO	1.23.91	1999	MO	Tony Bucci	VIPO	2.21.96	1999
M45	Max Nathan	VIPO	1.27.47	1988	M30	Wayne Dohmen	WAPO	2.27.43	1991
M50	Peter McMonagle	QUFI	1.32.02	2004	M35	Russell Fletcher	VIPO	2.27.80	1997
M55	Max Nathan	VIPO	1.37.22	1999	M40	Russell Fletcher	VIPO	2.31.73	1999
M60	Alexander Morton	NSPO	1.38.68	1991	M45	Robert Bayley	VIPO	2.59.38	1997
M65	Josh Wilson	NSPO	1.32.78	1996	M50	Ted Thompson	WAPO	3.09.27	2004
					M55	Barry Beavis	NSPO	3.25.75	1999
E0m P	uttorfly				M60	Alexander Morton	NSPO	3.37.33	1996
	utterfly			\/= A D	M65	Josh Wilson	NSPO	4.53.43	1996
	ORY COMPETITOR	AGENCY		YEAR	4 x 50m Fr	eestyle Relay			
FO	Natalie Morris	WAPO	31.38	1993		COMPETITOR	AGENCY	TIME	YEAR
F30	Tina Kemp	VIPO	30.34	1993	F70+	Western Australia	WAPO	2.05.18	2004
F40	Carolyn Braybrook	NSPO	36.19	2004	F120+	Western Australia	WAPO	1 55 66	2004

F120+

M70+

M120 +

M160+

M200+

F70+

F120+

M70+

F45

F50

MO

M30

M35

M40

M45

M50

M55

M60

Robyn Payne

Merron George

Wayne Woltsche

Mepi Faoagali

Shane Gore

Philip Clews

**Barry Beavis** 

**Barry Beavis** 

Alexander Morton

**Robert Bayley** 

QUPO

VINF

VIPO

VIFI

WAPO

VIPO

**NSPO** 

**NSPO** 

**NSPO** 

QUPO

47.39

57.00

27.78

28.69

29.28

31.21

32.99

34.83

35.66

44.84

1996

2004

1991

2004

1999

1996

1997

1997

1999

1991

Western Australia

Western Australia

Queensland Fire

New South Wales (B)

Victoria Fire

**Oueensland** 

Western Australia

Western Australia

4 x 100m Freestyle Relay

**CATEGORY COMPETITOR** 

WAPO

**WAPO** 

VIFI

**NSPO** 

QUFI

**OUPO** 

WAPO

**WAPO** 

2004

1991

1999

1993

2004

**YEAR** 

1991

1996

1991

1.55.66

1.44.09

1.47.85

1.59.13

2.02.29

4.48.98

6.06.49

3.52.72

**AGENCY TIME** 



M120+	Melbourne Swans	VIPO	4.12.96	1999	
M160+ M200+	Victoria New South Wales	VIPO NSPO	4.38.06 4.28.30	1991 1993	
MIX 120+	New Zealand	NZPO	4.41.82	1996	
4 x 50m l	Medley Relay				
F70+	Queensland	QUPO	2.26.06	1991	
F120+	Western Australia	WAPO	2.28.86	2004	
M70+	Western Australia	WAPO	2.00.58	1991	
M120+	Victoria Fire	VIFI	2.07.87	1999	
M160+	New South Wales	NSPO	2.19.22	1993	
M200+	N.S.W. Police	NSPO	2.28.48	1999	
MIX70+	Western Australia	WAPO	2.12.64	1991	
MIX120+	New Zealand	NZPO	2.20.19	1996	
MIX160+	Victoria	VIPO	2.34.48	1991	

### **TENPIN BOWLING (67)**

Singles — CATEGORY C grade	Female COMPETITOR Natalie Fergusson	<b>AGENCY</b> NSCO	SCORE 822	<b>YEAR</b> 1999
Singles — CATEGORY A grade B grade C grade	Male COMPETITOR Luke Dick Jim McLaughliny Tony Waltond	AGENCY WAPO SAPO WAPO	<b>SCORE</b> 1061 1031 1053	<b>YEAR</b> 2004 2004 2004
<b>Doubles</b> — <b>CATEGORY</b> C grade	- <b>Female</b> COMPETITOR Gai Sterling/ Natalie Fergusson	<b>AGENCY</b> NSCO	<b>SCORE</b> 1429	<b>YEAR</b> 1999

Doubles —	- Maie			
<b>CATEGORY</b>	COMPETITOR	<b>AGENCY</b>	<b>SCORE</b>	<b>YEAR</b>
A grade	Luke Dick/			
	Brian Joynes	WAPO	2084	2004
B grade	Bryan venning/			
	Barry England	SAPO	1918	2001
C grade	Brian Venning/			
	Barry England	VIPO	1931	2004

Teams — I	Male			
CATEGORY	COMPETITOR	<b>AGENCY</b>	<b>SCORE</b>	<b>YEAR</b>
A grade	Bryan Venning/			

	Dave Scarborough/ Barry England/	5400		4000
B grade	Dave Turnbull Luke Dick/ Peter Fredericks	SAPO	3433	1999
C grade	Ray Hinds Brian Joynes Peter David/	WAPO	3602	2004
	Michael Brayly/ P.J.Milne/ Phil Parson	VIPO	3372	2001

Teams — F	Female			
<b>CATEGORY</b>	COMPETITOR	<b>AGENCY</b>	<b>SCORE</b>	YEAR
C grade	Natalie Ferguson			

Sharon Kelso/ Gai Stirling/

Aileen Devine NSCO/QLPO2491 2001

## All Events - Female CATEGORY COMPETITOR AGENCY SCORE YEAR

CALLOOM	COMI ETTION	MOLITO	JCOIL	
B grade	Janice St Vincent	NSCO	2477	1999
B grade	Natalie Fergusson	NSCO	2521	1999

### All Events - Male CATEGORY COMPETITOR AGENCY SCORE YEAR

CALLGONI	COMPLITION	AGLINCI	JCOKE	ILAN
A grade	Luke Dick	WAPO	3300	2004
B grade	Garry Srnfield	SAPO	2811	2004
C grade	Tony Walton	WAPO	2781	2004

### TRACK & FIELD (70)

#### Track

IUUN
------

CATEGORY	COMPETITOR	<b>AGENCY</b>	TIME	YEAR
FO	Tracy Phillips	NZPO	12.60	1996
F30	Ann Heitman	WAPO	14.00	1996
F35	Ann Heitman	WAPO	14.00	2004
F40	Pam Hayes	NSPO	15.02	1991
F45	Phillipa Edgell	VIPO	16.41	1997
MO	John DeLeo	WAPO	10.50	1996
M30	Paul Hurney	NSPO	10.97	1984
M35	Don Morris	QUPO	11.60	1991



M40	Kelvin Peart	VIPO	11.50	1984
M45	Geoff Cowell	NSPO	12.03	1984
M50	Paul Hurney	NSPO	12.39	2004
M55	lan Stewart	VIPO	13.10	1986
M60	Roy Petrie	NZFI	14.06	2001
M65	Peter Berry	NSPO	15.31	2004

#### 200m

CATEGORY	COMPETITOR	<b>AGENCY</b>	TIME	YEAR
FO	Tracy Phillips	NZPO	26.10	1996
F30	Lynley Aldridge	NZPO	28.50	1996
F35	Ann Heitman	WAPO	30.73	2004
F40	Pam Hayes	NSPO	30.18	1991
F45	Leslie Hamilton	QLPO	41.50	2001
MO	John DeLeo	WAPO	22.30	1996
M30	Paul Hurney	NSPO	22.02	1984
M35	David Lowbridge	NSPO	23.47	2001
M40	Kelvin Peart	VIPO	23.80	1984
M45	Paul Hurney	NSPO	24.14	1997
M50	Alan Pollock	NSPO	25.97	1990
M55	Gordon Munn	QUPO	26.90	1990
M60	Roy Petrie	NZFI	28.06	2001
M65	Bob Soulsby	VIFI	33.53	2001

#### 400m

<b>CATEGORY</b>	COMPETITOR	<b>AGENCY</b>	TIME	YEAR
FO	Justine Douglas	QUPO	57.49	1991
F30	Lynley Aldridge	NZPO	1.02.80	1996
F35	Wendy Booth	SAPO	1.12.12	2004
F40	Pam Hayes	NSPO	1.05.45	1993
F45	Phillips Edgell	VICPOL	1.20.48	1997
MO	John DeLeo	WAPO	48.90	1996
M30	John Deleo	WAPO	49.50	2004
M35	David lowbridge	NSPO	53.47	2001
M40	Kelvin Peart	VIPO	52.51	1984
M45	Alan Pollock	NSPO	55.70	1986
M50	Alan Pollock	NSPO	56.38	1990
M55	Alan Pollock	NSPO	57.64	1993
M65	Alan Pollock	NSPO	1.07.09	2004

#### 800m

CATEGORY	COMPETITOR	<b>AGENCY</b>	TIME	YEAR
FO	Justine Douglas	QUPO	2.14.78	1991
F30	Lynley Aldridge	NZPO	2.24.20	1996

F35	Phillipa Edgell	VIPO	2.51.63	1990
F40	Pam Hayes	NSPO	2.26.59	1993
F45	Phillipa Edgell	VIPO	3.09.71	1997
MO	Stephen Crowe	VIPO	1.54.90	1986
M30	Graeme Whittington	NSPO	1.57.35	1984
M35	John Gumieniuk	NSPO	2.02.90	1988
M40	Mick Cull	NZPO	2.04.10	1988
M45	Alan Pollock	NSPO	2.08.80	1986
M50	Bert Gaudion	VIPO	2.11.49	1984
M55	Alan Pollock	NSPO	2.16.57	1993
M60	Albert Carse	WAPO	2.13.69	2004
M65	Raymond Langmead	NZPO	2.56.40	1996

#### 1500m

<b>CATEGORY</b>	COMPETITOR	<b>AGENCY</b>	TIME	YEAR
FO	Justine Douglas	QUPO	4.50.15	1991
F30	Lynley Aldridge	NZPO	4.53.20	1996
F35	Dolyne Bugdenll	QLPO	5.41.20	2001
F40	Pam Hayes	NSPO	4.52.27	1993
F45	Phillipa Edgell	VIPO	6.16.89	1999
F50	Pam Minahan	WAPO	6.48.45	2004
MO	Robert Caskie	AUPO	3.53.72	1990
M30	Graeme Whittington	NSPO	4.10.20	1984
M35	Bill Hunter	QUPO	4.10.10	1996
M40	Lachie Cameron	NZPO	4.23.70	2001
M45	Albert Carse	WAPO	4.28.48	1990
M50	Mike Morrissey	NZEN	4.39.53	2004
M55	Bob Piper	NSPO	4.53.70	1986
M60	Albert Carse	WAPO	4.52.44	2004
M65	Raymond Langmead	NZPO	5.50.50	1996

#### 3000m

CATEGORY	COMPETITOR	AGENCY	IIME	YEAR
FO	Jacqui Robinson	AUCU	10.56.18	1993
F30	Lynley Aldridge	NZPO	10.45.40	1996
F40	Pam Hayes	NSPO	11.39.74	1993
F45	Phillipa Edgell	VIPO	14.46.95	1997

#### 5000m

<b>CATEGORY</b>	COMPETITOR	<b>AGENCY</b>	TIME	YEAR
FO	Susan Page	VIPO	18.54.35	1991
F30	Deidre Clemens	WAPO	20.20.29	1991
F35	Wendy Booth	SAPO	22.25.55	2004
F40	Pam Hayes	NSPO	19.53.13	1991
MO	David Eadie	VIPO	14.52.30	1991



M30	Bill Hunter	QUPO	15.18.02	1993
M35	Bill Hunter	QUPO	15.10.50	1997
M40	Lachie Cameron	NZPO	16.15.10	2001
M45	Russell Johnson	VIFI	16.19.90	1999
M50	Bob Piper	NSPO	17.22.00	1984
M55	John Hughes	NZPO	17.21.50	1988
M60	Albert Carse	WAPO	18.47.03	1999
M65	Raymond Langmead	NZPO	20.51.80	1996

#### 10000m

CATEGORY	COMPETITOR	AGENCY	TIME	YEAR
FO	Susan Page	VIPO	38.42.80	1991
F30	Deidre Clemens	WAPO	46.06.80	1991
F35	Pam Hayes	NSPO	42.17.00	1991
F40	Heather Blong	NZPO	47.18.40	2001
F45	Helen Joachm	QLPO	54.20.35	2001
MO	Bill Hunter	QUPO	32.06.40	1986
M30	John Gumieniuk	NSPO	32.02.07	1984
M35	Paul Houston	QUPO	33.06.62	1991
M40	Daniel O'Connell	NZPO	34.49.20	1991
M45	Russell Johnson	VIFI	33.52.06	1999
M50	Bob Curtis	VIPO	36.02.48	1993
M55	John Hughes	NZPO	36.09.70	1988
M60	Raymond Langmead	NZPO	44.16.01	1990
M65	Raymond Langmead	NZPO	42.08.00	1996

#### 80m Hurdles

CATEGORY	COMPETITOR	AGENCY	TIME	YEAR
M65	Gordon Gourlay	VIPO	16.50	1999

#### 100m Hurdles

COMPETITOR	<b>AGENCY</b>	TIME	YEAR
Tracey Phillips	NZPO	15.30	1996
Ann Heitman	WAPO	17.80	1996
Ann Heitman	WAPO	18.37	2004
Pam Hayes	NSPO	20.25	1993
	Tracey Phillips Ann Heitman Ann Heitman	Tracey Phillips NZPO Ann Heitman WAPO Ann Heitman WAPO	Tracey Phillips NZPO 15.30 Ann Heitman WAPO 17.80 Ann Heitman WAPO 18.37

#### 110m Hurdles

16.00	
10.00	1996
17.26	1999
18.00	1996
21.00	1988
20.21	1990

M50	Sam Dempster	VIPO	29.43	1990
M55	Gordon Munn	QUPO	20.46	1990
M60	Roy Petrie	NZFI	19.22	2001
M65	Peter Berry	NSPO	30.73	2004

#### 300m Hurdles

<b>CATEGORY</b>	COMPETITOR	<b>AGENCY</b>	TIME	<b>YEAR</b>
M50	Alan Pollock	NSPO	49.68	1991
M55	lan Stewart	VIPO	55.30	1991
M60	Gordon Gourlay	VIPO	58.91	1991

#### **400m Hurdles**

COMPETITOR	<b>AGENCY</b>	TIME	<b>YEAR</b>
Tracey Phillips	NZPO	1.09.10	1996
Lisa Blewitt	QLPO	1.28.82	2001
John DeLeo	WAPO	56.20	1996
Simon Brand	VIPO	59.97	1999
Bill Barker	NSPO	1.12.56	1999
Eric Brouwers	VIPO	1.02.59	1999
Alan Pollock	NSPO	1.07.70	1988
Arthur McCarthy	VIPO	1.12.33	1999
	Tracey Phillips Lisa Blewitt John DeLeo Simon Brand Bill Barker Eric Brouwers Alan Pollock	Tracey Phillips NZPO Lisa Blewitt QLPO John DeLeo WAPO Simon Brand VIPO Bill Barker NSPO Eric Brouwers VIPO Alan Pollock NSPO	Tracey Phillips NZPO 1.09.10 Lisa Blewitt QLPO 1.28.82 John DeLeo WAPO 56.20 Simon Brand VIPO 59.97 Bill Barker NSPO 1.12.56 Eric Brouwers VIPO 1.02.59 Alan Pollock NSPO 1.07.70

## 3000m Steeplechase CATEGORY COMPETITOR

MO	Adrian Wrout	VIPO	9.58.16	1991	
M30	John Gumieniuk	NSPO	10.23.10	1984	
M35	Trevor Philpot	VIPO	10.30.37	1999	
M40	Daniel O'Connor	NZPOL	10.42.31	1991	
M45	Albert Carse	WAPOL	10.55.47	1991	
M50	Alan Bennie	AUCU	11.57.73	1999	

AGENCY TIME YEAR

### 1500m Walk

CALEGORY	COMPETITOR	AGENCY	IIIVIE	YEAK
FO	Kylie Saunders	SAPO	10.45.68	1993
F35	Chris Millman	NSPO	9.38.71	1993

### 3000m Walk

<b>CATEGORY</b>	COMPETITOR	<b>AGENCY</b>	TIME	YEAR
FO	Yvonne Waters	VIPO	15.56.59	1991
F30	Denise Bird	AUPO	22.19.48	1991
F35	Debbie Robertson	VIPO	17.43.49	2001
F40	Heather Blong	NZPO	20.57.31	1999
F45	Rose-Maree Hollaway	WANF	17.34.85	2004



F65	Val Walsh	VIPO	22.15.87	1999
MO	Stephen Bourke	VIPO	14.47.00	1984
M30	Marcus Coppock	VIPO	15.17.30	1988
M35	Kevin Cassidy	VIFI	15.36.94	1999
M40	Andrew Parker	VIPO	15.11.14	1997
M45	Andrew Parker	VISO	17.44.56	1999
M50	Barry Hay	NSPO	16.13.70	1990
M55	Ian Goodsell	NSPO	18.10.10	1988
M60	Gordon Gourlay	VIPO	17.44.50	1990
M65	Gordon Gourlay	VIPO	19.44.00	1999

F160+	Western Australia	WAPO	2.20.60	2004
M120+	Mixed		1.51.12	2004
1600m	Swedish Relay			
CATEGO	RY COMPETITOR	AGENC'	Y TIME	YEAR
MO	Martin Clancy-Lowe			
	Darryl Brands/			
	Chris Stanley/			

WAPO

4.19.79 1999

Allan Berry

### 4 x 100m Relay

CATEGORY	COMPETITOR	AGENCY	TIME	YEAR
F70+	New South Wales	NSPO	50.14	1991
F120+	Western Australia	WAPO	59.98	2004
M70+	Western Australia	WAPO	44.66	1991
M120+	New Zealand	NZPO	46.10	1996
M160+	Western Australia	WAPO	49.90	2004
M200+	New South Wales	NSPO	58.25	2004
MIX70+	Western Australia	WAPO	48.90	1996
MIX120+	Western Australia	WAPO	50.60	1996
MIX160+	New Zealand	NZPO	1.02.00	1996

## <u>FIELD</u>

Discus				
<b>CATEGORY</b>	COMPETITOR	<b>AGENCY</b>	DIST/	<b>YEAR</b>
			<b>HEGHT</b>	
FO	Julia Lycett	SAPO	38.34	1990
F30	Alice Arigo	PNPO	29.68	2001
F35	Delia Quigley	AUPO	26.93	1997
F40	Patsy Boddison	VIPO	23.25	1999
F45	Phillipa Edgell	VIPO	22.69	1999
F50	Annabell Andrews	QUPO	16.63	1999
F65	Val Walsh	VIPO	21.86	1999
MO	Grant Edwards	AUPO	40.88	1990
M30	Grant Edwards	AUPO	42.50	1993
M35	Grant Edwards	AUPO	41.68	1997
M40	Grant Edwards	AUPO	38.27	2004
M45	Glenn Crompton	NSPO	29.85	1999
M50	Ralph Scrivens	NSPO	37.62	2001
M55	Charles Paframan	SACO	34.79	2001
M60	Charles Palframann	SACO	33.37	2004
M65	Gordon Gourlay	VIPO	25.10	2001

### 4 x 200m Relay

<b>CATEGORY</b>	COMPETITOR	<b>AGENCY</b>	TIME	<b>YEAR</b>
FO	Nancy Nona/	QUPO/		
	Danielle James/	SAPO /		
	Amanda Francis/	SAPO/		
	Kathy Roberts)	SAPO	2.11.10	1999
F120+	Western Australia	WAPO	2.12.10	2004
M70+	Western Australia	WAPO	1.34.80	1996
M120+	New Zealand	NZPO	1.37.62	1993
M160+	New South Wales	NSPO	1.48.51	1993
MIX70+	New Zealand	NZPO	1.45.00	1996
MIX120+	Mixed		1.44.98	2004
MIX160+	New South Wales	NSPO	2.01.12	1993
MIX200+	New South Wales	NSPO	2.02.93	2004

# 4 x 400m RelayCATEGORY COMPETITORAGENCY TIMEYEARMix 120VICPOL4.18.361997

800m Swedish Relay						
F70+	Victoria Mixed	VIPO	1.56.15	2004		

Hammer T	hrow			
<b>CATEGORY</b>	COMPETITOR	<b>AGENCY</b>	DIST/	<b>YEAR</b>
			<b>HEGHT</b>	
FO	Leah Morgan	NZPO	30.60	1999
F30	Delia Quigley	AUPO	30.34	1996
F35	Delia Quigley	AUPO	29.48	1997
F40	Patsy Boddison	VIPO	19.09	1999
MO	Grant Edwards	AUPO	53.72	1990
M30	Grant Edwards	AUPO	49.56	1993
M35	Grant Edwards	AUPO	46.47	1997
M40	Nigel Withell	NZPO	24.50	1996
M45	Steve Driesen	VIEN	31.45	1999
M50	Vic Huggins	NSPO	25.71	1997



		~2	P	erth 2	004 – R	esults book	Y	102	7
M55	Samuel Rarere	NZPO	25.50	1993		Alison Spong	NSFI	5.27	2004
M60	Samuel Rarere	NZPO	24.50	1997	F30	Tracey Miron	NZPO	4.52	1996
M65	Ray Murdoch	NSPO	21.15	2001	F35	Ann Heitman	WAPO	4.21	2004
					F40	Sonia Mangelson	SAPO	2.34	2004
U:-b I					F45	Phillipa Edgell	VIPO	4.11	1999
High Ju	-		D16=/	\/= A D	MO	Tim Wrightson	QUPO	6.77	1991
CALEGO	ORY COMPETITOR	AGENCY		YEAR	M30	lan Frater	NSPO	6.24	1993
			HEGHT		M35	Ray McLeod-Dryden	VIPO	5.71	1990
FO	Tracy Phillips	NZPO	1.75	1996	M40	Ray McLeod-Dryden	VIPO	5.69	1991
F30	Tracey Miron	NZPO	1.45	1996	M45	Owen Heness	AUPO	5.31	1993
F35	Ann Heitman	WAPO	1.25	2001	M50	Geoff Cowell	NSPO	4.68	1991
MO	John DeLeo	WAPO	1.96	1996	M55	Gordon Munn	QUPO	4.79	1990
M30	John Deleo	WAPO	1.82	2004	M65	Bob Soulsby	VIFI	3.25	2001
M35	David Wilkins	VIPO	1.72	1993					
M40	Nev Graham	NSPO	1.65	2001	Pole Va	ult			
M45	David Wilkins	VIPO	1.55	2004	CATEGO	ORY COMPETITOR	<b>AGENCY</b>	DIST/	<b>YEAR</b>
M50	Harry Taylor	VIPO	1.40	1984				HEGHT	•
M55	Neville Sinkinson	SACO	1.35	1999	МО	Peter Zeitz	SAPO	2.65	1990
M60	Gordon Gourlay	VIPO	1.50	1990	M30	Brett Randall	VIPO	4.00	1990
M65	Gordon Gourlay	VIPO	1.35	1999	M40	David Wilkins	VIPO	2.15	2001
					M55	Ron Daniels	SAPO	3.25	1990
Javelin									
	RY COMPETITOR	AGENCY	DIST/	YEAR	Shot Pu	ıt			
			HEGHT	•		ORY COMPETITOR	AGENCY	DIST/	YEAR
FO	Joanna Stone	QUPO	49.48	1997	C/11200		71021101	HEGHT	
F30	Lois Simpson	NZPO	33.50	1996	FO	Joanna Stone	QUPO	11.91	1997
F35	Linda Nimmo	WAPO	34.33	2004	F30	Gina Sheck	NZPO	9.92	2001
F40	Annabell Andrews	QUPO	18.14	1993	F35	Michelle Sparks	VIPO	8.99	1999
F45	Phillips Edgell	VICPOL	20.91	1997	F40	Sonja Mangelson	SAPO	8.52	2004
F50	Annabell Andrews	QUPO	22.32	2001	F45	Phillipa Edgell	VIPO	7.11	1999
F65	Val Walsh	VIPO	25.12	1999	F50	Annabell Andrews	QUPO	6.69	1999
MO	Steve Madeo	QLPO	63.99	2001	F65	Val Walsh	VIPO	6.73	1999
M30	Corrie Verhey	VIPO	49.98	1988	MO	Grant Edwards	AUPO	14.70	1990
M35	Ken Gittins	QLCO	48.72	2001	M30	Grant Edwards	AUPO	15.26	1993
M40	Vic Huggins	NSPO	48.21	1984	M35	Grant Edwards	AUPO	14.50	1997
M45	Harvey Cleggett	VIPO	40.14	1999	M40	Grant Edwards	AUPO	13.09	2004
M50	M (Sonny) Bennett	NSPO	46.01	1984	M45	Richard Shaw	NSPO	11.12	1988
M55	Victor McLaglen	SAPO	30.56	1991	M50	M (Sonny) Bennett	unk	12.13	1984
M60	Samuel Rarere	NZPO	32.12	1997	M55	Mick Palmer	AUPO	11.00	1997
M65	Bob Soulsby	VIFI	20.15	1997	M60	Charles Palframann	SACO	10.78	2004
					M65	Bob Soulsby	VIFI	8.44	2001
Long Ju	ımp					,		2	
_	ORY COMPETITOR	AGENCY	DIST/	YEAR	Triple J	итр			
FO	Tracy Phillips	NZPO	HEGHT	1996	CATEGO	DRY COMPETITOR	AGENCY		YEAR
F()				1990				<b>HEGHT</b>	-



FO	Tracy Phillips	NZPO	11.06	1996
F30	Lyndell Sharpe	SAPO	9.05	1990
F35	Ánn Heitman	WAPO	7.46	2001
F45	Phillipa Edgell	VIPO	7.94	1997
MO	Justin Sieverts	NSPO	14.09	1997
M30	R. Seckold	NSPO	12.18	1984
M35	Gavin Bennett	NZPO	11.29	1996
M40	lan Clark	VIPO	11.04	1984
M45	Owen Heness	AUPO	10.76	1990
M50	Mick Palmer	AUPO	9.65	1996
M55	Gordon Munn	QUPO	10.10	1990
M60	Gordon Gourlay	VIPO	9.23	1990
M65	Bob Soulsby	VIFI	6.99	2001

M35	Paul Hayden	QLPO	1.25.05	2001
M40	Lachie Cameron	NZPO	1.20.20	2001
M45	Michael Varker	AUPS	1.26.50	2001
M50	Garry McKenzie	QLCO	1.28.44	2001
M55	Danny White	NSPO	1.37.50	2001
M60	Phil Scott	NSPO	1.46.44	2001
Draugh thorse	John Tanti	AUPO	2.24.47	1997

### **TRIATHLON**

M30

Individual				
<b>CATEGORY</b>	COMPETITOR	<b>AGENCY</b>	TIME	YEAR
FO	Emma graham	QLPO	1.29.16	2001
F30	Wendy Sharp	NSPO	1.47.09	1997
F35	Wendy Sharp	NSPO	1.33.38	2001
F40	Jo Holden	NZPO	1.51.55	1997
MO	Matt Stephens	SAPO	1.21.28	1999

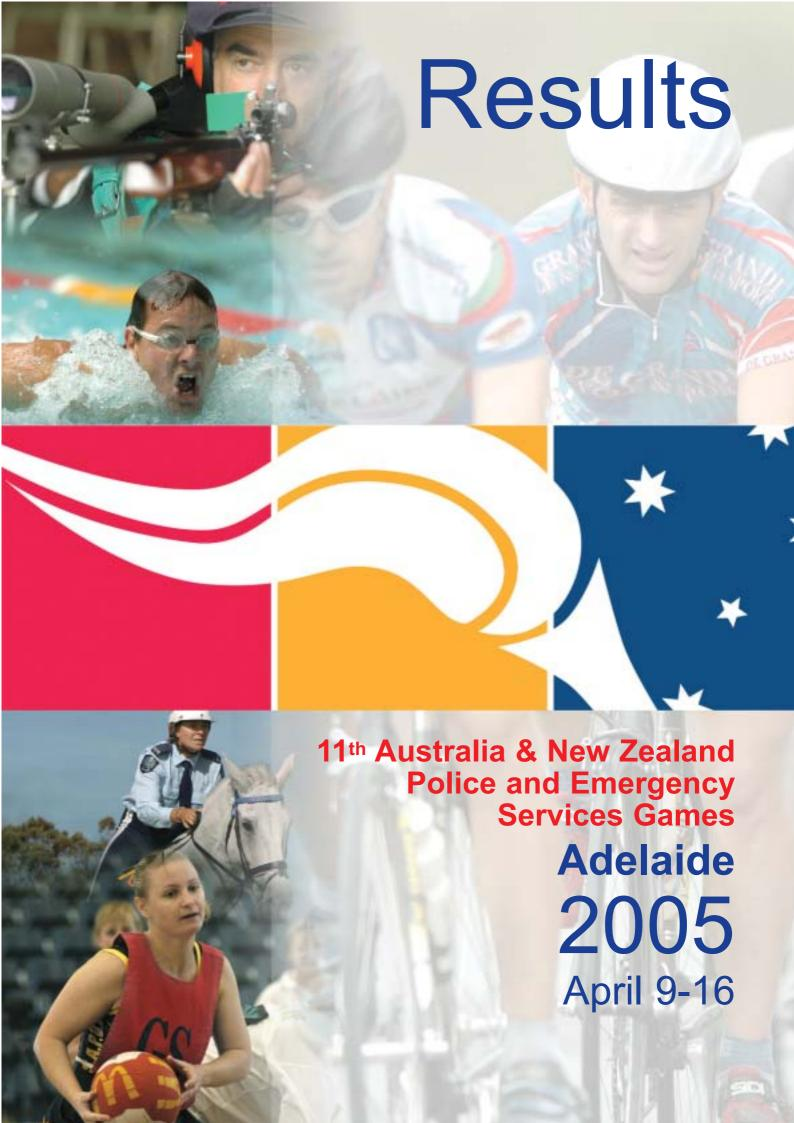
SAPO

1.18.22

2001

**Matt Stephens** 

Relay				
CATEGORY	COMPETITOR	AGENCY	TIME	YEAR
FO	Carolyn Braybrook/			
	Julie Tompkins/			
	Lisa Phillips	NSPO	1.47.22	2001
MO	The Muthas			
	Brett Harman/			
	Ted Harman/			
	Paul Edebone)	VIPO	1.30.13	1999
M35	Flying Firemen			
	Tony Westcott/			
	Col Bibby/			
	Mick McIntyre)	VIFI	1.24.20	1999
MIX O	Elissa Patterson/			
	Bruce Brennan/			
	Troy Gildersleeve	WAPO	1.25.34	2001





# Adelaide 2005 April 9-16

## Australia & New Zealand Police and Emergency Services Games

## www.anzpolicegames.asn.au

Since 1984, Police service personnel throughout Australia have gathered under the umbrella of a national sporting event. Over the years, this biennial event which offers up to 50 sporting events to cater for competitors of all ages and ability has expanded to welcome emergency service personnel and embrace competitors from New Zealand and Asia Pacific. This event creates the opportunity for men and women who share a common bond through law enforcement and emergency service to build camaraderie and promote healthy living.

Eligible agencies include Police, Fire, Ambulance and other emergency service personnel. Government agencies that perform a law enforcement role, such as Corrections, Customs and Sheriff's Office personnel, just to name a few are also eligible to enter.

The South Australia Police Sports Federation was proud to host the 11th Australian & New Zealand Police and Emergency Services Games. Competing in 45 different sports these extremely successful Games will be a lasting memory to all of those that were in Adelaide.

The South Australia Police were successful for the first time in securing the "Police Services Trophy" which is contested over selected events during the Games. Along with this success, South Australia Police also won the "Emergency Services Trophy". This trophy, the second Games for it to be contested at, is also over selected events, however as all agencies are eligible to compete, it was a great honour for South Australia Police to be successful.

The next Games are being hosted in 2008 at Coffs Harbour, New South Wales and dates for this event are still to be released, however I encourage members of all organisations to attend. The New South Wales Police Council of Sport has already commenced work to make the Games a success. Together with this beautiful area, the New South Wales Police Council of Sport and the people of Coffs Harbour will ensure that everyone will not only enjoy the competition that will be offered, but the friendship, camaraderie and spirit of the Games will be something to be remembered.

I must also acknowledge the sponsors and assistance provided to the event by the different emergency service organisations as this was nothing short of spectacular and without the level of support provided, the Games would not have been able to be delivered.

Finally, I was honoured to work alongside the event team that delivered the Games to the Police and emergency service community. Each of those members brought something special to the event and contributed to the overall success. The South Australia Police Sports Federation recognises each of those persons and thanks them for their commitment and the valued work they performed.

Allan Vilcins
Games Executive Officer
Secretary, South Australia Police Sports Federation

## **EMERGENCY SERVICES TROPHY**

Name	Agency	State/ Country	Time	Fastest	Points	QLD POL	VICPOL	QLD FIRE	NSW POL	NSW CORRECT	SAPOL	WAPOL	SAAS	SAMFS	VIC AMB	QLD AMB	VIC SES	SA DEFENCE	AFP
Athletics																			
100 METRE - MA	<b>LE</b>																		
Morgan COULL	Ambulance	SA	11.61	1ST	5	Ш							5						
Peter CRANE	Ambulance	VIC	11.85	2ND	3	ш								_	3				
Andrew CHANDLER	MFS	SA	11.88	3RD	1									1					
100 METRE - FEA	MALE																		
Kate BUCKERIDGE	Police	VIC	12.68	1ST	5	ш	5								Ш				
Ramona CASEY	Police	NSW	12.98	2ND	3	ш			3										
Lynda CRISP	Police Ambulance	SA SA	12.98 13.11	2ND 3RD	3	Н					3		1						
Abbey DUNN	Ambulance	SA	13.11	SKD	' '								ı						l
Road Race																			
10 KILOMETRE	- MALE																		
Matt WHITE	Police	SA	34.09	1ST	5						5								
Martin SCHOT	Ambulance	QLD	41.49	2ND	3											3			
Mark TUPPIN	SES	VIC		3RD	1												1		
10 KILOMETRE -	FEMALE																		
Nicole SIMON	Defence	SA	42.21	1ST	5	Ш									Ш			5	
NO COMPETITOR	NIL	OTHER		2ND	3	Ш													
NO COMPETITOR	NIL	OTHER		3RD	1														
Swimming																			
100 METRE FREE	STYLE - M	ALE																	
Mark D'HAGE	Police	QLD	59.98	1ST	5	5													
Wayne WOLTSCHKE		VIC	1.00.31	2ND	3		3												
Darryl HURLEY	Fire	QLD	1.01.16	3RD	1	ш		1											
100 METRE FREE	STYLE - FE	MALE																	
Kathryn MORRIS	Corrections	NSW	1.08.23	1ST	5					5									
Carolyn MARTIN	Police	NSW	1.14.78	2ND	3				3										
Joanne STARR	Police	QLD	1.16.59	3RD	1	1													
Triathlon																			
MALE																			
Matthew STEPHENS	Police	SA	1.02.22	1ST	5	П					5								
Matthew WHITE	Police	SA	1.04.50	2ND	3						3								
Michael VARKER	Police AFP	VIC	1.08.19	3RD	1		1												
FEMALE																			
Dani STEPHENS	Police	SA	1.10.17	1ST	5						5								
Kylie BAKER	Police	SA	1.20.47	2ND	3						3								
Rulan CARR	Police	WA	1.22.03	3RD	1							1							
RESULTS						6	9	1	6	5	24	1	6	1	3	3	1	5	
							'	'		J		'	J		J	J		J	

## **AUSTRALIA & NEW ZEALAND POLICE GAMES TROPHY**

NAME	STATE	TIME	FASTEST	POINTS	SA	VIC	NSW	WA	TAS	AFP	QLD	NT	NZ
Athletics													
100 METRE - MAI	.E												
John SKIVARNIC	NSW	12.02	1ST	5			5						
Randal MURCH	SA	12.31	2ND	3	3								
Anthony CRIMI	NSW	12.47	3RD	1			1						
100 METRE - FEM	ALE												
Kate BUCKERIDGE	VIC	12.68	1ST	5		5							
Romona CASEY	NSW	12.98	2ND	3			3						
Linda CRISP	SA	12.98	2ND	3	3								
Ann HEITMANN	WA	13.56	3RD	1				1					
1500 METRE - MA	<b>ALE</b>												
Andrew ENDELL	AFP	4.59.23	1ST	5						5			
Cameron SCARCE	SA	4.59.70	2ND	3	3								
Robert SCANTLEBURY	WA	5.13.61	3RD	1					1				
1500 METRE - FE	MALE												
Wendy BOOTH	SA	6.04.52	1ST	5	5								
NO COMPETITOR			2ND	3									
NO COMPETITOR			3RD	1									
Swimming			-		i	i		i	i	i		i	i
100 METRE FREES	STYLE -	MALE											
Mark D'HAGE	QLD	59.98	1ST	5							5		
Wayne WOLTSCHKE	VIC	1.00.31	2ND	3		3							
Scott DOWER	VIC	1.17.53	3RD	1		1							
100 METRE FREES	STYLE -	FEMALE											
Carolyn MARTIN	NSW	1.14.78	1ST	5			5						
Joanne STARR	QLD	1.16.59	2ND	3							3		
Sue BUSSELL	VIC	1.17.53	3RD	1		1							
400 METRE FREES	STYLE -	MALE											
Phillip BROWN	NSW	5.08.03	1ST	5			5						
Wayne WOLTSCHE	VIC	5.10.77	2ND	3		3							
Scott DOWER	VIC	5.46.67	3RD	1		1							
400 METRE FREES	STYLE -	FEMALE											
Therese KEARNEY	SA	5.20.15	1ST	5	5								
Janelle SNIGG	SA	5.46.99	2ND	3	3								
Sue BUSSELL	VIC	5.52.76	3RD	1		1							
RESULTS					22	15	19	2		5	8		
KLJULIJ					22	13	17	2		5	O		

### **ANGLING**

Position	First Name	Last Name	Service Agency	Competing For
Angling	g (Salt Water) - Shor	e Based (A1 Open -	Mixed)	
1	Michael	Knowles	Emergency Services	South Australia
2	Ken	Medway	Police	New South Wales
3	Nev	Sternbeck	Police	New South Wales

Position	Team Name	Service Agency	Competing For
Angling (S	alt Water) - Shore Based - Te	am (A2 Open - Mixed)	
1	NSW Sweetwater Fisho's	Police	New South Wales
2	Westgate Wobblers 1	Police	Victoria
3	Here Fishy Fishy	Police	South Australia

Position	First Name	Last Name	Service Agency	Competing For
Angling	(Salt Water) - Boat	Based (B1 Open - Mixe	d)	
1	Robert	Marsh	Police	South Australia
2	Les	Hutchinson	Police	Victoria
3	Ken	Anderson	Police	Victoria

Position	Team Name	Service Agency	Competing For
<b>Angling</b>	(Salt Water) - Boat Based - '	Team (B2 Open - Mixed)	
1	tuck N' buck	Police	South Australia
2	The Buccaneers	Police	South Australia
3	Westgate Wobblers 2	Police	Victoria

### **AQUATHON**

Position	Time	First Name	Last Nan	ne	Service	Agency	Competing For
Aquath	on - Aq	uathon (A1	18 to 29 yrs	- Female)			
1	44.37	Janelle	Snigg		Police		South Australia
2	59.21	Katherine	Sykes		Police		South Australia
Aquath	on - Aq	uathon (A1	18 to 29 yrs	- Male)			
1	36.54	Matthew	White		Police		South Australia
2	49.5	Phil	Kotaras		Police		South Australia
Aquath	on - Aq	uathon (A1	30 to 34 yrs	- Male)			
1	37.54	Matt	Stephens		Police		South Australia
Aquath	on - Aq	uathon (A1	45 to 49 yrs	- Female)		_	
1	59.17	Barbara	Etter		Police		Western Australia
\quath	on - Aq	uathon (A1	45 to 49 yrs	- Male)			
1	40.09	Michael	Varker		Australia	ın Federal Police	Victoria
2	40.16	David	Mooney		Police		Victoria
3	53.30	Graeme	Smith		Police		Victoria
Aquath	on - Aq	uathon (A1	50 to 54 yrs	- Male)			
1	52.14	Jim	Prenderga	st	Police		New South Wales
\quath	on - Aq	uathon (A1	60 to 64 yrs	- Male)		_	_
1	51.24	William John	Gayther		Police		Victoria
		_	-				_
Position			Team Number			Service Agency	Competing For
Aquath	on - Aq	uathon Tea	m (B1 70 to 8	39 yrs - Mal	e)		
1	40.49	joematt	44773	Matthew Johns		Fire	South Australia
	46.37	JONBOB	22985	John Goobank		Fire	Queensland

Danny White

William John Gayther

Police

Police

Victoria

New South Wales

1

42.15

OWL

52.24 Vic Pol

Aquathon - Aquathon Team (B1 Over 90 yrs - Male)

21236

63233

### **ARCHERY**

tion	First Name	Last Name	Service Agency	Competing For
hery	- IFAA 3D Bareb	ow - Compound	(A2 Open - Mixed)	
1	Kingsley	Smith	Police	South Australia
2	Terry	Barnhurst	Corrections Service Officers	New South Wales
3	Sonya	Baldwin	Police	South Australia
hery	- IFAA 3D Freest	tyle Limited - Rec	urve (A3 Open - Mixed)	
I	Jon	Kemplay-hill	Police	South Australia
herv	- IFAA 3D Freest	tyle Unlimited - C	ompound (A5 Open - Mi	xed)
1		-		
2	Daniel Michael Harry	Morgan Wilson	Police Fire	Queensland South Australia
nery	- IFAA Hunter/A	nimal Barebow	- Recurve (B1 Open - Mix	ed)
hery	- IFAA Hunter/A	nimal Barebow	- Recurve (B1 Open - Mix	(ed)
1	Bruce	Mciver	Police	Victoria
1	Kingsley	Smith	Police	South Australia
2	Kingsley Terry	Smith Barnhurst	Police Corrections Service Officers	South Australia New South Wales
	Terry	Barnhurst	Corrections Service Officers	New South Wales
hery	Terry - IFAA Hunter/A	Barnhurst Animal Freestyle	Corrections Service Officers  Limited - Recurve (B3 Op	New South Wales
hery	Terry	Barnhurst	Corrections Service Officers	New South Wales en - Mixed)
1	- IFAA Hunter/A	Animal Freestyle  Kemplay-hill	Corrections Service Officers  Limited - Recurve (B3 Op	New South Wales  en - Mixed)  South Australia
<b>hery</b>	- IFAA Hunter/A	Animal Freestyle  Kemplay-hill	Corrections Service Officers  Limited - Recurve (B3 Op  Police	New South Wales  en - Mixed)  South Australia
hery  hery	Terry  - IFAA Hunter/A  Jon  - IFAA Hunter/A  Wayne	Barnhurst  Animal Freestyle  Kemplay-hill  AnimalFreestyle L  Morgan	Corrections Service Officers  Limited - Recurve (B3 Op Police  .imited - Compound (B4 C	en - Mixed) South Australia
hery  hery	Terry  - IFAA Hunter/A  Jon  - IFAA Hunter/A  Wayne	Barnhurst  Animal Freestyle  Kemplay-hill  AnimalFreestyle L  Morgan	Corrections Service Officers  Limited - Recurve (B3 Op Police  imited - Compound (B4 C	en - Mixed) South Australia
hery hery hery	Jon  - IFAA Hunter/A  Wayne  - IFAA Hunter/A  Michael Harry	Animal Freestyle Kemplay-hill AnimalFreestyle L Morgan Animal Longbow Wilson	Corrections Service Officers  Limited - Recurve (B3 Op Police  Imited - Compound (B4 Compound (B4 Compound (B4 Compound (B6 Open - Mixed))  Fire	en - Mixed) South Australia  Dpen - Mixed) Victoria
hery hery hery	Jon  - IFAA Hunter/A  Wayne  - IFAA Hunter/A  Michael Harry	Animal Freestyle Kemplay-hill AnimalFreestyle L Morgan Animal Longbow Wilson	Corrections Service Officers  Limited - Recurve (B3 Op Police  imited - Compound (B4 C Police  (B6 Open - Mixed)	en - Mixed) South Australia  Dpen - Mixed) Victoria
hery hery hery	Jon  - IFAA Hunter/A  Wayne  - IFAA Hunter/A  Michael Harry	Animal Freestyle Kemplay-hill AnimalFreestyle L Morgan Animal Longbow Wilson	Corrections Service Officers  Limited - Recurve (B3 Op Police  Imited - Compound (B4 Compound (B4 Compound (B4 Compound (B6 Open - Mixed))  Fire	en - Mixed) South Australia  Dpen - Mixed) Victoria

#### **ARCHERY**

Position	First Name	Last Name	Service Agency	Competing For
Archery - FITA Olympic Barebow - Compound (C2 Open - Mixed)				
1	Terry	Barnhurst	Corrections Service Officers	New South Wales

Archery - FITA Olympic Freestyle Limited - Recurve (C3 Open - Mixed)				
1	Stephen	Hunt	Police	South Australia
2	Jon	Kemplay-Hill	Police	South Australia
3	Richard	Scherer	Australian Federal Police	Australian Capital Territory

Archery - FITA Olympic Freestyle Limited - Compound (C4 Open - Mixed)					
1	Wayne	Morgan	Police	Victoria	

Archery - FITA Olympic Freestyle Limited - Compound (C4 Open - Mixed)				
1	Daniel	Morgan	Police	Queensland
2	Kevin	Eldridge	Ambulance	South Australia
3	Michael Harry	Wilson	Fire	South Australia

## Basketball 5 x 5

Position	Team Name	Service Agency	Competing For
Basketball	5 x 5 - Basketball (B1	Open - Male)	
1	KANGAS	Police	South Australia
2	SAMFS	Fire	South Australia
3	SA Ambulance	Ambulance Service	South Australia

## Boxing

Position	First Name	Last Name	Service Agency	Competing For
Boxing -	Boxing (A9 81 kg	- Male)		
1	Mark	Burgess	Police	Queensland
1	Ken	Pollard	Fire	New South Wales
2	Christopher	Schilt	Police	New South Wales
2	Stephen	Tiernan	Police	Queensland

Boxing - Boxing (A10 91+ kg - Male)				
1	Hogan	Matthew	Police	Queensland
2	Rob	Dini	Police	New South Wales

## Cricket - Indoor

Position	Team Name	Service Agency	Competing For
<b>Indoor Crick</b>	et (A1 Open - Mixed)		
1	NSWPICA	Police	New South Wales
2	WELSH	Police	South Australia
3	Southern Secrets	Police	South Australia

## **Cross Country**

osition	First Name	Last Name	Service Agency	Competing For
ross Co	untry 5km (A1	18 to 29 yrs - Ma	le)	
1	Sam	Evans	Fire	Australian Capital Territory
2	Cameron David	Scarce	Police	South Australia
3	Tim	Schroeder	Police	South Australia
		20: 04		
ross Co		30 to 34 yrs - Fer		_
1	Rulan	Carr	Police	Western Australia
ross Co	untry 5km (A1 (	35 to 39 yrs - Fen	nale)	
1	Ingrid	Lewis	Police	New South Wales
ross Co	untry 5km (A1 :	35 to 39 yrs - Ma	ıle)	_
1	Matthew	Johns	Fire	South Australia
2	Brett	Adamson	Police	Victoria
3	Robert	Scantlebury	Police	Western Australia
ross Co	_ untry 5km (A1 4	40 to 44 yrs - Fer	nale)	
1	Tania	Lewis	Police	Victoria
2	Leslie	Ridgeway	Police	Victoria
ross Co	untry - Cross Co	untry 5km (A1 4	0 to 44 yrs - Male)	
1	Vince	Hughes	Police	Western Australia
2	Kevin Patrick	Mcdonald	Police	Western Australia
3	Scott	Haywood	Police	New South Wales
ross Co	untry - Cross Co	untry 5km (A1 4	5 to 49 yrs - Male)	
1	David	Mooney	Police	Victoria
2	Max	Yates	Police	New Zealand
3	Graeme	Smith	Police	Victoria
ross Co	untry - Cross Co	untry 5km (A1 5	0 to 54 yrs - Male)	
1	Mark	Dawson	Emergency Services	South Australia
2	Jim	Prendergast	Police	New South Wales
3	Kevin	Smith	Police	Tasmania
**************************************	Linking Cuess Co	untone Elema / A 1 - E	F to FO year Male)	
ross Co	uniry - Cross Co	Uniry SKM (AT 5	5 to 59 yrs - Male)	
		Rainer	Police	New South Wales

sition	First Name	Last Name	Service Agency	Competing For
oss Co	untry 5km (A1 C	Over 65 yrs - Ma	le)	
1	Alan	Atkins	Police	New South Wales
	_	_	_	_
oss Co	untry - Cross Co	untry 10km (B1	18 to 29 yrs - Female)	
1	Nicole	Simon	Defence Personnel (Military Police / Fire)	South Australia
oss Co	untry - Cross Co	untry 10km (B1	18 to 29 yrs - Male)	
1	Matthew	White	Police	South Australia
2	Aaron	Burgess	Police	Victoria
oss Co	untry - Cross Co	untry 10km (B1	30 to 34 yrs - Male)	
1	Mark	Lawsons	Police	New South Wales
2	Derek	Hollins	Police	New South Wales
oss Co	untry - Cross Co	untry 10km (B1	35 to 39 yrs - Male)	
1	Scott James	Reid	Police	Queensland
3	Mark Mccracken	Tuppen Andrew	State Emergency Service Police	Victoria South Australia
				_
oss Co	untry - Cross Co		40 to 44 yrs - Male)	
1	John	Graham	Ambulance	South Australia
2	Brad	Scanlan	Police	New South Wales
3	John	Spooner	Australian Federal Police	Australian Capital Territo
oss Co	untry - Cross Co	untry 10km (B1	45 to 49 yrs - Male)	
1	Paull	Houston	Police	Queensland
2	Martin	Schot	Ambulance	Queensland
3	Warwick	Cook	Police	Victoria
oss Co	untry - Cross Co	untry 10km (B1 :	50 to 54 yrs - Female)	
1	Pauline	Bellemore	Police	New South Wales
oss Co	Lintery Character	untry 10km /PJ	50 to 54 yes Male)	
ross Co	Gerardus (gerry)	Verdoorn	<b>50 to 54 yrs - Male)</b> CFS / CFA	Victoria
2	Bernie	Sierek	Environment / Resources /	YICIOIIU
-	500	SIGION .	Primary Industries / Par	Malaysia

Position	First Name	Last Name	Service Agency	Competing For	
Cross Co	untry - Cross Coun	ntry 10km (B1 55 i	to 59 yrs - Male)		
1	Alan	Green	Fire	South Australia	
Cross Co	Cross Country - Cross Country 10km (B1 60 to 64 yrs - Male)				
1	John	Irvine	Police	New South Wales	

## Cue Sports

Position	First Name	Last Name	Service Agency	Competing For
Cue Sport	s - Eight Ball (A1 (	Open - Male)		
1	Peter	Kennedy	Police	South Australia
2	Kym	Dawson	Police	South Australia
3	Paul Roger	Sutcliffe	Fire	South Australia

Cue Sports - Eight Ball (A1 Open - Female)					
	1	Susan	Lucas	Police	South Australia
	2	Kim	Gower	Police	South Australia
	3	Diane	Smith	Police	Western Australia

Cue Sports - Nine Ball (A1 Open - Male)					
1	Kym	Dawson	Police	South Australia	
2	Adrian	Holmes	Police	South Australia	
3	Peter	Kennedy	Police	South Australia	

Cue Sports - Nine Ball (A1 Open - Female)					
1	Alice	Cockram	Police	Western Australia	
2	Diane	Smith	Police	Western Australia	
3	Joanne	Versteeg	Police	Western Australia	

Cue Sports - Snooker (A1 Open - Male)					
1	Peter	Kennedy	Police	South Australia	
2	Adrian	Holmes	Police	South Australia	
3	Kym	Dawson	Police	South Australia	

Cue Sports - Nine Ball (A1 Open - Female)				
1	Diane	Smith	Police	Western Australia
2	Alice	Cockram	Police	Western Australia
3	Joanne	Versteeg	Police	Western Australia

## Cycling - Criterium

Position	First Name	Last Name	Service Agency	Competing For	
Cycling - Criterium (C1 18 to 29 yrs - Male)					
1	William	Bird	Customs	Queensland	

Cycling - Criterium (C1 30 to 39 yrs - Female)					
1	Lea	Macken	Police	Queensland	
2	Lyndall	Shipton	Ambulance	Victoria	
3	Heather	Eckert	Police	South Australia	

Cycling - Criterium (C1 30 to 39 yrs - Male)					
1	Frank	Ursino	State Emergency Service	South Australia	
2	Mark	Falconer	Police	New South Wales	

Cycling - Criterium (C1 40 to 49 yrs - Female)					
1	Jenny	Kemp	Police	South Australia	

Cycling - Criterium (C1 40 to 49 yrs - Male)					
1	Edward	Harman	Police	Victoria	
2	Greg	Chivers	Fire	South Australia	
3	John	Graham	Ambulance	South Australia	

Cycling - Criterium (C1 50 to 59 yrs - Male)					
1	Tony	Retra	Police	Victoria	
2	Michael	Wilson	Fire	South Australia	
3	Kevin Raymond	Murphy	Fire	South Australia	

## **Cycling - Hill Climb**

Position	Time	First Name	Last Name	Service Agency	Competing For
Cycling	- Hill Cli	mb (B1 18 to 2	29 yrs - Male)		
1	18:30	Matthew	White	Police	South Australia
2	20:57	Jason	Halls	CFS / CFA	Victoria
3	22:11	Tim	Schroeder	Police	South Australia
Cycling	- Hill Cli	mb (B1 30 to 3	34 yrs - Female)		
1	27:11	Lea	Macken	Police	Queensland
2	27:48	Alice	Rowlands	Ambulance	South Australia
Cycling	- Hill Cli	mb (B1 30 to 3	34 yrs - Male)		
1	1 <i>7</i> :11	Frank	Ursino	State Emergency Service	South Australia
2	1 <i>7</i> :42	Matt	Stephens	Police	South Australia
3	19:50	Spencer	Flugge	Police	New South Wale
Cycling	- Hill Cli	mb (B1 35 to 3	39 yrs - Female)		
1	23:26	Judith	Cahill	Ambulance	Victoria
2	33:58	Heather	Eckert	Police	South Australia
Cycling	- Hill Cli	mb (B1 35 to 3	39 yrs - Male)		
1	19:08	Matthew	Johns	Fire	South Australia
2	20:25	Mark	Falconer	Police	New South Wale
3	20:29	Warren	Pike	Customs	Queensland
Cycling	- Hill Cli	mb (B1 40 to 4	44 yrs - Female)		
1	22:23	Jenny	Kemp	Police	South Australia
Cvalina		mb (B1 40 to 4	44 yrs - Male)		
Sycling	- HIII CIII	1110 (DI <del>10</del> 10 -			
yciing 1	19.46	Bernie	Ferguson	Ambulance	South Australia
1 2			Ferguson Fryer	Ambulance Fire	South Australia South Australia
1	19.46	Bernie	- ·	_	
1 2 3	19.46 19.47 20.48	Bernie Chris	Fryer Elliott	Fire	South Australia
1 2 3	19.46 19.47 20.48 - Hill Cli	Bernie Chris Neville mb (B1 45 to 4	Fryer Elliott  19 yrs - Male)	Fire Police	South Australia South Australia
1 2 3 Cycling	19.46 19.47 20.48 - Hill Clin 18:52	Bernie Chris Neville	Fryer Elliott	Fire	South Australia
1 2 3	19.46 19.47 20.48 - Hill Cli	Bernie Chris Neville  mb (B1 45 to 4)	Fryer Elliott  49 yrs - Male) Chivers	Fire Police Fire	South Australia South Australia South Australia
1 2 3 <b>Cycling</b> 1 2 3	19.46 19.47 20.48 - Hill Clin 18:52 21:20 21:35	Bernie Chris Neville  mb (B1 45 to 4  Grea Michael Martin	Fryer Elliott  49 yrs - Male) Chivers Varker	Fire Police  Fire Australian Federal Police	South Australia South Australia South Australia Victoria
1 2 3 <b>Eycling</b> 1 2 3	19.46 19.47 20.48 - Hill Clin 18:52 21:20 21:35	Bernie Chris Neville  mb (B1 45 to 4  Grea Michael Martin	Fryer Elliott  49 yrs - Male) Chivers Varker Schot	Fire Police  Fire Australian Federal Police	South Australia South Australia South Australia Victoria
1 2 3 <b>Eycling</b> 1 2 3	19.46 19.47 20.48 - Hill Clie 18:52 21:20 21:35	Bernie Chris Neville  mb (B1 45 to 4) Grea Michael Martin  mb (B1 50 to 5)	Fryer Elliott  19 yrs - Male) Chivers Varker Schot  54 yrs - Male)	Fire Police  Fire Australian Federal Police Ambulance	South Australia South Australia South Australia Victoria Queensland
1 2 3 Cycling 1 2 3 Cycling 1	19.46 19.47 20.48 - Hill Clin 18:52 21:20 21:35 - Hill Clin	Bernie Chris Neville  mb (B1 45 to 4  Grea Michael Martin  mb (B1 50 to 4)  Michael	Fryer Elliott  49 yrs - Male) Chivers Varker Schot  54 yrs - Male) Wilson	Fire Police  Fire Australian Federal Police Ambulance  Fire	South Australia South Australia South Australia Victoria Queensland South Australia
1 2 3 Cycling 1 2 3 Cycling 1 2 3	19.46 19.47 20.48 - Hill Clin 18:52 21:20 21:35 - Hill Clin N/A N/A	Bernie Chris Neville  mb (B1 45 to 4) Greg Michael Martin  mb (B1 50 to 5) Michael John	Fryer Elliott  49 yrs - Male) Chivers Varker Schot  54 yrs - Male) Wilson Stallard Dawson	Fire Police  Fire Australian Federal Police Ambulance  Fire Police	South Australia South Australia South Australia Victoria Queensland South Australia South Australia
1 2 3 Cycling 1 2 3 Cycling 1 2 3 3	19.46 19.47 20.48 - Hill Clin 18:52 21:20 21:35 - Hill Clin N/A N/A	Bernie Chris Neville  mb (B1 45 to 4) Grea Michael Martin  mb (B1 50 to 4) Michael John Mark	Fryer Elliott  49 yrs - Male) Chivers Varker Schot  54 yrs - Male) Wilson Stallard Dawson	Fire Police  Fire Australian Federal Police Ambulance  Fire Police	South Australia South Australia South Australia Victoria Queensland South Australia South Australia

## Cycling - Road Race

Position	Time	First Name	Last Name	Service Agency	Competing For
yclin	g - Road R	ace (A1 18 to	29 yrs - Male)		
1	1:39	Matthew	White	Police	South Australia
2	No record	Jason	Halls	CFS / CFA	Victoria
3	1:45	William	Bird	Customs	Queensland
Cyclin	g - Road R	ace (A1 30 to	39 yrs - Female)		
1	1:16	Judith	Cahill	Ambulance	Victoria
2	1:19	Lea	Macken	Police	Queensland
3	N/A	Lyndall	Shipton	Ambulance	Victoria
Cyclin	g - Road R	ace (A1 30 to	39 yrs - Male)		
1	1-37	Frank	Ursino	State Emergency Service	South Australia
yciin	g - Koda K	dte (AT 4010	49 yrs - Female)		_
1	1:05	Jenny	Кетр	Police	South Australia
1	1:05 <b>g - Road R</b>	Jenny ace (A1 40 to	Kemp  49 yrs - Male)	Police	_
1 Cyclin	1:05 <b>g - Road R</b> 1-30	Jenny  ace (A1 40 to  Edward	Kemp  49 yrs - Male)  Harman	Police	Victoria
1 Cyclin	1:05 <b>g - Road R</b> 1-30 1-30	Jenny  ace (A1 40 to  Edward  Greg	Kemp  49 yrs - Male)  Harman Chivers	Police Police Fire	Victoria South Australia
1 Cyclin	1:05 <b>g - Road R</b> 1-30	Jenny  ace (A1 40 to  Edward	Kemp  49 yrs - Male)  Harman	Police	Victoria
1	1:05 <b>g - Road R</b> 1-30  1-30  1-30	Jenny  ace (A1 40 to  Edward  Greg	Kemp  49 yrs - Male)  Harman Chivers Ferguson	Police Police Fire	Victoria South Australia
1	1:05 <b>g - Road R</b> 1-30  1-30  1-30	Jenny  ace (A1 40 to  Edward  Greg  Bernie	Kemp  49 yrs - Male)  Harman Chivers Ferguson	Police Police Fire	Victoria South Australia
1 2 3 Cyclin	1:05 <b>g - Road R</b> 1-30  1-30  1-30  1-30	Jenny  ace (A1 40 to  Edward  Greg  Bernie  ace (A1 50 to	Kemp  49 yrs - Male)  Harman Chivers Ferguson  59 yrs - Male)	Police Police Fire Ambulance	Victoria South Australia South Australia
1 2 3 Cyclin	1:05 <b>g - Road R</b> 1-30  1-30  1-30  1-30  My/A	Jenny  ace (A1 40 to  Edward  Greg  Bernie  ace (A1 50 to  Tony	Kemp  49 yrs - Male)  Harman Chivers Ferguson  59 yrs - Male) Retra	Police Police Fire Ambulance Police	Victoria South Australia South Australia Victoria
1	1:05  g - Road R  1-30 1-30 1-30  g - Road R  N/A 1-17 1-17	Jenny  ace (A1 40 to  Edward  Greg  Bernie  ace (A1 50 to  Tony  Kevin Raymond	Kemp  49 yrs - Male)  Harman Chivers Ferguson  59 yrs - Male)  Retra Murphy Stallard	Police Police Fire Ambulance  Police Fire	Victoria South Australia South Australia Victoria South Australia

## Darts

Position	First Name	Last Name	Service Agency	Competing For
Darts - Si	ngles (A1 Open	- Female)		
1	Nelly	Stringer	Police	Western Australia
2	Kerrie Lee	Trigwell	Police	Western Australia
3	Debby	Rivers	Corrections Service Officers	New South Wales

Darts - Singles (A1 Open - Male)					
1	Paul	Velthuizen	Police	South Australia	
2	Chris	Vasey	Police	South Australia	
3	Colin	Bonney	Police	South Australia	

Position	TeamName	Service Agency	Competing For
Darts - Do	ubles (B1 Open - Mixed)		
1	Whyalla	Police	South Australia
2	Dawson	Police	South Australia
3	Trippple Ones's	Police	South Australia

## **Dragon Boat Racing**

Position	Team Name	Service Agency	Competing For
<b>Dragon Boat</b>	Racing - 10's (A1 Oper	n - Female)	
1	BLUE EELERS DOLPHINS	Police	South Australia
2	BLUE EELERS BLUEFINS	Police	South Australia

Dragon Boat Racing - 10's (A1 Open - Male)					
1	FIRE POWER 2	Fire	South Australia		
2	Blue Eelers Dragons	Police	South Australia		
3	Aviation Rescue Firefighting	Fire	South Australia		

Dragon Boat Racing - 10's (A1 Open - Mixed)					
1	FIRE POWER 1	Fire	South Australia		
2	Aviation Rescue Firefighting Australia 1	Fire	South Australia		
3	Blue Eelers Stingers	Police	South Australia		

Dragon Boat Racing - 20's (B1 Open - Mixed)					
1	FIRE POWER 3	Fire	South Australia		
2	BLUE EELERS SHARKS	Police	South Australia		
3	Aviation Rescue Firefighting	Fire	South Australia		

## Duathlon

Position	Time	First Name	Last Name	Service Age	ncy	Competing For
Duathle	on (A1 18	3 to 29 yrs - N	lale)			
1	01:01	Matthew	White	Police		South Australia
2	01:08	Tim	Schroeder	Police		South Australia
uathlo	on (A1 30	0 to 34 yrs - F	emale)			
1	01:21	Kriste	Jolliffe	Police		New South Wales
vathlo	on (A1 30	) to 34 yrs - N	Nale)			
1	01:20	Wayne	Woltsche	Police		Victoria
vathle	on (A1 3	5 to 39 yrs - F	emale)			
1	01:24.	Lyndall	Shipton	Ambulance		Victoria
vathle	on (A1 3	5 to 39 yrs - N	Nale)			
1	01:10	Scott James	Reid	Police		Queensland
uathle	on (A1 40	0 to 44 yrs - N	Nale)	_		
1	01:08	John	Graham	Ambulance		South Australia
vathle	on (A1 4	5 to 49 yrs - N	Nale)			
1	01:06	Michael	Varker	Australian Fed	eral Police	Victoria
2	01:07	David	Mooney	Police		Victoria
3	01:08	Paull	Houston	Police		Queensland
vathle	·	0 to 54 yrs - N				
1	01:12	Mark	Dawson	Emergency Se	rvices	South Australia
2	01:20	Jim	Prendergast	Police		New South Wales
vathl	on (A1 60	0 to 64 yrs - N	Nale)			
1	01:23	William John	Gayther	Police		Victoria
osition			Name	Service Agency	Compet	ing For
vathle	_	(B1 36 to 69 seconds):21 Forest		CFS / CFA	South Au	
ı		.21 Totesi	TYSA	CI3/ CIA	300III Aus	siralia
		(B1 36 to 69)	yrs - Male)			. !
				Λ Ι	South Au	stralia
1	N	/A d302		Ambulance	00011710	
1 Puathlo	on Team	/A d302 (B1 36 to 69)				on und
1 ruathle	on Team	/A d302 (B1 36 to 69 seconds) :10 Burge	ss/Wray	Police	Victoria	on and
1 ruathle	on Team 01 on Team	(B1 36 to 69 to 10 Burge	ss/Wray			and the second

## Golf

Position	First Name	Last Name	Service Agency	Competing For
Golf (A1 A	Grade (0 - 12 ha	ndicap) - Male)		
1	Scott	Duval	Police	South Australia
2	Steven	Wright	Police	New South Wales
3	lan	Wass	Protective Services	Queensland

Golf (B1 B Grade (13 - 19 handicap) - Male)					
1	Rodney	Millican	Police	Australian Capital Territory	
2	Johannes	Van Dijk	Police	Queensland	
3	Greg	Sells	Police	Western Australia	

Golf (C1 C Grade (20 - 27 handicap) - Male)					
1	Jason	Ricardo	Police	Queensland	
2	Garth	Newton	Fire	South Australia	
3	Allan	Douma	Police		

Golf (F1 Female (0 - 36 handicap) - Female)					
1	Kate	Smith	Police	Victoria	
2	Elaine	Kennedy	Emergency Services	Victoria	
3	Julie	Sheldrake	Emergency Services	Victoria	

## Hockey

Position	Team Name	Service Agency	Competing For
Hockey - (	A1 Open - Mens)		
1	Nightsticks	Police	Western Australia
2	SAPOL Men's	Police	South Australia
3	Vic Men's	Police	Victoria

Hockey - (A1 Open - Mixed)					
1	New South Wales Mixed	Police	New South Wales		
2	WA/QLD Combined	Police	WA/QLD Combined		
3	Aust Federal Police	Police	Australian Capital Territory		

### Lawn Bowls

Position	Team Name	Service Agency	Competing For
Lawn Bow	ls - Pairs (A1 Open - Mix	ed)	
1	The bill	Police	South Australia
2	Barry Lane	Police	Victoria
3	Rex Heins	Police	South Australia

Lawn Bowls - Fours (B1 Open - Mixed)					
1	John Minagall	Police	South Australia		
2	The Bill	Police	South Australia		
3	Lane4	Police	Victoria		

## Martial Arts - Judo

Position	First Name	Last Name	Service Agency	Competing For
Judo (A1	63 - U70 kg (30 to	39 yrs) - Female	)	
1	Christine	Dale	Ambulance	South Australia
2	Laska	Stankiewicz	CFS / CFA	South Australia

Judo (A1 81 - U90 kg (30 to 39 yrs) - Male)					
1	Hiroshi	Hagiwara	Police	Victoria	
1	Brendon	Tasker	Police	South Australia	
2	Ken	Hunt	Environment / Resources / Primary Industries / Par	South Australia	
2	Gavin	Rowe	Police	South Australia	
3	Richard	Power	Police	South Australia	

Judo (A1 Open Division (30 to 39 yrs) - Male)					
1	Damien	Kschammer	Police	South Australia	
2	Mark	Finlay	Environment / Resources / Primary Industries / Par	South Australia	

Position	Team Name	Service Agency	Competing For
Judo - Team (A1 Ope	n Division - Mixed)		
1	Red Team	Mixed	Mixed
2	White Team	Mixed	Mixed

#### Martial Arts - Karate

Position First Name Last Name Service Agency Competing For						
Karate - Martial Arts - Karate (A1 18 to 34 yrs - Female)						
1	Anthea	Ellis	Police	South Australia		

Karate (A1 18 to 34 yrs - Male)						
1	Ryan	Rigano	Police	South Australia		
2	Mathew	Ager	Police	South Australia		
3	Daniel	Grech	Police	South Australia		

Karate (A1 Over 35 yrs - Female)					
1	Pamela	Reynolds	Police	South Australia	

Karate (A1 Over 35 yrs - Male)						
	1	Doug	Riach	Police	South Australia	
	2	Rodney	Hawkins	Police	Western Australia	
	3	Andrew	Salotti	Police	South Australia	

#### **Mountain Bikes**

osition	First Name	Last Name	Service Agency	Competing For
lountai	in Bikes - Cross	Country (A1 18 to	29 yrs - Male)	
1	William	Bird	Customs	Queensland
lountai	in Bikes - Cross	Country (A1 30 to	o 39 yrs - Male)	
1	Warren	Pike	Customs	Queensland
2	Jason	Kaul	Fire	New South Wales
3	David	Mcmurdo	Fire	New South Wales
lountai	in Bikes - Cross	Country (A1 40 to	49 yrs - Male)	
1	Chris	Fryer	Fire	South Australia
2	Brett	Butler	Fire	New South Wales
3	Keith	Sherring	Fire	South Australia
lountai	in Bikes - Cross	Country (A1 50 to	59 yrs - Male)	
1	Michael	Cook	Ambulance	South Australia
lountai	in Bikes - Down	hill (B1 18 to 29 y	rs - Female)	
1	Fiona	Mcdonnell	CFS / CFA	South Australia
lountai	in Bikes - Down	hill (B1 18 to 29 y	rs - Male)	_
1	David	Inabinet	Police	New South Wales
2	Tim	Mcdonnell	CFS / CFA	South Australia
3	Jonathan	Langdon	Country Fire Service	South Australia
ountai	in Bikes - Down	hill (B1 30 to 39 y	rs - Male)	
1	David	Flood	Police	New South Wales
2	Dean	Allen	Protective Services	Australian Capital Territor
3	Warren	Pike	Customs	Queensland
	in Bikes - Down	hill (B1 40 to 49 y	rs - Male)	
	in Bikes - Down	hill (B1 40 to 49 y	rrs - Male) Fire	New South Wales

#### Netball

Position	Team Name	Service Agency	Competing For			
Netball - Female - Netball (Women) (A1 Open - Female)						
1	LOPAS All Stars	Police	South Australia			
2	NSW Police A	Police	New South Wales			
3	Blue Jays (SAPOL)	Police	South Australia			

Netball - Mixed - Netball (Mixed) (B1 Open - Mixed)						
1	animal house	Police	South Australia			
2	Blue Jays (SAPOL)	Police	South Australia			
3	WOODY'S	Police	Western Australia			

#### Road Race

Noda Nace					
Position	Time	First Name	Last Name	Service Agency	Competing For
Road R	ace (10kn	n) - Road Race	(A1 18 to 29 yrs - I	Female)	
1	42.21	Nicole	Simon	Defence Personnel (Military Police / Fire)	South Australia
Road R	Race (10kn	n) - Road Race	(A1 18 to 29 yrs - I	Male)	
1	N/A	Matthew	White	Police	South Australia
2	N/A	Phil	Kotaras	Police	South Australia
Road R	Race (10kn	n) - Road Race	(A1 35 to 39 yrs -	Male)	
1	42.00	Mark	Tuppen	State Emergency Service	Victoria
2	42.17	Fraser	Stuart	Emergency Services	South Australia
Road R	lace (10kn	n) - Road Race	(A1 40 to 44 yrs -	Male)	
1	42.05	Vince	Hughes	Police	Western Australia
2	47.51	David	Brissett	Police	New South Wales
Road R	Race (10kn	n) - Road Race	(A1 45 to 49 yrs -	Male)	
1	41.49	Martin	Schot	Ambulance	Queensland
2	52.04	Max	Yates	Police	New Zealand
Road R	Race (10kn	n) - Road Race	(A1 50 to 54 yrs -	Male)	
1	48.11	Bernie	Sierek	Environment / Resources / Primary Industries / Par	Malaysia
Road R	ace (10kn	n) - Road Race	(A1 55 to 59 yrs -	Male)	
1	47.06	Alan	Green	Fire	South Australia
Road R	ace (1 <u>0k</u> n	n) - Road Race	(A1 Over 65 yrs - I	Male)	
1	49.13	Alan	Atkins	Police	New South Wales

## Rowing - Indoor

Position	Time	First Name	Last Name	Service Agency	Competing For	
Rowing - Indoor - Indoor Rowing (A1 18 to 29 yrs - Female)						
1	3.31.9	Hannah	Doecke	Police	South Australia	
2	4.18.6	Simone	Griffin	Police	South Australia	
3	453.7	Nicole	Wagner	Police	South Australia	

Rowing - Indoor - Indoor Rowing (A1 18 to 29 yrs - Male)						
1	3.19.7	Tim	Schroeder	Police	South Australia	
2	3.54.1	Mark	Lewis	Police	New South Wales	

Rowing - Indoor - Indoor Rowing (A1 30 to 34 yrs - Male)							
1	3.13.8	Simon	Taylor	Police	New South Wales		
2	3.15.1	Andrew	Beaufort	Police	South Australia		
3	3.24.0	Jason	Chetham	Police	Queensland		

Rowing - Indoor - Indoor Rowing (A1 35 to 39 yrs - Female)						
1	4.16.4	Pamela	Reynolds	Police	South Australia	
2	4.17.9	Natalie	Fergusson	Corrections Service Officers	New South Wales	
3	4.35.8	Ingrid	Lewis	Police	New South Wales	

Rowing - Indoor - Indoor Rowing (A1 35 to 39 yrs - Male)							
1	3.09.1	Matthew	Johns	Fire	South Australia		
2	3.09.2	Gavan	Clarke	Corrections Service Officers	Queensland		
3	3.15.0	John	Scarborough	CFS / CFA	Victoria		

Rowing - Indoor - Indoor Rowing (A1 40 to 44 yrs - Female)						
1	3.43.0	Maree	White	Police	New South Wales	
2	4.48.1	Gai	Stirling	Corrections Service Officers	New South Wales	
3	4.51.8	Sonia	Mangelsen	Police	South Australia	

Rowing - Indoor - Indoor Rowing (A1 40 to 44 yrs - Male)						
1	3.11.1	Alan	Lerpiniere	Fire	New South Wales	
2	3.13.1	Mark	Muharem	Corrections Service Officers	Queensland	
3	3.16.1	John	Spooner	Australian Federal Police	Australian Capital	

Rowing - Indoor - Indoor Rowing (A1 45 to 49 yrs - Female)						
1	3.58.3	Barbara	Etter	Police	Western Australia	
2	4.36.7	Barbara	Erichsdotter	Ambulance	South Australia	

Rowing - Indoor						
Position	Time	First Name	Last Name		Service Agency	Competing For
Rowing	- Indoor	- Indoor Rowi	ng (A1 45 to 4	49 yrs	- Male)	
1	3.06.9	John	Bentley		Police	Queensland
2	3.07.4	Simon	Hogben		Fire	South Australia
3	3.08.5	Joseph	Beshara		Fire	South Australia
Rowing	- Indoor	- Indoor Rowi	ng (A1 50 to :	54 yrs	- Female)	
1	4.03.0	Pauline	Bellemore		Police	New South Wales
Rowing	- Indoor	- Indoor Rowi	ng (A1 50 to :	54 yrs	- Male)	
1	3.48.7	Bernie	Sierek		Environment / Resource	· '
					Primary Industries / Par	
Rowing	ı - Indoor	- Indoor Rowi	na (A1 55 to :	59 vrs	- Male)	
1	3.42.9	Danny	White	,,,,	Police	New South Wales
'	3.42.7	Dalilly	vville		rolice	New Jouin Wales
Rowing	- Indoor	- Indoor Rowi	ng (A1 60 to (	64 yrs	- Male)	
1	3.24.1	Les	Butler		Country Fire Service	South Australia
2	3. 37.0	William John	Gayther		Police	Victoria
			,			
				= .		
Position		Team Nam			ce Agency	Competing For
Rowing	- indoor	- Indoor Rowll	ng - Pairs (Bi	16 10	29 yrs - Female)	
1		nicsim		Police		South Australia
Rowing	- Indoor	- Indoor Rowi	ng - Pairs (B1	18 to	29 yrs - Male)	

Rowing - Indoor - Indoor Rowing - Pairs (B1 30 to 39 yrs - Female)						
1	suepam	Police	South Australia			
2	jodia	Police	Western Australia			
3	natson	Corrections Service Officers	New South Wales			

Police

timphil

Rowing - Indoor - Indoor Rowing - Pairs (B1 30 to 39 yrs - Female)						
1	joemat	Fire	South Australia			
2	micmar	Police	Western Australia			
3	Clarke/Jack	Corrections Service Officers	Queensland			

1

South Australia

Position	Time	Team Name	Service Agency	Competing For			
Rowing	Rowing - Indoor - Indoor Rowing - Pairs (B1 40 to 49 yrs - Female)						
1	4.01.7	Etter	Police	Western Australia			

Rowing - Indoor - Indoor Rowing - Pairs (B1 40 to 49 yrs - Male)						
1	3.29.8	marnic	Police	Western Australia		
2	3.41.3	phisco	Police	New South Wales		

Position	Time	First Name	Last Name	Service Agency	Competing For		
Indoor	Indoor Rowing - Mixed Pairs (C1 18 to 29 yrs -Mixed )						
1	4.06.3	Gavan Nicole	Clarke Wagner	Corrections service Police	Queensland South Australia		

Rowing - Mixed Pairs (C1 30 to 39 yrs -Mixed )						
1	3.55.3	Michael Rulan	Butcher Carr	Police Police	Western Australia Western Australia	

Rowing - Mixed Pairs (C1 40 to 49 yrs -Mixed )						
1	3.38.3	Maree Scott	White Haywood	Police Police	New South Wales New South Wales	
2	3.39.6	Kerry Martin	French Clancy-Lowe	Police Police	Western Australia Western Australia	
3	3.42.3	Barbara Vince	Etter Hughes	Police Police	Western Australia Western Australia	

### Rugby 7's

Position	Team Name	Service Agency	Competing For	
Rugby 7's - Open Men's				
1	South Australia	Police	South Australia	

Rugby 7's - Over 35's			
1	New Zealand	Police	New Zealand

## **Shooting - Large Bore**

osition	First Name	Last Name	Service Agency	Competing For
hooting	g - Large Bore (	Short Range) - Sho	ort Range 300 metres ( <i>F</i>	<b>N1 A Grade - Mixed</b>
1	Leslie	Williams	Fire	South Australia
2	Philip	Betts	Ambulance	Victoria
3	Reginald	Cunningham	Police	South Australia
hooting	g - Large Bore (	Short Range) - Sho	ort Range 300 metres (E	B1 B Grade - Mixed
1	Michael	Holden	Police	Victoria
2	Adrian	Bourke	Ambulance	Victoria
3	David	Clarke	Police	South Australia
hooting	g - Large Bore (	Short Range) - Sho	ort Range 300 metres (C	C1 C Grade - Mixed
1	Geoff	Doig	CFS / CFA	Victoria
2	Michael	Mcgrath	Police	Western Australia
3	Mike	Revell	Police	Western Australia
hooting	g - Large Bore (	Short Range) - Sho	ort Range 300 metres ([	01 F Class - Mixed)
1	Michael	Holden	Police	Victoria
2	Martin	Klavins	Customs	South Australia
3	Peter	Jesse	CFS / CFA	Victoria
hooting	g - Large Bore (S	Short Range) - Sho	ort Range 400 metres ( <i>l</i>	A1 A Grade - Mixed
1	Michael	Crothers	Ambulance	Victoria
2	Philip	Betts	Ambulance	Victoria
3	Leslie	Williams	Fire	South Australia
hooting	g - Large Bore (S	Short Range) - Sho	ort Range 400 metres (E	B1 B Grade - Mixed
1	Adrian	Bourke	Ambulance	Victoria
2	Graham	Simpson	State Emergency Service	South Australia
3	Peter	Kelley	Police	Victoria
		- '	Police ort Range 400 metres (C	-
		- '		-
hooting	g - Large Bore (S	Short Range) - Sho	ort Range 400 metres (C	C1 C Grade - Mixed
hooting	g - Large Bore (S	Short Range) - Sho	Ort Range 400 metres (C	C1 C Grade - Mixed Victoria
hooting	Geoff Michael	Short Range) - Sho Doig Mcgrath	CFS / CFA Police	Victoria Western Australia
thooting  1  2  2	Geoff Michael Mike	Short Range) - Sho Doig Mcgrath Revell	CFS / CFA Police Police	Victoria Western Australia Western Australia
1 2 2 2 3 3	Geoff Michael Mike Robert Peter	Doig Mcgrath Revell Hannah Mellar	CFS / CFA Police Police Police	Victoria  Western Australia  Western Australia  Victoria  South Australia
1 2 2 2 3 3	Geoff Michael Mike Robert Peter	Doig Mcgrath Revell Hannah Mellar	CFS / CFA Police Police Police Police Police Police	Victoria  Western Australia  Western Australia  Victoria  South Australia
1 2 2 2 3 3	Geoff Michael Mike Robert Peter  C - Large Bore (S	Short Range) - Sho Doig Mcgrath Revell Hannah Mellar	CFS / CFA Police Police Police Police Police Police Police Police	Victoria Western Australia Western Australia Victoria South Australia

		Shootin	g - Large Bore	
Position	First Name	Last Name	Service Agency	Competing For
Shooting	- Large Bore (	Short Range) - Sho	ort Range 300 metres ( <i>I</i>	A1 A Grade - Mixed)
1	Leslie	Williams	Fire	South Australia
2	Philip	Betts	Ambulance	Victoria
3	Reginald	Cunningham	Police	South Australia
Shooting	- Large Bore (S	Short Range) - Sho	ort Range 500 metres (I	B1 B Grade - Mixed)
1	Adrian	Bourke	Ambulance	Victoria
2	David	Clarke	Police	South Australia
3	Graham	Simpson	State Emergency Service	South Australia
Shooting	- Large Bore (S	Short Range) - Sho	ort Range 500 metres (I	D1 F Class - Mixed)
1	Michael	Holden	Police	Victoria
2	Peter	Jesse	CFS / CFA	Victoria
3	Martin	Klavins	Customs	South Aust
Shooting	- Large Bore (I	Long Range) - Lon	g Range 600 metres (A	1 A Grade - Mixed)
1	Leslie	Williams	Fire	South Australia
2	Michael	Crothers	Ambulance	Victoria
3	Reginald	Cunningham	Police	South Australia
Shooting	- Large Bore (I	Long Range) - Lon	g Range 600 metres (B	1 B Grade - Mixed)
1	David	Clarke	Police	South Australia
2	Graham	Simpson	State Emergency Service	South Australia
3	Peter	Kelley	Police	Victoria
Shooting	- Large Bore (I	Long Range) - Lon	g Range 600 metres (C	1 C Grade - Mixed)
1	Mike	Revell	Police	Western Australia
2	Geoff	Doig	CFS / CFA	Victoria
3	Michael	Mcgrath	Police	Western Australia
Shootina	- Larae Bore (	Lona Ranae) - Lon	g Range 600 metres (D	1 F Class - Mixed)
1	Bruce	Mathiou	Police	Queensland
2	Michael	Holden	Police	Victoria
3	Peter	Jesse	CFS / CFA	Victoria
Shooting	- Large Bore (	ong Range) - Lon	g Range 700 metres (A	1 A Grade - Mixed)
1	Reginald	Cunningham	Police	South Australia
2	Leslie	Williams	Fire	South Australia
۷	resile	vviiiiuiiis	THE	Souli Ausiralia

Ambulance

Crothers

Victoria

Michael

tion	First Name	Last Name	Service Agency	Competing For
oting	g - Large Bore (l	ong Range) - Lon	ng Range 700 metres (B1	B Grade - Mixe
1	Michael	Holden	Police	Victoria
2	Graham	Simpson	State Emergency Service	South Australia
3	David	Clarke	Police	South Australia
oting	g - Large Bore (l	.ong Range) - Lon	ng Range 700 metres (C1	C Grade - Mixed
1	Mike	Revell	Police	Western Australia
2	Robert	Herron	Corrections Service Officers	Victoria
3	Geoff	Doig	CFS / CFA	Victoria
oting	g - Large Bore (L	.ong Range) - Lor	ng Range 700 metres (D1	F Class - Mixed)
1	Michael	Holden	Police	Victoria
2	Bruce	Mathiou	Police	Queensland
3	Peter	Jesse	CFS / CFA	Victoria
oting	g - Large Bore (L	.ong Range) - Lor	ng Range 800 metres (A1	A Grade - Mixe
1	Leslie	Williams	Fire	South Australia
2	Michael	Crothers	Ambulance	Victoria
3	Philip	Betts	Ambulance	Victoria
oting	g - Large Bore (l	.ong Range) - Lon	ng Range 800 metres (B1	B Grade - Mixe
1	Adrian	Bourke	Ambulance	Victoria
2	lvor	Smith	Police	Victoria
3	Peter	Kelley	Police	Victoria
oting	g - Large Bore (L	.ong Range) - Lor	ng Range 800 metres (C1	C Grade - Mixe
	Michael	Mcgrath	Police	Western Australia
1	Mike	Revell	Police	Western Australia
2	Mike			C =
1 2 3	Peter	Mellar	Police	South Australia
	Peter		Police  ng Range 800 metres (D1	
3	Peter		'	
3	Peter g - Large Bore (L	.ong Range) - Lon	ng Range 800 metres (D1	F Class - Mixed)

Williams

Cunningham

Betts

1

2

3

Les

Phillip

Reg

South Australia

South Australia

Victoria

State Emergency Service

Ambulance

Police

Shooting - Large Bore				
Position	First Name	Last Name	Service Agency	Competing For
Shooting	- Large Bore - A	Aggrigate Day 1 (	A1 B Class - Mixed)	
1	Adrian	Bourke	Ambulance	Victoria
2	Michael	Holden	Police	Victoria
3	Graham	Simpson	State Emergency Services	South Australia
Shooting	- Large Bore - A	Aggrigate Day 1 (	A1 C Class - Mixed)	
1	Geoffrey	Doig	Fire	Victoria
2	Michael	McGrath	Police	Western Australia
3	Mike	Revell	Police	Western Australia
Shooting	- Large Bore - /	Aggrigate Day 1 (	A1 F Class - Mixed)	
1	Michael	Holden	Police	Victoria
2	Martin	Klavins	Customs	South Australia
3	Peter	Jesse	Fire	Victoria
Shooting	ı - Large Bore -	Aggriggte Day 2 (	(A1 A Class - Mixed)	
1	Les	Williams	State Emergency Service	South Australia
2	Reg	Cunningham	Police	South Australia
3	Michael	Crothers	Ambulance	Victoria
Shooting	- Large Bore -	Aggriggte Day 2 (	(A1 B Class - Mixed)	
1	Adrian	Bourke	Ambulance	Victoria
2	David	Clarke	Police	South Australia
3	Graham	Simpson	State Emergency Service	South Australia
Shooting	- Large Bore -	Aggrigate Day 2 (	(A1 C Class - Mixed)	
1			Police	Western Australia
2	Mike Michael	Revell McGrath	Police	Western Australia
3	Peter	Mellor	Police	South Australia
3	relei	Mellol	Folice	Soull Australia
Shooting	- Large Bore - A	Aggrigate Day 2 (	A1 F Class - Mixed)	
1	Michael	Holden	Police	Victoria
2	Bruce	Mathiou	Police	Queensland
3	Peter	Jesse	Fire	Victoria
Shooting	- Large Bore - (	Over all Winner (A	A1 A Class - Mixed)	
1	Les	Williams	State Emergency Service	South Australia
2	Reg	Cunningham	Police	South Australia
3	Phillip	Betts	Ambulance	Victoria

Position	First Name	Last Name	Service Agency	Competing For
Shooting	- Large Bore - Ov	er All Winner (A1	B Class - Mixed)	
1	Adrian	Bourke	Ambulance	Victoria
2	Michael	Holden	Police	Victoria
3	David	Clarke	Police	South Australia

Shooting - Large Bore - Over All Winner (A1 C Class - Mixed)				
1	Mike	Revell	Police	Western Australia
2	Michael	McGrath	Police	Western Australia
3	Geoggrey	Doig	Fire	Victoria

Shooting - Large Bore - Over All Winner (A1 F Class - Mixed)				
1	Michael	Holden	Police	Victoria
2	Peter	Jesse	Fire	Victoria
3	Bruce	Mathiou	Police	Queensland

## **Shooting - Pistol**

Position	First Name	Last Name	Service Agency	Competing For
Shooting	- Pistol - Service P	istol (A1 Open - Mix	ed)	
1	Dale	Harris	Police	Victoria
2	Bruce	Mathiou	Police	Queensland
3	Bruce	Segrave	Police	Victoria

Shooting	g - Pistol - IPSC (B1 (	Open - Mixed)		
1	Kym	Webb	Police	South Australia
2	Max	Wray	Corrections Service Officers	Western Australia
3	Bruce	Mathiou	Police	Queensland

Position	Team Name	Service Agency	Competing For
Shooting -	Pistol - IPSC Team (B2 Open - M	lixed)	
1	VPPC	Police	Victoria
2	SAPPC	Police	South Australia
3	Queensland Police 2	Police	Queensland

Position First Name		Last Name	Service Agency	Competing For				
Shooting - Pistol - Top Gun (C1 Open - Mixed)								
1	Bruce	Mathiou	Police	Queensland				
2	Dale	Harris	Police	Victoria				
3	Kym	Webb	Police	South Australia				

## **Shooting - Small Bore**

		-	_	_
Position	First Name	Last Name	Service Agency	Competing For
Shooting	- Small Bore - E	nglish - Match Oı	ne (A1 A Grade - Mixed)	
1	Geoff	Doig	CFS / CFA	Victoria
2	Adrian	Bourke	Ambulance	Victoria
3	Peter	Kelley	Police	Victoria
Shooting	- Small Bore - E	inglish - Match O	ne (A1 B Grade - Mixed)	
1	Richard	Bourke	CFS / CFA	Victoria
2	Rodney	Mcclure	Corrections Service Officers	Victoria
3	Paul	Wyles	Corrections Service Officers	New South Wales
Shooting	- Small Bore - E	English - Match O	ne (A1 C Grade - Mixed)	
1	Leonie	Finlayson	Corrections Service Officers	Victoria
2	Robert	Herron	Corrections Service Officers	Victoria
3	Dianne	Robertson	Ambulance	Victoria
Shooting	- Small Bore - E	English - Match O	ne (A1 D Grade - Mixed	
1	Martin	Klavins	Customs	South Australia
2	Brian	Neal	CFS / CFA	Victoria
1	Peter	Kelley	wo (B2 A Grade - Mixed	Victoria
2	Dianne	Robertson	Ambulance	Victoria
3	Martin	Craig	Ambulance	Western Australia
Shooting				
	- Small Bore - A	Air Rifle - Match T	wo (B2 B Grade - Mixed)	
1				
2	Paul	Wyles	Corrections Service Officers	New South Wales
2	Paul Trevor David	Wyles Kingston	Corrections Service Officers Corrections Service Officers	New South Wales New South Wales
	Paul Trevor David - Small Bore - A	Wyles Kingston  Air Rifle - Match T	Corrections Service Officers Corrections Service Officers wo (B2 C Grade - Mixed)	New South Wales New South Wales
Shooting	Paul Trevor David  - Small Bore - A	Wyles Kingston  Air Rifle - Match T  Bourke	Corrections Service Officers Corrections Service Officers  wo (B2 C Grade - Mixed)  Ambulance	New South Wales New South Wales Victoria
	Paul Trevor David - Small Bore - A	Wyles Kingston  Air Rifle - Match T	Corrections Service Officers Corrections Service Officers wo (B2 C Grade - Mixed)	New South Wales New South Wales
Shooting 1 2	Paul Trevor David  - Small Bore - A Adrian Richard	Wyles Kingston  Air Rifle - Match T  Bourke Bourke	Corrections Service Officers Corrections Service Officers  wo (B2 C Grade - Mixed)  Ambulance	New South Wales New South Wales  Victoria  Victoria
Shooting 1 2	Paul Trevor David  - Small Bore - A Adrian Richard	Wyles Kingston  Air Rifle - Match T  Bourke Bourke	Corrections Service Officers Corrections Service Officers  wo (B2 C Grade - Mixed)  Ambulance CFS / CFA	New South Wales New South Wales  Victoria  Victoria
Shooting 1 2	Paul Trevor David  - Small Bore - A Adrian Richard  - Small Bore - A	Wyles Kingston  Air Rifle - Match T  Bourke Bourke  Air Rifle - Match T	Corrections Service Officers Corrections Service Officers  wo (B2 C Grade - Mixed)  Ambulance CFS / CFA  wo (B2 D Grade - Mixed)	New South Wales New South Wales  Victoria  Victoria
Shooting  1 2  Shooting	Paul Trevor David  - Small Bore - A Adrian Richard  - Small Bore - A Rodney	Wyles Kingston  Air Rifle - Match T  Bourke Bourke  Air Rifle - Match T  Mcclure	Corrections Service Officers Corrections Service Officers  wo (B2 C Grade - Mixed)  Ambulance CFS / CFA  wo (B2 D Grade - Mixed)  Corrections Service Officers	New South Wales New South Wales Victoria Victoria
Shooting  Shooting  1 2  Shooting  1 2 3	Paul Trevor David  - Small Bore - A Adrian Richard  - Small Bore - A Rodney Robert Leonie	Wyles Kingston  Air Rifle - Match T  Bourke Bourke  Air Rifle - Match T  Mcclure  Herron Finlayson	Corrections Service Officers Corrections Service Officers  wo (B2 C Grade - Mixed)  Ambulance CFS / CFA  wo (B2 D Grade - Mixed)  Corrections Service Officers Corrections Service Officers	New South Wales New South Wales  Victoria  Victoria  Victoria  Victoria  Victoria
Shooting  Shooting  1 2  Shooting  1 2 3	Paul Trevor David  - Small Bore - A Adrian Richard  - Small Bore - A Rodney Robert Leonie	Wyles Kingston  Air Rifle - Match T  Bourke Bourke  Air Rifle - Match T  Mcclure  Herron Finlayson	Corrections Service Officers Corrections Service Officers  wo (B2 C Grade - Mixed)  Ambulance CFS / CFA  wo (B2 D Grade - Mixed)  Corrections Service Officers Corrections Service Officers Corrections Service Officers	New South Wales New South Wales  Victoria  Victoria  Victoria  Victoria  Victoria
Shooting  Shooting  1 2  Shooting  1 2 3	Paul Trevor David  - Small Bore - A Adrian Richard  - Small Bore - A Rodney Robert Leonie  - Small Bore - 3	Wyles Kingston  Air Rifle - Match T  Bourke Bourke  Air Rifle - Match T  Mcclure Herron Finlayson  3 X Positional - M	Corrections Service Officers Corrections Service Officers  wo (B2 C Grade - Mixed)  Ambulance CFS / CFA  wo (B2 D Grade - Mixed)  Corrections Service Officers Corrections Service Officers Corrections Service Officers  Corrections Service Officers	New South Wales New South Wales  Victoria  Victoria  Victoria  Victoria  Victoria

Position	First Name	Last Name	Service Agency	Competing For				
Shooting - Small Bore - English - Match One (A1 A Grade - Mixed)								
1	Trevor David	Kingston	Corrections Service Officers	New South Wales				
2	Dianne	Robertson	Ambulance	Victoria				
3	Paul	Wyles	Corrections Service Officers	New South Wales				

Shooting - Small Bore - 3 X Positional - Match 3 (C1 C Grade - Mixed)							
	1	Geoff	Doig	CFS / CFA	Victoria		
	2	Robert	Herron	Corrections Service Officers	Victoria		

# Shotgun - Skeet

Position	Points	First Name	Last Name	Service Agency	Competing For			
Shotgun - Skeet (A1 A Grade - Mixed								
1	24/25	Rick	Mathers	Police	New South Wales			
2	24/25	Andrew	Norman	Police	South Australia			
3	22/25	Glenn	Woodhatch	Police	Victoria			

Shotgun - Skeet (A2 B Grade - Mixed)								
1	25/25	Wal	Durre	Police	Queensland			
2	24/25	Chris	Penno	Police	Victoria			
3	23/25	Barry	Jane	Corrections Service Officers				

Shotgun - Skeet (A3 C Grade - Mixed)								
	1	24/25	Trevor	Coutts	Police	Australian Capital Territory		
	2	23/25	Peter	Beaman	Police	Victoria		
	3	22/25	Luciano	Palumbo	Protective Services	South Australia		

## **Shotgun - Sporting Clays**

Position	Points	First Name	Last Name	Service Agency	Competing For			
Shotgun - Sporting Clays - Shotgun - Sporting Clays (Five Stand) (A1 A Grade - Mixed)								
1	21/25	Barry	Jane	Corrections Service Officers				
2	18/25	Joseph	Densley	State Emergency Service	South Australia			
3	17/25	Glenn	Woodhatch	Police	Victoria			

Shotgun - Sporting Clays - Shotgun - Sporting Clays (Five Stand) (A2 B Grade - Mixed)								
1	22/25	Andrew	Norman	Police	South Australia			
2	20/25	Rick	Mathers	Police	New South Wales			
3	18/25	Chris	Penno	Police	Victoria			

Shotgun - Sporting Clays - Shotgun - Sporting Clays (Five Stand) (A3 C Grade - Mixed)								
1	21/25	Simon	Gloster	Police	Victoria			
2	20/25	Andrew	Rowlands	Police	Victoria			
3	20/25	David	Hagarty	Fire	New South Wales			

## Shotgun - Trap

Position	Points	First Name	Last Name	Service Agency	Competing For			
Shotgun - Trap - Target Point Score (A1 A Grade - Mixed)								
1	74/75	Chris	Penno	Police	Victoria			
2	73/75	Andrew	Norman	Police	South Australia			
3	71/75	Paul	Bird	Ambulance	Victoria			

Shotgun - Trap - Target Point Score (A2 B Grade - Mixed)							
1	64/75	John	Elfes	Police	New South Wales		
2	64/75	Colin	Anderson	Police	Victoria		
3	64/75	Gavin	Woodward	Sherriff Officers	South Australia		

Shotgun - Trap - Target Point Score (A3 C Grade - Mixed)						
1	64/75	Christopher	Graham	Police	South Australia	
2	62/75	Scott	Prendergast	Police	Queensland	
3	62/75	Joseph	Densley	State Emergency Service	South Australia	

Shotgun - Trap - Target Double Barrel Championship (B1 A Grade - Mixed)					
1	25/25	Wal Genard	Durre	Police	Queensland
2	24/25	Paul	Bird	Ambulance	Victoria
3	24/25	Brian	Thomas	CFS / CFA	South Australia

Shotgun - Trap - Target Double Barrel Championship (B2 B Grade - Mixed)						
	1	24/25	Gavin	Woodward	Sherriff Officers	South Australia
	2	23/25	Brett	Kuhner	Police	New South Wales
	3	23/25	Colin	Anderson	Police	Victoria

Shotgun - Trap - Target Double Barrel Championship (B3 C Grade - Mixed)					
1	24/25	lan	Davis	Police	Victoria
2	22/25	Luciano	Palumbo	Protective Services	South Australia
3	21/25	Scott	Prendergast	Police	Queensland

Shotgun - Trap - Target Single Barrel Championship (C1 A Grade - Mixed)					
1	25/25	Chris	Penno	Police	Victoria
2	24/25	Simon	Gloster	Police	Victoria
3	23/25	Frank	Albanese	Environment / Resources / Primary Industries / Par	South Australia

Position	Points	First Name	Last Name	Service Agency	Competing For
Shotgur	ı - Trap - T	arget Single E	arrel Championshi	p (C2 B Grade - Mixe	d)
1	21/25	Phillip	Oswald	Police	New South Wales
2	21/25	Colin	Anderson	Police	Victoria
3	21/25	Barry	Jane	Corrections Service Officers	

Shotgun - Trap - Target Single Barrel Championship (C3 C Grade - Mixed)						
1	20/25	Alan	Davey	Police	Queensland	
2	19/25	Glenn	Pinder	Police	Victoria	
3	18/25	lan	Davis	Police	Victoria	

Position	Team Name	Service Agency	Competing For				
Shotgun - Trap - 1	Shotgun - Trap - Team Double Barrel (D1 Open - Mixed)						
1	Norman	Police	South Australia				
2	Gloster	Police	Victoria				
3	Bannan	Police	Victoria				

#### Soccer

Position	Team Name	Service Agency	Competing For			
Soccer (A1 Open - Mixed)						
1	Sapol White	Police	South Australia			
2	Victoria Police Soccer Club	Police	Victoria			
3	SAPOL Blue	Police	South Australia			

### Squash

Position	First Name	Last Name	Service Agency	Competing For		
Squash - Singles (A1 A Grade - Female)						
1	Nadene	Crowfoot	Police	Northern Territory		
2	Jeanette	Heath	Corrections Service Officers	New South Wales		
3	Lesleigh	Jackson	Police	Queensland		

Squash - Singles (A1 A Grade - Male)					
1	Paul	Tickner	Police	New South Wales	
2	Simon	Taylor	Police	New South Wales	
3	Michael	Butcher	Police	Western Australia	

Squash - Singles (B1 B Grade - Male)					
1	Warren	Gilbert	Police	Victoria	
2	Alan	Davey	Police	Queensland	
3	Barry	Beaumont	Police	South Australia	

Squash - Singles (C1 C Grade - Male)									
1	Edward	Freeman	Police	New South Wales					
2	John	Watkins	Police	New South Wales					
3	Robert	Bodycomb	Police	Victoria					

#### Stair Race

Position	Time	First Name	Last Name	Service Agency	Competing				
Stair Race - Stair Sprint (A1 18 to 29 yrs - Male)									
1	1.36.00	Tim	Schroeder	Police	South Australia				

Stair Race - Stair Sprint (A1 30 to 34 yrs - Male)									
1	1.35.00	Andrew	Beaufort	Police	South Australia				
2	1.46.04	Tony	Scott	Fire	New Zealand				

Stair Race - Stair Sprint (A1 35 to 39 yrs - Female)									
1	2.34.34	Lyndall	Shipton	Ambulance	Victoria				
2	3.15.00	Joanne	Versteeg	Police	Western Australia				

Stair Race - Stair Sprint (A1 35 to 39 yrs - Male)							
1	1.40.00	Brett	Adamson	Police	Victoria		

Stair Race - Stair Sprint (A1 40 to 44 yrs - Male)								
1	1.51.16	Peter	Heaver	Police	South Australia			

Stair Race - Stair Sprint (A1 45 to 49 yrs - Male)									
1	1.41.00	Joseph	Beshara	Fire	South Australia				

Stair Race - Firefighter (Full Gear) (A2 30 to 34 yrs - Male)									
1	2.30.50	Matt	Bryksy	Fire	South Australia				
2	2.53.26	Tony	Scott	Fire	New Zealand				

Stair Race - Firefighter (Full Gear) (A2 45 to 49 yrs - Male)								
1	2.35.06	Joseph	Beshara	Fire	South Australia			

#### **Surfing**

				9	
Position	Points	First Name	Last Name	Service Agency	Competing
urfing	- Short I	Board (A1 30	to 39 yrs - Male)		
1	13.16	Stephen	Clarke	Police	South Australia
2	10.66	Mark	Hood	Emergency Services	South Australia
3	9.49	Mark	Jarman	Police	South Australia
urfing	- Short I	Board (A1 Ov	er 50 yrs - Male)	_	
1	8.99	Peter	Wilkin	Police	South Australia
2	8.66	Simon	Young	Police	Queensland
3	5.83	Gregory	Taylor	Ambulance	Victoria
urfing	- Long B	oard (A2 18 t	o 29 yrs - Female	<b>e</b> )	
1	7	Vanessa	Kelly	Police	South Australia
urfina	- Lona B	oard (A2 18 t	o 29 yrs - Male)		
1	6.83	Paul	Black	Ambulance	South Australia
'	0.03	l doi	BIGCK	Ambulance	300III Ausilulia
urfing	- Long B	oard (A2 30 t	o 39 yrs - Male)		
1	16.16	Mark	Hood	Emergency Services	South Australia
2	9.16	Timothy Wade	Thompson	Emergency Services	South Australia
3	8.66	Martin	Hanna	Police	New South Wales
urfing	- Long B	oard (A2 40 t	o 49 yrs - Male)		
1	11.3	Jamie	Mackenzie	CFS / CFA	Victoria
urfina	- Lona B	oard (A2 Ove	er 50 yrs - Male)		
1	10.66	Gary	Ankor	Police	South Australia
2	8.83	Simon	Young	Police	Queensland
3	6.5	Gregory	Taylor	Ambulance	Victoria
urfing	- Boogie	Board (A3 18	B to 29 yrs - Male		
1	10.82	Wade	Burns	Police	South Australia
urfing	- Knee E	Board (A4 40 i	to 49 yrs - Male)		
1	9.99	John	Gerlach	Police	South Australia
urfina	- Waya	Ski (A5 Over :	50 vrs - Male)		_
orning 1	14.5	Murray	Anderson	Police	New South Wales
	•				

Position	Time	First Name	Last Name	Service Agency	Competing			
Swimming - 50 Metres Freestyle (A1 18 to 29 yrs - Female)								
1	30.12	Therese	Kearney	Police	South Australia			
2	30.94	Lana	Samsonenko	Cfs / Cfa	South Australia			
3	31.16	Louise	Richards	Police	Victoria			

Swimming - 50 Metres Freestyle (A1 18 to 29 yrs - Male)									
1	27.83	Craig	Moore	Fire	South Australia				
2	28.32	Blake	Champion	Police	New South Wales				
3	30.65	Jeremy	Petersen	Police	Western Australia				

Swimming - 50 Metres Freestyle (A1 30 to 34 yrs - Female)									
1	30.27	Kathryn	Morris	Corrections Service Officers	New South Wales				
2	33.82	Joanne	Starr	Police	Queensland				
3	37.56	Erryn	Twigg	Police	New South Wales				

Swimming - 50 Metres Freestyle (A1 30 to 34 yrs - Male)									
1	26.66	Mark	D'hage	Police	Queensland				
2	26.93	Wayne	Woltsche	Police	Victoria				
3	28.71	Scott	Dower	Police	Victoria				

Swimming - 50 Metres Freestyle (A1 35 to 39 yrs - Female)									
1	37.82	Julie	Foley	Police	South Australia				
2	40.81	Pamela	Reynolds	Police	South Australia				
3	49.86	Kerry	Groome	Police	South Australia				

Swimming - 50 Metres Freestyle (A1 35 to 39 yrs - Male)									
1	29.27	Phillip Allan	Brown	Police	New South Wales				
2	31.21	Laurence	Seton	Police	Western Australia				
3	31.67	Mick	Smith	Police	New South Wales				

Swimming - 50 Metres Freestyle (A1 40 to 44 yrs - Female)								
1	32.07	Carolyn	Martin	Police	New South Wales			
2	33.66	Maree	White	Police	New South Wales			
3	36.93	Sylma	Malyschko	Police	South Australia			

Swimming - 50 Metres Freestyle (A1 40 to 44 yrs - Male)									
11	28.58	Bob	Beveridge	Fire	Queensland				
2	30.76	Frank	Rigo	Fire	South Australia				
3	30.98	Justin	Ross	Police	South Australia				

osition	Time	First Name	Last Name	Service Agency	Competing For
wimm	ing - 50 <i>I</i>	Metres Freesty	yle (A1 45 to 49 yı	rs - Female)	
1	34.72	Sue	Bussell	Police	Victoria
2	38.13	Monica	Broniecki	Ambulance	South Australia
3	38.35	Barbara	Etter	Police	Western Australia
wimm	ing - 50 <i>l</i>	Metres Freesty	yle (A1 45 to 49 yı	rs - Male)	
1	27.79	Darryl	Hurley	Fire	Queensland
2	28.34	Peter	Mellor	Fire	Queensland
3	30.65	Gary	Ballard	Police	New South Wales
wimm	ing - 50 <i>l</i>	Metres Freesty	yle (A1 50 to 54 yı	rs - Male)	
1	31.46	Bruce	Smith	Fire	Queensland
2	32.02	Stuart	Davies	Police	New South Wales
3	36.46	Chris	Payne	Police	South Australia
wimm	ing - 50 <i>l</i>	Metres Freesty	yle (A1 55 to 59 yı	rs - Male)	
1	30.53	Peter	Mcmonagle	Fire	Queensland
2	33.97	Alan	Nelson	Fire	South Australia
3	36.69	Ted	Thompson	Police	Western Australia
wimm	ing - 50 <i>l</i>	Metres Freesty	yle (A1 60 to 64 yı	rs - Male)	
1	31.24	Barry	Beavis	Police	New South Wales
2	36.53	William John	Gayther	Police	Victoria
3	36.87	Gordon	Williams	Police	New South Wales
wimm	ing - 50 <i>l</i>	Metres Freesty	yle (A1 70 to 74 yr	s - Male)	
1	38.18	Ronald	Anstee	Police	Victoria
		_	_	_	
wimm	ing - 100	Metres Frees	tyle (B1 18 to 29 y	rs - Female)	
1	1.33.87	Therese	Kearney	Police	South Australia
2	1.37.43	Lana	Samsonenko	Cfs / Cfa	South Australia
3	1.39.01	Janelle	Snigg	Police	South Australia
wimm	ing - 100	Metres Frees	tyle (B1 18 to 29 y	rs - Male)	
1	1.09.47	Jeremy	Petersen	Police	Western Australia
	ing - 100	Metres Frees	tyle (B1 30 to 34 y	vrs - Female)	
wimm			710 (31 00 10 07)	To Tolliale)	
wimm		Kathrun	Morris	Corrections Sarving Office	Now South Mal-
1 2	1.08.23	Kathryn Joanne	Morris Starr	Corrections Service Officers Police	New South Wales  Queensland

N 111		_			
osition	Time	First Name	Last Name	Service Agency	Competing For
wimm	ing - 100	Metres Frees	style (B1 30 to 34	4 yrs - Male)	
1	59.98	Mark	D'hage	Police	Queensland
2	1.00.90	Wayne	Woltsche	Police	Victoria
3	1.06.90	Scott	Dower	Police	Victoria
wimm	ing - 100	Metres Frees	style (B1 35 to 39	9 yrs - Female)	
1	1.28.96	Lyndall	Shipton	Ambulance	Victoria
2	1.29.86	Wendy	Booth	Police	South Australia
wimm	ing - 100	Metres Frees	style (B1 35 to 39	9 yrs - Male)	
1	1.04.33	Phillip Allan	Brown	Police	New South Wale
2	1.11.48	Laurence	Seton	Police	Western Australia
3	1.15.72	Mick	Smith	Police	New South Wale
wimm	ing - 100	Metres Frees	style (B1 40 to 44	4 yrs - Female)	
1	1.14.78	Carolyn	Martin	Police	New South Wale
2	1.18.72	Maree	White	Police	New South Wale
3	1.24.20	Sylma	Malyschko	Police	South Australia
wimm	ina - 100	Metres Frees	style (B1 40 to 4	4 vrs - Male)	
	1.04.99	Bob	Beveridge	Fire	Queensland
1	1.04.99				Queensidid
2	1.10.83	Frank	- i	Fire	South Australia
2 3			Rigo Maguire		
3	1.10.83 1.18.19	Frank Paul	Rigo	Fire Police	South Australia
3	1.10.83 1.18.19	Frank Paul	Rigo Maguire	Fire Police	South Australia
3 Swimm	1.10.83 1.18.19 ing - 100	Frank Paul  Metres Frees	Rigo Maguire	Fire Police  9 yrs - Female)	South Australia Victoria
3 5wimm 1 2	1.10.83 1.18.19 ing - 100 1.17.53 1.35.82	Frank Paul  Metres Frees Sue Barbara	Rigo Maguire  style (B1 45 to 49)  Bussell Etter	Fire Police  9 yrs - Female) Police Police	South Australia Victoria
3 5 <b>wimm</b> 1 2	1.10.83 1.18.19 ing - 100 1.17.53 1.35.82	Frank Paul  Metres Frees Sue Barbara	Rigo Maguire  Style (B1 45 to 49) Bussell	Fire Police  9 yrs - Female) Police Police	South Australia Victoria
3 5wimm 1 2	1.10.83 1.18.19 ing - 100 1.17.53 1.35.82	Frank Paul  Metres Frees Sue Barbara  Metres Frees	Rigo Maguire  Style (B1 45 to 49) Bussell Etter  Style (B1 45 to 49)	Fire Police  Police Police Police Police Police	South Australia Victoria Victoria Western Australia
3	1.10.83 1.18.19 ing - 100 1.17.53 1.35.82 ing - 100	Frank Paul  Metres Frees Sue Barbara  Metres Frees Darryl	Rigo Maguire  Style (B1 45 to 49) Bussell Etter  Style (B1 45 to 49) Hurley	Fire Police  Police Police Police Police Fire	South Australia Victoria  Victoria  Western Australia  Queensland
3  Swimm  1 2  Swimm  1 2 3	1.10.83 1.18.19 1.17.53 1.35.82 1.10.16 1.02.90 1.09.45	Frank Paul  Metres Frees Sue Barbara  Metres Frees Darryl Peter Gary	Rigo Maguire  Style (B1 45 to 49) Bussell Etter  Style (B1 45 to 49) Hurley Mellor	Fire Police  Police  Police Police Police  Police  Fire Fire Police	South Australia Victoria Victoria Western Australia Queensland Queensland
3  Swimm  1 2  Swimm  1 2 3	1.10.83 1.18.19 1.17.53 1.35.82 1.10.16 1.02.90 1.09.45	Frank Paul  Metres Frees Sue Barbara  Metres Frees Darryl Peter Gary	Rigo Maguire  Style (B1 45 to 49)  Bussell Etter  Style (B1 45 to 49)  Hurley Mellor Ballard	Fire Police  Police  Police Police Police  Police  Fire Fire Police	South Australia Victoria Victoria Western Australia Queensland Queensland
3	1.10.83 1.18.19 ing - 100 1.17.53 1.35.82 ing - 100 1.10.16 1.02.90 1.09.45	Frank Paul  Metres Frees Sue Barbara  Metres Frees Darryl Peter Gary  Metres Frees	Rigo Maguire  Style (B1 45 to 49)  Bussell Etter  Style (B1 45 to 49)  Hurley Mellor Ballard  Style (B1 50 to 54)	Fire Police  Police Police Police Police Police  Police  4 yrs - Male)  Fire Police Police	South Australia Victoria  Victoria  Victoria  Western Australia  Queensland  Queensland  New South Wale
3	1.10.83 1.18.19 ing - 100 1.17.53 1.35.82 ing - 100 1.10.16 1.02.90 1.09.45 ing - 100 1.12.60 1.16.00	Frank Paul  Metres Frees Sue Barbara  Metres Frees Darryl Peter Gary  Metres Frees Stuart Bruce	Rigo Maguire  Style (B1 45 to 49)  Bussell Etter  Style (B1 45 to 49)  Hurley Mellor Ballard  Style (B1 50 to 54)  Davies Smith	Fire Police  Police Police Police Police Police  Police  Fire Fire Police  Police  Fire Fire Police  Fire Police  Fire Police	South Australia Victoria  Victoria  Victoria  Western Australia  Queensland  Queensland  New South Wale
3	1.10.83 1.18.19 ing - 100 1.17.53 1.35.82 ing - 100 1.10.16 1.02.90 1.09.45 ing - 100 1.12.60 1.16.00	Frank Paul  Metres Frees Sue Barbara  Metres Frees Darryl Peter Gary  Metres Frees Stuart Bruce	Rigo Maguire  Style (B1 45 to 49) Bussell Etter  Style (B1 45 to 49) Hurley Mellor Ballard  Style (B1 50 to 54) Davies Smith	Fire Police  Police Police Police Police Police  Police  Fire Fire Police  Police  Fire Fire Police  Fire Police  Fire Police	South Australia Victoria  Victoria  Victoria  Western Australia  Queensland  Queensland  New South Wale
3  Swimm  1 2  Swimm  1 2 3  Swimm  1 2	1.10.83 1.18.19 ing - 100 1.17.53 1.35.82 ing - 100 1.10.16 1.02.90 1.09.45 ing - 100 1.12.60 1.16.00	Frank Paul  Metres Frees Sue Barbara  Metres Frees Darryl Peter Gary  Metres Frees Stuart Bruce	Rigo Maguire  Style (B1 45 to 49)  Bussell Etter  Style (B1 45 to 49)  Hurley Mellor Ballard  Style (B1 50 to 54)  Davies Smith	Fire Police  Police  Police Police Police  Police  Fire Fire Police  Police  Police  Police  Police  Police  Police  Police  Police Fire	South Australia Victoria  Victoria  Western Australia  Queensland  Queensland  New South Wale  New South Wale  Queensland

Position	Time	First Name	Last Name	Service Agency	Competing For
Swimm	ing - 100	Metres Frees	style (B1 60 to 64	1 yrs - Male)	
1	1.25.56	Gordon	Williams	Police	New South Wales
2	1.25.56	William John	Gayther	Police	Victoria
Swimm	ing - 100	Metres Frees	style (B1 70 to 74	l yrs - Male)	-
1	1.26.06	Ronald	Anstee	Police	Victoria
Swimm	ing - 200	Metres Frees	style (C1 18 to 29	yrs - Female)	
1	2.40.60	Therese	Kearney	Police	South Australia
2	2.44.92	Lana	Samsonenko	Cfs / Cfa	South Australia
3	3.03.59	Mel	Samsonenko	Cfs / Cfa	South Australia
Swimm	ing - 200	Metres Frees	style (C1 18 to 29	yrs - Male)	
1	2.34.30	Brenton	Ragless	Fire	South Australia
2	2.47.12	Jeremy	Petersen	Police	Western Australia
Swimm	ing - 200	Metres Frees	style (C1 30 to 34	1 yrs - Female)	
1	2.39.71	Kathryn	Morris	Corrections Service Officers	New South Wales
2	2.54.73	Joanne	Starr	Police	Queensland
3	2.59.35	Helen	Hayes	Ambulance	South Australia
Swimm	ing - 200	Metres Frees	style (C1 30 to 34	1 yrs - Male)	
1	2.31.99	Wayne	Woltsche	Police	Victoria
2	2.33.00	Scott	Dower	Police	Victoria
Swimm	ing - 200	Metres Frees	style (C1 35 to 39	yrs - Female)	
Swimm 1	ing - <b>200</b> 3.21.66	Metres Frees	Shipton	yrs - Female)  Ambulance	Victoria
1	3.21.66	Lyndall		Ambulance	Victoria
1	3.21.66	Lyndall	Shipton	Ambulance	Victoria  New South Wales
1	3.21.66 ing - <b>200</b>	Lyndall  Metres Frees	Shipton  Style (C1 35 to 39	Ambulance  Pyrs - Male)	_
5wimm 1 2	3.21.66 ing - 200 2.26.21 2.46.04	Lyndall  Metres Frees Phillip Allan Mick	Shipton  Style (C1 35 to 39  Brown	Ambulance  Pyrs - Male)  Police  Police	New South Wales
5wimm 1 2	3.21.66 ing - 200 2.26.21 2.46.04	Lyndall  Metres Frees Phillip Allan Mick	Shipton  Style (C1 35 to 39  Brown  Smith	Ambulance  Pyrs - Male)  Police  Police	New South Wales
5wimm 1 2	3.21.66  ing - 200 2.26.21 2.46.04  ing - 200	Lyndall  Metres Frees Phillip Allan Mick  Metres Frees	Shipton  Style (C1 35 to 39  Brown Smith  Style (C1 40 to 44	Ambulance  Pyrs - Male)  Police Police  Police  Prolice	New South Wales New South Wales
Swimm   1   2	3.21.66  ing - 200 2.26.21 2.46.04  ing - 200 2.47.83 3.06.60	Netres Frees Phillip Allan Mick  Metres Frees Carolyn Sylma	Shipton  Style (C1 35 to 39  Brown Smith  Style (C1 40 to 44  Martin	Ambulance  Pyrs - Male)  Police Police  Police Police Police Police	New South Wales New South Wales New South Wales
5wimm  2  Swimm  1 2	3.21.66  ing - 200 2.26.21 2.46.04  ing - 200 2.47.83 3.06.60	Netres Frees Phillip Allan Mick  Metres Frees Carolyn Sylma	Shipton  Style (C1 35 to 39  Brown Smith  Style (C1 40 to 44  Martin Malyschko	Ambulance  Pyrs - Male)  Police Police  Police Police Police Police	New South Wales New South Wales New South Wales

osition	Time	First Name	Last Name	Service Agency	Competing For
wimm	ing - 200	Metres Free	style (C1 45 to 4	9 yrs - Female)	
1	2.48.94	Sue	Bussell	Police	Victoria
2	3.45.31	Barbara	Etter	Police	Western Australia
wimm	ing - 200	Metres Free	style (C1 45 to 4	9 yrs - Male)	
1	2.19.50	Darryl	Hurley	Fire	Queensland
2	2.22.18	Peter	Mellor	Fire	Queensland
3	N/A	Gary	Ballard	Police	New South Wales
wimm	ing - 200	Metres Free	style (C1 50 to 5	4 yrs - Male)	
1	2.50.35	Stuart	Davies	Police	New South Wales
wimm	ing - 200	Metres Free	style (C1 55 to 5	9 yrs - Male)	_
1	2.45.66	Peter	Mcmonagle	Fire	Queensland
2	2.46.32	Danny	White	Police	New South Wales
3	3.06.90	John	Scott	Police	New South Wales
wimm	ing - 200	Metres Free	style (C1 60 to 6	4 yrs - Male)	
1	3.10.64	William John	Gayther	Police	Victoria
2	3.18.29	Gordon	Williams	Police	New South Wales
wimm	ing - 200	Metres Free	style (C1 70 to 7	4 yrs - Male)	
1	3.19.04	Ronald	Anstee	Police	Victoria

Swimming - 400 Metres Freestyle (D1 18 to 29 yrs - Female)									
1	5.2	Therese	Kearney	Police	South Australia				
2	5.46	Janelle	Snigg	Police	South Australia				
3	5.55	Lana	Samsonenko	Cfs / Cfa	South Australia				

Swimming - 400 Metres Freestyle (D1 18 to 29 yrs - Male)									
1	5.01	Brenton	Ragless	Fire	South Australia				
2	6.4	Jeremy	Petersen	Police	Western Australia				

<b>Swimm</b>	Swimming - 400 Metres Freestyle (D1 30 to 34 yrs - Female)								
1	5.18	Kathryn	Morris	Corrections Service Officers	New South Wales				
2	5.59	Joanne	Starr	Police	Queensland				
3	6.21	Helen	Hayes	Ambulance	South Australia				

osition	Time	First Name	Last Name	Service Agency	Competing For
wimn	ning - 400	Metres Free	style (D1 30 to 3	4 yrs - Male)	
1	5.1	Wayne	Woltsche	Police	Victoria
2	5.46	Scott	Dower	Police	Victoria
wimn	ning - 400	) Metres Free	style (D1 35 to 3 <sup>o</sup>	9 yrs - Female)	
1	7.25	Wendy	Booth	Police	South Australia
wimn	ning - 400	) Metres Free	style (D1 35 to 3	9 yrs - Male)	
1	5.08	Phillip Allan	Brown	Police	New South Wales
2	5.48	Mick	Smith	Police	New South Wales
3	5.59	Brett	Adamson	Police	Victoria
wimn	ning - 400	) Metres Free	style (D1 40 to 4	4 yrs - Female)	
1	5.54	Carolyn	Martin	Police	New South Wales
2	6.28	Sylma	Malyschko	Police	South Australia
wimn	ning - 400	) Metres Free	style (D1 40 to 4	4 yrs - Male)	
1	5.12	Bob	Beveridge	Fire	Queensland
2	6	Paul	Morris	Fire	South Australia
3	6.24	Paul	Maguire	Police	Victoria
wimn	ning - 400	) Metres Free	style (D1 45 to 4	9 yrs - Female)	
1	5.52	Sue	Bussell	Police	Victoria
2	8.22	Barbara	Etter	Police	Western Australia
wimn	ning - 400	) Metres Free	style (D1 45 to 4'	9 yrs - Male)	_
1	5.07	Darryl	Hurley	Fire	Queensland
2	5.23	Peter	Mellor	Fire	Queensland
wimn	ning - 400	) Metres Free	style (D1 50 to 5	4 yrs - Male)	
1	6.15	Stuart	Davies	Police	New South Wales
2	6.35	Geoff	Fuller	Fire	South Australia
				<b>.</b>	
wimn	ning - 400	Metres Free	stvle (D1 <u>55 to 5</u> 9	9 vrs - Male)	
wimn		_	style (D1 55 to 5) White		New South Wales
<b>wimm</b> 1 2	6.03 6.24	Danny Alan	White Nelson	Police Fire	New South Wales

osition	Time	First Name	Last Name	Service Agency	Competing For
wimm	ing - 400	Metres Freest	yle (D1 60 to 64 yrs	s - Male)	
1	6.29	William John	Gayther	Police	Victoria
•		0 1	VA fella	D. I.	N. C
2	6.49	Gordon	Williams	Police	New South Wale
			yle (D1 70 to 74 yrs		New South Wales

•	. 000		/51 10 0	O	
wimn	ning - 800	Metres Free	style (E1 18 to 2	9 yrs - Female)	
1	12.09.53	Janelle	Snigg	Police	South Australia
wimn	ning - 800	Metres Free	style (E1 18 to 2	9 yrs - Male)	
11	10:41.0	Craig	Moore	Fire	South Australia
2	10:42.0	Brenton	Ragless	Fire	South Australia
wimn	ning - 800	Metres Free	style (E1 30 to 3	4 yrs - Female)	
1	10.49.56	Kathryn	Morris	Corrections Service Officers	New South Wales
2	12.00.22	Joanne	Starr	Police	Queensland
3	13.05.22	Helen	Hayes	Ambulance	South Australia
wimn	ning - 800	Metres Free	style (E1 30 to 3	4 yrs - Male)	
1	10:46.0	Wayne	Woltsche	Police	Victoria
2	11:35.0	Matt	Stephens	Police	South Australia
3	12:19.0	Scott	Dower	Police	Victoria
wimn	ning - 800	Metres Free	style (E1 35 to 3	9 yrs - Female)	
1	14.11.23	Lyndall	Shipton	Ambulance	Victoria
2	17.01.01	Pamela	Reynolds	Police	South Australia
wimn	ning - 800	Metres Free	style (E1 35 to 3	9 yrs - Male)	-
1	10:46.0	Phillip Allan	Brown	Police	New South Wales
2	11:55.0	Mick	Smith	Police	New South Wales
wimp	ning - 800	Metres Free	style (E1 40 to 4	4 vrs - Female)	_
					C 1 A 1 1
1	13.07.81	Sylma	Malyschko	Police	South Australia

sition	Time	First Name	Last Name	Service Agency	Competing For
wimm	ing - 800	Metres Free:	style (E1 40 to 44	yrs - Male)	
1	11:48.0	Bob	Beveridge	Fire	Queensland
2	12:27.0	Paul	Morris	Fire	South Australia
3	13:41.0	Paul	Maguire	Police	Victoria
wimm	ing - 800	Metres Free:	style (E1 45 to 49	yrs - Female)	
1	12.07.39	Sue	Bussell	Police	Victoria
winana	ing - 800	Matras Eraa	style (E1 45 to 49	) vrs - Mala)	
1	10.36.76	Darryl	Hurley	Fire	Queensland
2	10.46.76	Peter	Mellor	Fire	Queensland
wimm	ing - 800	Metres Free:	style (E1 50 to 54	yrs - Male)	
1	13.45.17	Geoff	Fuller	Fire	South Australia
wimm	ing - 800	Metres Free:	style (E1 55 to 59	yrs - Male)	
1	12.36.82	Danny	White	Police	New South Wales
2	13.38.53	John	Scott	Police	New South Wales
	:	Matura Fuer	-h-l- /F1 60 to 6/	Lawa Mala	
•			style (E1 60 to 64		_
wimm		William John	Gayther	Police	Victoria
wimm 1 2	13.23.07	Gordon	Williams	Police	New South Wales

Swimm	Swimming - 50 Metres Backstroke (G1 18 to 29 yrs - Female)								
1	34.5	Therese	Kearney	Police	South Australia				
2	37.72	Janelle	Snigg	Police	South Australia				
3	N/A	Lana	Samsonenko	Cfs / Cfa	South Australia				

Police

Anstee

Swimm	Swimming - 50 Metres Backstroke (G1 18 to 29 yrs - Male)								
1	36.87	Blake	Champion	Police	New South Wales				
2	37.47	Jeremy	Petersen	Police	Western Australia				

14.49.75 Ronald

Victoria

			3441111111	=	
osition	Time	First Name	Last Name	Service Agency	Competing For
wimm	ing - 50	Metres Backs	troke (G1 30 to 3	4 yrs - Female)	
1	36.91	Kathryn	Morris	Corrections Service Officers	New South Wale
2	42.91	Joanne	Starr	Police	Queensland
3	42.94	Helen	Hayes	Ambulance	South Australia
wimm	ing - 50 <i>i</i>	Metres Backs	troke (G1 30 to 3	4 yrs - Male)	
1	31.9	Mark	D'hage	Police	Queensland
2	31.95	Wayne	Woltsche	Police	Victoria
3	37.53	Scott	Dower	Police	Victoria
wimm	ing - 50 <i>i</i>	Metres Backs	troke (G1 35 to 3	9 yrs - Female)	
1	47.94	Julie	Foley	Police	South Australia
2	101.94	Kerry	Groome	Police	South Australia
3	102.88	Pamela	Reynolds	Police	South Australia
wimm	ing - 50 <i>i</i>	Metres Backs	troke (G1 35 to 3	9 yrs - Male)	
1	35.71	Phillip Allan	Brown	Police	New South Wale
2	45.86	Roland	Kurzke	Police	Victoria
441100100	ing 50	Motros Dasles	troke (G1 40 to 4	Avec Formula	
1	45.72	Carolyn	Martin	Police	New South Wale
2	47.96	Sylma	Malyschko	Police	South Australia
		<u> </u>			
wimm	ing - 50 <i>i</i>	Metres Backs	troke (G1 40 to 4		
1	36.56	Frank	Rigo		South Australia
2	38.11	Bob	Beveridge	Fire	Queensland
3	39	Justin	Ross	Police	South Australia
wimm	ing - 50	Metres Backs	troke (G1 45 to 4	9 yrs - Female)	
1	44.36	Monica	Broniecki	Ambulance	South Australia
2	49.54	Barbara	Etter	Police	Western Australia
wimm	ing - 50 <i>i</i>	Metres Backs	troke (G1 45 to 4	9 yrs - Male)	
1	36.43	Peter	Mellor	Fire	Queensland
2	39.04	Gary	Ballard	Police	New South Wale
_	102.26	Greg	Webb	Police	Western Australia
3					
	ing - 50 <i>i</i>	Metres <u>Backs</u>	troke (G1 50 to 5	4 yrs - Male)	

	Time	First Name	Last Name	Service Agency	Competing For
wimn	ning - 50 <i>l</i>	Metres Backs	troke (G1 55 to s	59 yrs - Male)	
1	43.76	Alan	Nelson	Fire	South Australia
2	51.62	John	Scott	Police	New South Wales
wimn	ning - 50 <i>i</i>	Metres Backs	troke (G1 60 to (	64 yrs - Male)	
1	38.55	Barry	Beavis	Police	New South Wales
2	53.37	William John	Gayther	Police	Victoria
wimn	ning - 50 <i>i</i>	Metres Backs	troke (G1 70 to 2	74 yrs - Male)	
1	54.27	Ronald	Anstee	Police	Victoria
		_		29 yrs - Female)	
1	1.18.11	Therese	Kearney	Police	South Australia
3	1.24.40 N/A	Janelle Mel	Snigg Samsonenko	Police Cfs / Cfa	South Australia South Australia
1	1.35.05	Jeremy	Stroke (H1 18 to	Police	Western Australia
wimn	ning - 100	Metres Back	stroke (H1 30 to	34 yrs - Female)	
wimn	1.25.59	Metres Back Kathryn	stroke (H1 30 to	34 yrs - Female)  Corrections Service Officers	New South Wales
1	1.25.59	Kathryn		Corrections Service Officers	New South Wales
1	1.25.59	Kathryn	Morris	Corrections Service Officers	New South Wales
1 <b>wimm</b> 1	1.25.59 ning - 100 1.17.70	Kathryn  Metres Back  Mark	Morris  stroke (H1 30 to D'hage	Corrections Service Officers  34 yrs - Male)	
1 <b>wimm</b> 1	1.25.59 ning - 100 1.17.70	Kathryn  Metres Back  Mark	Morris  stroke (H1 30 to D'hage	Corrections Service Officers  34 yrs - Male)  Police	
uimn 1 wimn	1.25.59 1.17.70 1.17.70 1.48.24	Metres Back Mark  Metres Back Julie	Morris  stroke (H1 30 to D'hage  stroke (H1 35 to	Corrections Service Officers  34 yrs - Male) Police  39 yrs - Female) Police	Queensland
uimn 1 wimn	1.25.59 1.17.70 1.17.70 1.48.24	Metres Back Mark  Metres Back Julie	Morris  stroke (H1 30 to D'hage  stroke (H1 35 to Foley	Corrections Service Officers  34 yrs - Male) Police  39 yrs - Female) Police	Queensland
wimm 1 wimm 1	1.25.59  1.17.70  1.17.70  1.48.24  1.41.87	Metres Back Mark  Metres Back Julie  Metres Back Paul	stroke (H1 30 to D'hage  stroke (H1 35 to Foley  stroke (H1 40 to Maguire	Corrections Service Officers  34 yrs - Male) Police  39 yrs - Female) Police  44 yrs - Male)	Queensland South Australia
wimm 1 wimm 1	1.25.59  1.17.70  1.17.70  1.48.24  1.41.87	Metres Back Mark  Metres Back Julie  Metres Back Paul	stroke (H1 30 to D'hage  stroke (H1 35 to Foley  stroke (H1 40 to Maguire	Corrections Service Officers  34 yrs - Male) Police  39 yrs - Female) Police  44 yrs - Male) Police	Queensland South Australia
wimm 1 wimm 1 wimm 1	1.25.59  ning - 100 1.17.70  ning - 100 1.48.24  ning - 100 1.41.87  ning - 100 1.56.50	Metres Back Mark  Metres Back Julie  Metres Back Paul  Metres Back Paul  Metres Back Paul	stroke (H1 30 to D'hage  stroke (H1 35 to Foley  stroke (H1 40 to Maguire  stroke (H1 45 to	Corrections Service Officers  34 yrs - Male) Police  39 yrs - Female) Police  44 yrs - Male) Police  49 yrs - Female) Police	Queensland  South Australia  Victoria

Position	Time	First Name	Last Name	Service Agency	Competing For
Swimm	ing - 100	Metres Back	stroke (H1 55 to	59 yrs - Male)	
1	1.44.61	Alan	Nelson	Fire	South Australia
Swimm	ing - 100	Metres Back	stroke (H1 60 to	64 yrs - Male)	
1	1.28.95	Barry	Beavis	Police	New South Wales
Swimm	ing - 100	Metres Back	stroke (H1 70 to	74 yrs - Male)	
1	2.13.46	Ronald	Anstee	Police	Victoria
Swimm	ing - 50 <i>l</i>	Metres Breast	tstroke (I1 18 to	29 yrs - Female)	
1	41.91	Lana	Samsonenko	Cfs / Cfa	South Australia
Swimm	ning - 50 <i>l</i>	Metres Breast	tstroke (I1 18 to	29 yrs - Male)	_
1	38.89	Jeremy	Petersen	Police	Western Australia
Sveimon	ing 50	Motros Brons	tetroko (II 30 to	34 yrs - Female)	
) 1	44.32	Kathryn	Morris	Corrections Service Officers	New South Wales
2	45.53	Helen	Hayes	Ambulance	South Australia
3	51.24	Erryn	Twigg	Police	New South Wales
	ing FO	Matuas Duane	hatwalaa /11 20 ta	24 see Mala	
owimm			tstroke (II 30 to		
l e	35.61	Mark	D'hage	Police	Queensland
3	39.43 47.91	Wayne Alexander	Woltsche Caire	Police Ambulance	Victoria South Australia
		-	-		
wimm	ing - 50 <i>l</i>	Metres Breast	tstroke (II 35 to	39 yrs - Female)	
11	51.97	Julie	Foley	Police	South Australia
2	54.38	Wendy	Booth	Police	South Australia
3	1.10.35	Lyndall	Shipton	Ambulance	Victoria
Swimm	ning - 50 <i>l</i>	Metres Breast	tstroke (I1 35 to	39 yrs - Male)	
1	39.91	Phillip Allan	Brown	Police	New South Wales
2	41.08	Mick	Smith	Police	New South Wales
Swimm	ing - 50J	Metres Breas	tstroke (II-40 to	44 yrs - Female)	
1	40.27	Carolyn	Martin	Police	New South Wales
2	52.84		Malyschko	Police	South Australia
۷	JZ.04	Sylma	MIGHYSCHKO	1 Olice	Jouin Australia

sition	Time	First Name	Last Name	Service Agency	Competing For
vimm	ing - 50	Metres Breas	tstroke (11 40 to	44 yrs - Male)	
1	48.06	Paul	Maguire	Police	Victoria
	_	-	-		-
vimm	ing - 50	Metres Breas	tstroke (11 45 to	49 yrs - Female)	
1	44.84	Sue	Bussell	Police	Victoria
2	46.27	Monica	Broniecki	Ambulance	South Australia
3	49.49	Barbara	Etter	Police	Western Australia
vimm	ing - 50	Metres Breas	tstroke (I1 45 to	49 yrs - Male)	
1	39.07	Peter	Mellor	Fire	Queensland
2	39.48	Nicholas	Smith	Police	South Australia
3	42.56	Simon	Hogben	Fire	South Australia
vimm	ing - 50	Metres Breas	tstroke (I1 50 to	54 yrs - Male)	
1	41.24	Chris	Payne	Police	South Australia
2	43.58	Bruce	Smith	Fire	Queensland
3	50.56	Geoff	Fuller	Fire	South Australia
2	49.63	Danny	White	Police	New South Wale
vimm	ing - 50	Metres Breas	tstroke (I1 60 to	64 yrs - Male)	
1	53.31	Gordon	Williams	Police	New South Wale
1	53.31	Gordon	Williams	Police	New South Wal
vimm	ing - 100	Metres Brea	ststroke (J1 18 t	o 29 yrs - Female)	_
vimm 1	1.31.43	Metres Brea	ststroke (J1 18 to	o 29 yrs - Female) Police	South Australia
<b>vimm</b> 1 2					South Australia
1	1.31.43	Therese	Kearney	Police	
2 3	1.31.43 1.35.46 1.57.11	Therese Janelle Katherine	Kearney Snigg	Police Police Police	South Australia
2 3	1.31.43 1.35.46 1.57.11	Therese Janelle Katherine	Kearney Snigg Sykes	Police Police Police	South Australia South Australia
1 2 3 vimm	1.31.43 1.35.46 1.57.11 ning - 100 1.28.99	Therese Janelle Katherine  Metres Brea Jeremy	Kearney Snigg Sykes  ststroke (J1 18 to Petersen	Police Police Police Police Police Police	South Australia
1 2 3 vimm	1.31.43 1.35.46 1.57.11 ning - 100 1.28.99	Therese Janelle Katherine  Metres Brea Jeremy	Kearney Snigg Sykes  ststroke (J1 18 to Petersen	Police Police Police Police Police	South Australia South Australia

Position	Time	First Name	Last Name	Service Agency	Competing For
Swimn	ning - 100	Metres Brea	ststroke (J1 30 t	o 34 yrs - Male)	
1	1.52.64	Alexander	Caire	Ambulance	South Australia
Swimn	ning - 100	Metres Brea	ststroke (11 35 t	o 39 yrs - Female)	_
					C 1 A 1 !
1	1.59.72	Julie	Foley	Police	South Australia
Swimn	ning - 100	Metres Brea	ststroke (J1 35 t	o 39 yrs - Male)	
1	1.33.71	Mick	Smith	Police	New South Wales
Swimn	ning - 100	Metres Brea	ststroke (J1 40 t	o 44 yrs - Female)	_
1	1.30.99	Carolyn	Martin	Police	New South Wales
2	1.51.73	Sylma	Malyschko	Police	South Australia
c •	. 100	M.I. B.	-1-1-/11-40-1	. 44	
Swimn		Metres Brea	ststroke (J1 40 t	o 44 yrs - Male)	
1	1.42.60	Paul	Maguire	Police	Victoria
Swimn	ning - 100	Metres Brea	ststroke (J1 45 t	o 49 yrs - Female)	
1	1.36	Sue	Bussell	Police	Victoria
2	1.46	Monica	Broniecki	Ambulance	South Australia
3	1.53	Barbara	Etter	Police	Western Australia
Swimp	sing - 100	Motros Brog	ststroke (J1 45 t	o 19 vrs - Malo)	
3WIIIIII					
I	1.33.21	Nicholas	Smith	Police	South Australia
2	1.34.64	Peter	Mellor	Fire	Queensland
Swimn	ning - 100	Metres Brea	ststroke (J1 50 t	o 54 yrs - Male)	
1	1.38.93	Chris	Payne	Police	South Australia
2	1.46.17	Geoff	Fuller	Fire	South Australia
3	1.47.94	Bruce	Smith	Fire	Queensland
Swimn	ning - 100	Metres Brea	ststroke (J1 55 t	o 59 yrs - Male)	_
1	1.32.07	Peter	Mcmonagle	Fire	Queensland
2	1.45.11	Danny	White	Police	New South Wales
3	1.48.15	Robert	King	Customs	South Australia
Cyvinon	ing 100	Motros Prom	statualsa (11.60 t	o 64 years Mario)	
_			ststroke (J1 60 t		NI. C JI MALI
1	2.04.78	Gordon	Williams	Police	New South Wales

			Swimmin	19	
Position	Time	First Name	Last Name	Service Agency	Competing For
Swimm	ing - 50	Metres Butter	fly (K1 18 to 29	yrs - Female)	
1	34.32	Louise	Richards	Police	Victoria
2	34.61	Therese	Kearney	Police	South Australia
3	36.3	Janelle	Snigg	Police	South Australia
Swimm	ing - 50	Metres Butter	fly (K1 18 to 29	yrs - Male)	
1	33.14	Brenton	Ragless	Fire	South Australia
2	39.08	Jeremy	Petersen	Police	Western Australia
Swimm	ing - 50	Metres Butter	fly (K1 30 to 34	yrs - Female)	
1	34.81	Kathryn	Morris	Corrections Service Officers	New South Wales
2	37.47	Joanne	Starr	Police	Queensland
3	43.33	Helen	Hayes	Ambulance	South Australia
Swimm	ing - 50	Metres Butter	fly (K1 35 to 39	yrs - Female)	
1	46.79	Pamela	Reynolds	Police	South Australia
2	52.21	Lyndall	Shipton	Ambulance	Victoria
Swimm	ing - 50	Metres Butter	fly (K1 40 to 44	yrs - Female)	
1	39.25	Carolyn	Martin	Police	New South Wales
2	46.19	Sylma	Malyschko	Police	South Australia
Swimm	ning - 50	Metres Butter	fly (K1 40 to 44	yrs - Male)	_
1	37.59	Paul	Morris	Fire	South Australia
2	38.07	Frank	Rigo	Fire	South Australia
Swimm	ing - 50	Metres Butter	fly (K1 45 to 49	yrs - Male)	
1	31.97	Darryl	Hurley	Fire	Queensland
2	35.04	Gary	Ballard	Police	New South Wales
3	36.44	Graeme	Field	Ambulance	New South Wales
Swimm	ing - 50	Metres Butter	fly (K1 60 to 64	yrs - Male)	
1	40.93	Barry	Beavis	Police	New South Wales
		Dani			

Position	Time	First Name	Last Name	Service Agency	Competing For				
Swimming - 100 Metres Butterfly (L1 18 to 29 yrs - Female)									
1	1.28.66	Janelle	Snigg	Police	South Australia				
Swimming - 100 Metres Butterfly (L1 18 to 29 yrs - Male)									
1	1.39.63	Jeremy	Petersen	Police	Western Australia				
Swimm	ing - 100	Metres Butter	fly (L1 30 to 34 yrs	- Female)					
1	1.18.09	Kathryn	Morris	Corrections Service Officers	New South Wales				
Swimm	ing - 100	Metres Butter	fly (L1 30 to 34 yrs	s - Male)					
1	1.07.03	Mark	D'hage	Police	Queensland				
Swimm	ing - 100	Metres Butter	fly (L1 45 to 49 yrs	- Male)					
1	1.16.01	Darryl	Hurley	Fire	Queensland				
Swimming - 200 Metres Individual Medley (M1 18 to 29 yrs - Female)									
1	02:51.0	Therese	Kearney	Police	South Australia				
2	03:06.0	Janelle	Snigg	Police	South Australia				
3	N/A	Lana	Samsonenko	Cfs / Cfa	South Australia				
Swimming - 200 Metres Individual Medley (M1 18 to 29 yrs - Male)									
2	3.29.23	Jeremy	Petersen	Police	Western Australia				
Swimm	ing - 200	Metres Individ	dual Medley (M1 3	0 to 34 yrs - Female)					
1	03:03.0	Kathryn	Morris	Corrections Service Officers	New South Wales				
2	3;10;84	Joanne	Starr	Police	Queensland				
3	03:21.0	Helen	Hayes	Ambulance	South Australia				
Swimm	ing - 200	Metres Individ	dual Medley (M1 30	0 to 34 yrs - Male)					
SWIIIIII	Ť								
1	2.46.23	Wayne	Woltsche	Police	Victoria				
Swimm	ing - 200	Metres Indivi	dual Medley (M1 3	5 to 39 yrs - Female)					
1	04:15.0	Pamela	Reynolds	Police	South Australia				
Swimm	ing - 200	Metres Indivi	dual Medley (M1 3	5 to 39 yrs - Male)					
1	2.45.72	Phillip Allan	Brown	Police	New South Wales				

Position	Time	First Name	Last Name	Service Agency	Competing For
Swimm	Swimming - 200 Metres Individual Medley (M1 40 to 44 yrs - Female)				
1	03:15.0	Carolyn	Martin	Police	New South Wales
2	03:36.0	Sylma	Malyschko	Police	South Australia

## Swimming - 200 Metres Individual Medley (M1 40 to 44 yrs - Male) 1 3.13.12 Justin Ross Police South Australia

Swimming - 200 Metres Individual Medley (M1 45 to 49 yrs - Male)					
1	03:01.0	Peter	Mellor	Fire	Queensland
2	03:16.0	Gary	Ballard	Police	New South Wales
3	03:23.0	Philip	Kesby	Ambulance	South Australia

Swimming - 200 Metres Individual Medley (M1 60 to 64 yrs - Male)					
1	04:08.0	William John	Gayther	Police	Victoria

Position	Time	Team Name	Service Agency	Competing For	
Swimming - 4x50 M Freestyle Relay (N1 70 to 119 yrs - Female)					
1	2.11.94	Blue fire 1	Cfs / Cfa	South Australia	
2	2.12.91	Average Joes	Police	South Australia	
3	2.29.85	wapol 1	Police	Western Australia	

Swimming - 4x50 M Freestyle Relay (N1 120 to 159 yrs - Female)					
1	1.55.56	Puff N Stuff 1	Fire	South Australia	
2	1.59.33	budgies	Police	Queensland	
3	N/A	Twiggy 2	Police	New South Wales	

Swimming - 4x50 M Freestyle Relay (N1 160 to 199 yrs - Male)					
1	2.17.80	Puff N Stuff 2	Fire	South Australia	
2	2.24.89	water buffalo's 1	Police	South Australia	
3	2.27.57	Average Joes 2	Police	South Australia	

Swimming - 4x50 M Freestyle Relay (N1 Over 200 yrs - Male)					
1	1.58.72	Q1	Fire	Queensland	
2	2.08.83	mACS2	Police	New South Wales	
3	2.19.63	Scotty3	Police	New South Wales	

Position	Time	Team Name	Service Agency	Competing For		
Swimmi	Swimming - 4x100 M Freestyle Relay (O1 70 to 119 yrs - Female)					
1	5.02.54	Blue fire	Cfs / Cfa	South Australia		
2	5.40.33	wapol 2	Police	Western Australia		

Swimming - 4x100 M Freestyle Relay (O1 120 to 159 yrs - Male)					
1	4.32.18	Puff N Stuff 1	Fire	Queensland	
2	4.52.70	SR Sprcialists2	Police	Victoria	
3	5.22.26	Twiggy's			

Swimming - 4x100 M Freestyle Relay (O1 160 to 199 yrs - Male)					
1	4.23.54	Q2	Fire	Queensland	
2	4.52.39	Whitey's	Police	New South Wales	
3	5.27.85	Puff n Stuff 3	Fire	South Australia	

Swimming - 4x100 M Freestyle Relay (O1 Over 200 yrs - Male)					
1	5.04.56	Scotty's	Police	New South Wales	
2	5.30.18	Anstee 1	Police	Victoria	

Swimming - 4x50 M Medley Relay (P1 120 to 159 yrs - Male)					
1	2.3.71	sr specialists	Police	Victoria	
2	2.32.56	Twiggy 1			
3	3.06.2	West Wallopers	Police	Western Australia	

Swimmi	ing - 4x5(	) M Medley Relay (P	P1 160 to 199 yrs - Mal	e)
1	2.12.90	Q2	Fire	Queensland
2	2.35.56	Puff N Stuff 3	Fire	Tasmania
3	2.43.20	Payney's Paddlers	Police	South Australia

Swimmi	ng - 4x50	) M Medley Relay (P	P1 Over 200 yrs - Male	)
1	2.27.33	Whitey's 1	Police	New South Wales
2	2.41.14	Macs	Police	New South Wales
3	2.54.38	Anstee 2	Police	Victoria

## Table Tennis

	First Name	Last Name	Service Agency	Competing For
ble Te	ennis - Singles ( <i>l</i>	A1 Open - Female	<u> </u>	
1	Ann Marie	Jolley	CFS / CFA	South Australia
2	Susan	Gray	Corrections Service Officers	South Australia
3	Sonia	Mangelsen	Police	South Australia
Ü	Coma	Mangeisen	Tolled	occini / tosii ana
ıble Te	nnis - Singles (A	1 Open - Male)		
1	Rod	Smith	Fire	South Australia
2	Darryl Allan	Barkla	Fire	South Australia
3	Marcel	Storken	Police	South Australia
ıble Te	nnis - Doubles (I	B1 Open - Female	2)	
1	Susan	Gray	Corrections Service Officers	South Australia
'	Sonia	Mangelsen	Police	South Australia
2	Karen	Emeny	Corrections Service Officers	South Australia
_	Christine	Griffiths	Ambulance	Victoria
ble Te		B1 Open - Male)		
1	Ray	Haussen	Fire	South Australia
	Rod	Smith	Fire	South Australia
2	David John	Bath	Corrections Service Officers	South Australia
	Andrew Nick	Diblasio	Fire	South Australia
3	Hon	Chu	Police	South Australia
ıble Te	Phat	Giang Handicap Sinales	Police 5 (D1 Open - Female)	South Australia
ıble Te			Folice  5 (D1 Open - Female)  Corrections Service Officers	South Australia South Australia
ı <b>ble Te</b> 1 2	nnis - Women's	Handicap Singles	s (D1 Open - Female)	
1	nnis - Women's	Handicap Singles	(D1 Open - Female)  Corrections Service Officers	South Australia
1 2 3	nnis - Women's Susan Sonia Karen	Handicap Singles Gray Mangelsen Emeny	Corrections Service Officers Police Corrections Service Officers	South Australia South Australia
1 2 3 <b>Ible Te</b>	nnis - Women's Susan Sonia Karen nnis - Men's Hai	Handicap Singles  Gray  Mangelsen Emeny  ndicap Singles (C	Corrections Service Officers Police Corrections Service Officers  Police Corrections Service Officers	South Australia South Australia South Australia
1 2 3 <b>Ible Te</b>	nnis - Women's Susan Sonia Karen  nnis - Men's Hai	Handicap Singles Gray Mangelsen Emeny  ndicap Singles (C	Corrections Service Officers Police Corrections Service Officers Police Topen - Male Police	South Australia South Australia South Australia
1 2 3 <b>Ible Te</b> 1 2	nnis - Women's  Susan  Sonia  Karen  nnis - Men's Hai  Hon  Andrew Nick	Handicap Singles  Gray  Mangelsen  Emeny  ndicap Singles (C  Chu  Diblasio	Corrections Service Officers Police Corrections Service Officers  Police Police Police Fire	South Australia South Australia South Australia South Australia South Australia
1 2 3 <b>Ible Te</b>	nnis - Women's Susan Sonia Karen  nnis - Men's Hai	Handicap Singles Gray Mangelsen Emeny  ndicap Singles (C	Corrections Service Officers Police Corrections Service Officers Police Topen - Male Police	South Australia South Australia South Australia
1 2 3 <b>able Te</b> 1 2 3	nnis - Women's  Susan  Sonia  Karen  Hon  Andrew Nick  Philip John	Handicap Singles  Gray  Mangelsen  Emeny  ndicap Singles (C  Chu  Diblasio	Corrections Service Officers Police Corrections Service Officers  1 Open - Male) Police Fire Corrections Service Officers	South Australia South Australia South Australia South Australia South Australia
1 2 3 <b>Ible Te</b> 1 2 3	nnis - Women's  Susan  Sonia  Karen  Hon  Andrew Nick  Philip John	Handicap Singles  Gray  Mangelsen  Emeny  ndicap Singles (C  Chu  Diblasio  Denner	Corrections Service Officers Police Corrections Service Officers  1 Open - Male) Police Fire Corrections Service Officers	South Australia South Australia South Australia South Australia South Australia
1 2 3 <b>able Te</b> 1 2 3	nnis - Women's Susan Sonia Karen  nnis - Men's Har Hon Andrew Nick Philip John  nnis - Handicap	Handicap Singles Gray Mangelsen Emeny  ndicap Singles (C Chu Diblasio Denner	Corrections Service Officers Police Corrections Service Officers  Police Topen - Male  Police Fire Corrections Service Officers  Police Fire Corrections Service Officers	South Australia
1 2 3 <b>Ible Te</b> 1 2 3	nnis - Women's  Susan Sonia Karen  Hon Andrew Nick Philip John  Susan	Handicap Singles  Gray  Mangelsen  Emeny  ndicap Singles (C  Chu  Diblasio  Denner  Doubles (B1 Ope	Corrections Service Officers Police Corrections Service Officers  1 Open - Male) Police Fire Corrections Service Officers  en - Female) Corrections Service Officers	South Australia South Australia South Australia South Australia South Australia South Australia
1 2 3 able Te 1 2 3 able Te	nnis - Women's  Susan Sonia Karen  Hon Andrew Nick Philip John  Susan Sonia	Handicap Singles Gray Mangelsen Emeny  ndicap Singles (C  Chu Diblasio Denner  Doubles (B1 Ope	Corrections Service Officers Police Corrections Service Officers  Police Topen - Male  Police Fire Corrections Service Officers  Police Fire Corrections Service Officers	South Australia
1 2 3 sble Te 1 2 3 sble Te 1 2	nnis - Women's  Susan Sonia Karen  Hon Andrew Nick Philip John  Susan Sonia Karen Christine	Handicap Singles Gray Mangelsen Emeny  ndicap Singles (C  Chu Diblasio Denner  Doubles (B1 Ope Gray Mangelsen Emeny	Corrections Service Officers Police Corrections Service Officers  Police Police Fire Corrections Service Officers  Corrections Service Officers  Corrections Service Officers Police Corrections Service Officers Police Corrections Service Officers Ambulance	South Australia
1 2 3 able Te 1 2 3 able Te 1 2	nnis - Women's Susan Sonia Karen  Hon Andrew Nick Philip John  Susan Sonia Karen Christine	Gray Mangelsen Emeny  ndicap Singles (C  Chu Diblasio Denner  Gray Mangelsen Emeny Griffiths  Doubles (B1 Ope	Corrections Service Officers Police Corrections Service Officers  1 Open - Male) Police Fire Corrections Service Officers  en - Female) Corrections Service Officers Police Corrections Service Officers Ambulance  en - Male)	South Australia Victoria
1 2 3 sible Te 1 2 3 sible Te 1 2	nnis - Women's Susan Sonia Karen  Hon Andrew Nick Philip John  Susan Sonia Karen Christine  Darryl	Gray Mangelsen Emeny  ndicap Singles (C  Chu Diblasio Denner  Doubles (B1 Ope Gray Mangelsen Emeny Griffiths  Doubles (B1 Ope Barkla	Corrections Service Officers Police Corrections Service Officers  Police Police Fire Corrections Service Officers  Police Fire Corrections Service Officers  Police Forections Service Officers Police Corrections Service Officers Police Corrections Service Officers Ambulance  Police Fire Corrections Service Officers Police Corrections Service Officers Ambulance	South Australia Victoria
1 2 3 sble Te 1 2 sble Te 1 2	nnis - Women's  Susan Sonia Karen  Hon Andrew Nick Philip John  nnis - Handicap Susan Sonia Karen Christine  Darryl Stephen	Handicap Singles Gray Mangelsen Emeny  ndicap Singles (C Chu Diblasio Denner  Doubles (B1 Ope Gray Mangelsen Emeny Griffiths  Doubles (B1 Ope Barkla Sheridan	Corrections Service Officers Police Corrections Service Officers  1 Open - Male) Police Fire Corrections Service Officers  en - Female) Corrections Service Officers Police Corrections Service Officers Ambulance  en - Male) Fire Police	South Australia Victoria
1 2 3 sble Te 1 2 3 sble Te 1 2	nnis - Women's  Susan Sonia Karen  Hon Andrew Nick Philip John  nnis - Handicap Susan Sonia Karen Christine  Darryl Stephen Ray	Gray Mangelsen Emeny  ndicap Singles (C  Chu Diblasio Denner  Doubles (B1 Ope Gray Mangelsen Emeny Griffiths  Doubles (B1 Ope Barkla	Corrections Service Officers Police Corrections Service Officers  Police Police Fire Corrections Service Officers  Police Fire Corrections Service Officers  Police Forections Service Officers Police Corrections Service Officers Police Corrections Service Officers Ambulance  Police Fire Corrections Service Officers Police Corrections Service Officers Ambulance	South Australia
1 2 3 able Te 1 2 2 able Te 1 2	nnis - Women's  Susan Sonia Karen  Hon Andrew Nick Philip John  nnis - Handicap Susan Sonia Karen Christine  Darryl Stephen	Handicap Singles Gray Mangelsen Emeny  ndicap Singles (C Chu Diblasio Denner  Doubles (B1 Ope Gray Mangelsen Emeny Griffiths  Doubles (B1 Ope Barkla Sheridan Haussen	Corrections Service Officers Police Corrections Service Officers  Police Fire Corrections Service Officers  Police Fire Corrections Service Officers  Police Corrections Service Officers Police Corrections Service Officers Police Corrections Service Officers Ambulance  Police Fire Police Fire Fire Fire	South Australia Victoria South Australia South Australia South Australia South Australia South Australia
1 2 3 4 ble Te 1 2 4 ble Te 1 2 4 ble Te 1 2	nnis - Women's  Susan Sonia Karen  Hon Andrew Nick Philip John  Susan Sonia Karen Christine  Darryl Stephen Ray Rod	Handicap Singles Gray Mangelsen Emeny  ndicap Singles (C  Chu Diblasio Denner  Doubles (B1 Ope Gray Mangelsen Emeny Griffiths  Doubles (B1 Ope Barkla Sheridan Haussen Smith	Corrections Service Officers Police Corrections Service Officers  Police Fire Corrections Service Officers  Police Fire Corrections Service Officers  Police Fire Corrections Service Officers Police Corrections Service Officers Police Corrections Service Officers Police Fire Police Fire Police Fire	South Australia

## **Toughest Competitor Alive**

Position	Points	First Name	Last Name	Service Agency	Competing
Toughe	st Compe	titor Alive - TC	A (A1 18 to 29 yrs -	Female)	
1	1780.32	Catherine	Buck	Police	Northern Territory
2	1048.41	Josephine	Sensi	CFS / CFA	Victoria

Toughe	st Compe	titor Alive - TC	A (A1 18 to 29 yrs -	Male)	
1	3257.95	Joe	Reid	Fire	Australian Capital Territory
2	2827.93	Paul	Black	Ambulance	South Australia
3	2718.52	David	Williams	Police	South Australia

Toughe	st Compe	titor Alive - TC	A (A1 30 to 34 yrs -	Male)	
1	3275.64	Brett	Fisher	Fire	South Australia

Toughe	st Compe	titor Alive - TC	A (A1 35 to 39 yrs -	Male)	
1	3853.65	Duncan	Bruce	Fire	South Australia
2	3570.05	Paul	Winter	Fire	South Australia

Toughe	st Compe	titor Alive - TC	A (A1 40 to 44 yrs -	Male)	
1	3804.19	David	Cottle	Fire	Queensland
2	2979.35	Bob	Fauser	Police	South Australia
3	2827.93	Anthony	Fioravanti	Police	South Australia

Toughe	st Compe	titor Alive - TC	A (A1 45 to 49 yrs -	Male)	
1	3829.14	Sean	Brennan	Police	Victoria
2	1914.06	Brenton	Ward	Fire	South Australia

Toughe	st Compe	titor Alive - TC	A (A1 50 to 54 yrs -	Male)	
1	1642.89	Robert	Benjamin	Fire	Western Australia

### **Tennis**

sition	First Name	Last Name	Service Agency	Competing For
nnis -	Singles (A1 18 t	o 29 yrs - Female	e)	
1	Stacey	Connor	Police	South Australia
nnis - :	Singles (A1 18 t	o 29 yrs - Male)		
1	Gavin	Dick	Police	New South Wales
2	Gary	Melchiore	Police	New South Wales
3	Simon	Gillard	Police	New South Wales
nnis -	Singles (A1 30 t	o 34 yrs - Female	e)	
1	Kerrie	Clarke	Police	Victoria
2	Maria	Mc Fadden	Police	South Australia
nnis -	Singles (A1 30 t	o 34 yrs - Male)		
1	Adrian	Badaracchi	Police	Victoria
2	Sean	Gabin	Police	New South Wales
3	Gavin	Kennedy	Police	Northern Territory
nnis -	Singles (A1 35 t	o 39 yrs - Female	<b>.</b> )	
1	Joanne	Mareolas	Police	South Australia
			'	
nnis - :	Singles (A1 35 t	o 39 yrs - Male)		
1	Andrew	Payne	Police	South Australia
2	Paul	Frankel	Police	New South Wales
3	Geoff	Corbett	Police	South Australia
nnis -	Singles (A1 40 t	o 44 yrs - Female	2)	
1	Кауе	Price	Police	Victoria
2	Kerry	McElroy	Police	South Australia
nnis -	Singles (A1 40 t	o 44 yrs - Male)		
1	Brenton	Kitto	Police	South Australia
2	Chris	Blazevic	Police	Victoria
3	David	Brissett	Police	New South Wales
nnis - (	Singles (A1 45 t	o 49 yrs - Female	1	
1	•		Police	South Australia
ı	Andrea	Riebeling	rolice	South Australia
nnis - S	Singles (A1 45 t	o 49 yrs - Male)	_	_
1	Mark	Adlam	Police	Victoria
2	Danny	Bodycoat	Police	Victoria
3	Paul	Beinke	Police	South Australia

	First Name	Last Name	Service Agency	Competing For
nis -	Singles (A1 50	to 54 yrs - Female		
1	Ceryn	Campbell	Police	Victoria
nis -	Singles (A1 50	to 54 yrs - Male)		
1	Gerald	Prideaux	Defence Personnel (military Police / Fire)	South Australia
nis -	Singles (A1 55	to 59 yrs - Female		
1	Christine	Griffiths	Ambulance	Victoria
nis -	Singles (A1 Ove	er 65 yrs - Male)		
1	Terrence	Mountain	Police	Victoria
nis -	Singles - Knock	out (A3 Open - Fe	emale)	
1	Stacey	Connor	Police	South Australia
2	Kerrie	Clarke	Police	Victoria
nis -	Singles - Knock	out (A3 Open - M	ale)	
1	Jason	Spehr	Police	South Australia
2	Andrew	Dent	Police	New South Wales
	0 11	Prideaux	Defence Personnel	South Australia
3	Gerald	Muedux	(military Police / Fire)	
3	Gerald	Indedox		1
3 tion	Gerald Team Name	Thuedox		Competing For
tion	Team Name	to 39 yrs - Femal	(military Police / Fire)  Service Agency	Competing For
tion	Team Name	to 39 yrs - Femal	(military Police / Fire)  Service Agency	Competing For  South Australia
tion n <b>nis -</b> 1	Team Name Doubles (B1 18  Mareolas/McElroy	to 39 yrs - Femal	(military Police / Fire)  Service Agency e)	
tion n <b>nis -</b> 1	Team Name Doubles (B1 18  Mareolas/McElroy	to 39 yrs - Femal	(military Police / Fire)  Service Agency e)	
tion n <b>nis -</b> 1	Team Name  Doubles (B1 18  Mareolas/McElroy  Doubles (B1 18	to 39 yrs - Femal	Service Agency e) Police	South Australia
tion nnis - 1 nnis -	Team Name Doubles (B1 18  Mareolas/McElroy  Doubles (B1 18  Payne	to 39 yrs - Femal	Service Agency e) Police Police	South Australia South Australia
nnis - 1 1 2 3	Team Name Doubles (B1 18  Mareolas/McElroy  Doubles (B1 18  Payne Dent/Gabin River Rats	to 39 yrs - Femal	Service Agency  e)  Police  Police  Police  Police  Police	South Australia
nnis - 1 1 2 3	Team Name Doubles (B1 18  Mareolas/McElroy  Doubles (B1 18  Payne Dent/Gabin River Rats  Doubles (B1 18	to 39 yrs - Femal to 39 yrs - Male) to 39 yrs - Mixed	Service Agency  e)  Police  Police  Police  Police  Police	South Australia South Australia
nnis - 1 1 2 3	Team Name  Doubles (B1 18  Mareolas/McElroy  Doubles (B1 18  Payne Dent/Gabin River Rats  Doubles (B1 18  Mareolas & Corbe	to 39 yrs - Femal to 39 yrs - Male) to 39 yrs - Mixed	Service Agency e) Police Police Police Police	South Australia  South Australia  New South Wales
tion inis - 1 2 3	Team Name Doubles (B1 18  Mareolas/McElroy  Doubles (B1 18  Payne Dent/Gabin River Rats  Doubles (B1 18	to 39 yrs - Femal to 39 yrs - Male) to 39 yrs - Mixed	Service Agency e) Police Police Police Police Police	South Australia  South Australia  New South Wales  South Australia
nnis - 1 2 3 1 2 3	Team Name Doubles (B1 18  Mareolas/McElroy  Doubles (B1 18  Payne Dent/Gabin River Rats  Doubles (B1 18  Mareolas & Corbe Swingler/Sinclair Stacey Connor & E	to 39 yrs - Femal to 39 yrs - Male) to 39 yrs - Mixed	Service Agency e) Police	South Australia  South Australia  New South Wales  South Australia  South Australia
nnis - 1 2 3 1 2 3	Team Name Doubles (B1 18  Mareolas/McElroy  Doubles (B1 18  Payne Dent/Gabin River Rats  Doubles (B1 18  Mareolas & Corbe Swingler/Sinclair Stacey Connor & E	to 39 yrs - Femal  to 39 yrs - Male)  to 39 yrs - Mixed	Service Agency e) Police	South Australia  South Australia  New South Wales  South Australia  South Australia

#### Tennis

Position	Team Name	Service Agency	Competing For
Tennis - Do	oubles (B1 Over 40 yrs - Male)		
1	Swingler/Beinke	Police	South Australia
2	Bodycoat/Smith	Police	Victoria
3	Mountain/Prideaux	Police	Victoria/South Australia

Tennis - Doubles (B1 Over 40 yrs - Mixed)			
1	Kitton/McElroy	Police	South Australia
2	Price/Dartnell	Police	Victoria
3	Trinitys	Police	

Position	First Name	Last Name	Service Agency	Competing For
Tennis - S	Singles - Plate (A3	Open Female)		
1	Kerry	Mc Elroy	Police	South Australia
Tennis - Singles - Plate (A1 Open Male)				

Tennis - Singles - Plate (A1 Open Male)				
1	Gary	Melchiore	Police	New South Wales

## **Tenpin Bowling**

	First Name	Last Name	Service Agency	Competing For
pin B	owling - Single	s (A2 B Grade - F	emale)	
1	Maree	Summerfield	Police	ACT
2	Natalie	Fergusson	Corrections	New South Wales
3	Natalie	Greatwood	Police	Western Australia
	-	-		-
pin B	owling - Single	s (A3 C Grade - F	emale)	
1	Suzanne	Bruce	Fire	New South Wales
2	Jongeneel	Marrie	Police	South Australia
3	Stirling	Gai	Corrections	New South Wales
pin B	owling - Double	es (B2 B Grade - I	Female)	_
1	Natalie	Fergusson	Corrections	New South Wales
2	radiale	Maree	Summerfield	Police ACT
_				
pin B	owlina - Double	es (B3 C Grade - I	Female)	
1	Suzanne	Bruce	Police	New South Wales
	Rite	Whitty	Police	New South Wales
2	Joan	Harris	Fire	South Australia
	Nicole	Harris	Police	South Australia
)	Michael	Brayley	Police	Victoria
2	David Michael	Scarborogh Brayley	Police Police	South Australia Victoria
		McCallum	Police	South Australia
3	Alastair	McCallolli		
			Male)	
		s (A3 C Grade - N	_	South Australia
	owling - Single	s (A3 C Grade - N	State Emergency Srevices  Corrections	
pin B	owling - Singles	s (A3 C Grade - N Hunter	State Emergency Srevices	
<b>pin B</b> 1 2 3	owling - Singles  Brian  Keith  Phillip	Hunter Roach Parson	State Emergency Srevices Corrections Police	New South Wales
<b>pin B</b> 1 2 3	owling - Singles  Brian  Keith Phillip  owling - Double	Hunter Roach Parson  Es (B1 A Grade - N	State Emergency Srevices Corrections Police  Male)	New South Wales Victoria
<b>pin B</b> 1 2 3	owling - Single:  Brian  Keith Phillip  owling - Double  David	Hunter Roach Parson  Scarsborogh	State Emergency Srevices Corrections Police  Male) Police	New South Wales Victoria South Australia
<b>pin B</b> 1 2 3 <b>pin B</b> 1	owling - Single:  Brian  Keith Phillip  owling - Double  David Greg	Hunter Roach Parson  Es (B1 A Grade - Scarsborogh Lyas	State Emergency Srevices Corrections Police  Police Police Police	New South Wales Victoria  South Australia South Australia
<b>pin B</b> 1 2 3	owling - Single:  Brian  Keith Phillip  owling - Double  David Greg Michael	Hunter Roach Parson  Scarsborogh Lyas Powers	State Emergency Srevices  Corrections Police  Police Police Police Police	New South Wales Victoria  South Australia South Australia Western Australia
<b>pin B</b> 1 2 3 <b>pin B</b> 1	owling - Single:  Brian  Keith Phillip  owling - Double  David Greg Michael Tony	Hunter Roach Parson  Scarsborogh Lyas Powers Walton	State Emergency Srevices  Corrections Police  Police Police Police Police Police Police Police	New South Wales Victoria  South Australia South Australia Western Australia Western Australia
<b>pin B</b> 1 2 3 <b>pin B</b> 1	owling - Single:  Brian  Keith Phillip  owling - Double  David Greg Michael	Hunter Roach Parson  Scarsborogh Lyas Powers	State Emergency Srevices  Corrections Police  Police Police Police Police	New South Wales Victoria  South Australia South Australia Western Australia
<b>pin B</b> 1 2 3 <b>pin B</b> 1	owling - Single:  Brian  Keith Phillip  owling - Double  David Greg Michael Tony Michael	Hunter Roach Parson  Scarsborogh Lyas Powers Walton Brayley	State Emergency Srevices  Corrections Police  Police Police Police Police Police Police Police Police Police	New South Wales Victoria  South Australia South Australia Western Australia Victoria
<b>pin B</b> 1 2 3 <b>pin B</b> 1 2	owling - Single:  Brian  Keith Phillip  Owling - Double  David Greg Michael Tony Michael Peter	Hunter Roach Parson  Scarsborogh Lyas Powers Walton Brayley	State Emergency Srevices  Corrections Police  Police Police Police Police Police Police Police Police Police Police Police Police Police	New South Wales Victoria  South Australia South Australia Western Australia Western Australia Victoria
<b>pin B</b> 1 2 3 <b>pin B</b> 1 2	owling - Single:  Brian  Keith Phillip  Owling - Double  David Greg Michael Tony Michael Peter  Owling - Double  Bernie	Hunter Roach Parson  Scarsborogh Lyas Powers Walton Brayley Milne  ES (B2 B Grade - Allen	State Emergency Srevices  Corrections Police  Police Police Police Police Police Police Police Police Police Police Police Police	New South Wales Victoria  South Australia South Australia Western Australia Victoria Victoria  Victoria
pin B 1 2 3 pin B 1 2 3	Brian Keith Phillip  Owling - Double David Greg Michael Tony Michael Peter  Bernie Jason	Hunter Roach Parson  Scarsborogh Lyas Powers Walton Brayley Milne  Allen McConkey	State Emergency Srevices  Corrections Police  Male)  Police	New South Wales Victoria  South Australia South Australia Western Australia Victoria Victoria Victoria Victoria
<b>pin B</b> 1 2 3 <b>pin B</b> 1 2	Brian Keith Phillip  Owling - Double David Greq Michael Tony Michael Peter  Bernie Jason Shane	Hunter Roach Parson  Scarsborogh Lyas Powers Walton Brayley Milne  Allen McConkey Gregorini	State Emergency Srevices  Corrections Police	New South Wales Victoria  South Australia South Australia Western Australia Victoria Victoria Victoria Victoria Victoria Western Australia
pin B 1 2 3 pin B 1 2 3	owling - Single:  Brian  Keith Phillip  Owling - Double  David Greg Michael Tony Michael Peter  Owling - Double  Bernie Jason Shane Dave	Hunter Roach Parson  Scarsborogh Lyas Powers Walton Brayley Milne  Allen McConkey Gregorini Vos	State Emergency Srevices  Corrections Police	New South Wales Victoria  South Australia South Australia Western Australia Victoria Victoria Victoria Victoria Western Australia Western Australia Western Australia
pin B 1 2 3 pin B 1 2 3	Brian Keith Phillip  Owling - Double David Greq Michael Tony Michael Peter  Bernie Jason Shane	Hunter Roach Parson  Scarsborogh Lyas Powers Walton Brayley Milne  Allen McConkey Gregorini	State Emergency Srevices  Corrections Police	New South Wale Victoria  South Australia South Australia Western Australia Victoria Victoria Victoria Victoria Victoria Western Australia

Position	First Name	Last Name	Service Agency	Competing For
Tenpin Bo	wling - Doubles (B	3 C Grade - Mal	e)	
1	Kym	Tank	Ambulance	South Australia
1	Richard	Larsen	Ambulance	South Australia
2	E	Smith	Corrections	Victoria
2	lan	Traynor	Corrections	Victoria
3	Brian	Hunter	State Emergency Services	South Australia
3	Danny	O'Mahoney	Police	South Australia

Tenpin Bowling - All Events (D2 B Grade - Female)				
1	Natalie	Fergusson	Corrections	New South Wales
2	Maree	Summerfield	Police	ACT
3	Natalie	Greatwood	Police	Western Australia

Tenpin Bowling - All Events (D3 C Grade - Female)				
1	Suzanne	Bruce	Fire	New South Wales
2	Erica	Smith	Corrections	Victoria
3	Rita	Whitty	Police	New South Wales

Tenpin Bowling - All Events (D2 B Grade - Male)				
1	Michael	Brayley	Police	Victoria
2	Barry	England	Police	South Australia
3	Alastair	McCallum	Police	South Australia

Tenpin Bowling - All Events (D3 C Grade - Male)				
1	James	Brooker	Police	Western Australia
2	Phillip	Parson	Police	Victoria
3	Brian	Hunter	State Emergency Services	South Australia

Position	Team Name	Service Agency	Competing For
Tenpin Bo	wling - Teams (C1 A Gra	ide (720+) - Mixed)	
1	Four Amigo's	Police	South Australia
2	Milne/Brayley/Morton /McConky	Police	Victoria
3	WA1	Police	Western Australia

Tenpin Bowling - Teams (C2 B Grade (600 - 716) - Mixed)				
1	Newman/Parsons/Allen/ Toplis	Police	Victoria	
2	Hibiscus	Police	Western Australia	
3	Strikers	Police	South Australia	

#### Tenpin Bowling

Position	Team Name	Service Agency	Competing for
Tenpin Bowlin	ig - Teams (C3 C Grade	(599 or less) - Mixed)	
1	New South Wales	Police	New South Wales
2	SAAS Crows	Ambulance	South Australia
3	NSW Police	Police	New South Wales

Position	First Name	Last Name	Service Agency	Competing For
Tenpin Bo	wling - All Events (	D1 A Grade - Mi	ixed)	
1	Greig	Lyas	Police	South Australia
2	David	Scarborough	Police	South Australia
3	Michael	Powers	Police	Western Australia

Tenpin Bo	Tenpin Bowling - All Events (D2 B Grade - Mixed)				
1	Michael	Brayley	Police	Victoria	
	Natalie	Fergusson	Corrections Service Officers	New South Wales	
2 2	Barry	England	Police	South Australia	
	Maree	Summerfield	Australian Federal Police	Australian Capital Territory	
3	Natalie	Greatwood	Police	Western Australia	
	Alastair	Mccallum	Police	South Australia	

Tenpin Bo	Tenpin Bowling - All Events (D3 C Grade - Mixed)				
1	James Suzanne	Brooker Bruce	Police Country Fire Service	Western Australia	
2 2	Philip Erica	Parson Smith	Police Corrections Service Officers	Victoria	
3	Brian Rita	Hunter Whitty	State Emergency Service Police	South Australia New South Wales	

Tenpin B	Tenpin Bowling - PBA Roll Off (E1 Open - Mixed)				
1	Greig	Lyas	Police	South Australia	
2	Bryan	Venning	Police	South Australia	
3	Luke	Dick	Police	Western Australia	

### Touch Football

Position	Team Name	Service Agency	Competing For
Touch Foo	otball - Touch Football (A1 Open - N	lale)	
1	Scarbro Touch	Police	New Zealand
2	Queensland Police	Police	Queensland
3	NSW Firies	Fire	New South Wales

Touch Foo	Touch Football - Touch Football (A1 Open - Mixed)			
1	Queensland Tigers	Police	Queensland	
2	AFP	Australian Federal Police	Australian Capital Territory	
3	VicPol Mixed	Police	Victoria	

Touch Foo	Touch Football - Touch Football (A1 Over 35's- Males)			
1	Scarbro 35's	Police	New Zealand	
2	NSW Fire 35's	Fire	New South Wales	
3	Air Services 35's	Fire and Rescue	NSW/SA	

### Track & Field

osition	Time	First Name	Last Name	Service Agency	Competing For
rack 8	Field - 1	100 Metres (A	1 18 to 29 yrs - F	emale)	
1	12.98	Ramona	Casey	Police	New South Wales
2	13.11	Abbey	Dunn	Ambulance	South Australia
3	13.31	Alison	Spong	Country Fire Service	New South Wales
rack &	Field - 1	I00 Metres (A	1 18 to 29 yrs - N	Male)	
1	11.61	Morgan	Coull	Ambulance	South Australia
2	12.31	Randal	Murch	Police	South Australia
rack 8	k Field - 1	I00 Metres (A	1 30 to 34 yrs - <i>N</i>	Male)	
1	11.85	Peter	Crane	Ambulance	Victoria
2	11.88	Andrew	Chandler	Fire	South Australia
rack 8	Field - 1	100 Metres (A	1 35 to 39 yrs - F	emale)	
1	12.98	Lynda	Crisp	Police	South Australia
2	13.91	Wendy	Booth	Police	South Australia
3	14.44	Ingrid	Lewis	Police	New South Wales
rack 8	k Field - 1	I00 Metres (A	1 35 to 39 yrs - <i>N</i>	Male)	_
1	12.02	John	Skrivanic	Police	New South Wales
2	13.19	Geoff	Corbett	Police	South Australia
3	13.75	Shaurya Bikram	Shah	Police	South Australia
rack 8	k Field - 1	I00 Metres (A	1 40 to 44 yrs - F	emale)	
1	13.56	Ann	Heitman	Police	Western Australia
2	16.29	Marie	Snook	Police	South Australia
rack 8	k Field - 1	I00 Metres (A	1 40 to 44 yrs - <i>N</i>	Male)	_
1	12.47	Anthony	Crimi	Police	New South Wales
2	12.49	Martin	Campbell	Police	
3	13.01	Barry Ian	Doddrell	Fire	Victoria
rack &	k Field - 1	100 Metres (A	1 45 to 49 yrs - F	emale)	_
	12.68	Kate	Buckeridge	Police	Victoria
1		Susan	Lucas	Police	South Australia
2	15.97				
		   100 Metres (A	1 45 to 49 vrs - N	Nale)	
		00 Metres (A	1 45 to 49 yrs - N	Male) Fire	Victoria
	Field - 1				Victoria Queensland

Position	Time	First Name	Last Name	Service Agency	Competing For
Track &	Field - 10	00 Metres (A1	50 to 54 yrs - Male	<del>)</del>	
1	12.81	Ross	Hill-brown	Police	South Australia
2	13.6	Neil	Sando	Police	South Australia
3	14.1	Gary	Ferber	Emergency Services	South Australia
Track &	Field - 1	00 Metres (A1	55 to 59 yrs - Male	s)	
1	14.54	Garrie	Watt	Police	New South Wales
2	18.2	Dennis	Watkins	Corrections Service Officers	South Australia
Track &	Field - 10	00 Metres (A1	60 to 64 yrs - Male	•)	
1	13.75	Arthur	Mccarthy	Police	Victoria
Track &	Field - 10	00 Metres (A1	Over 65 yrs - Male	)	
1	15.42	Peter (john)	Berry	Defence Personnel (Military Police / Fire)	New South Wales
2	16.85	Gordon	Gourlay	Police	Victoria
3	18.07	Robert	Soulsby	Fire	Victoria
Track &	Field - 2	00 Metres (B1	18 to 29 yrs - Femo	ıle)	_
1	26.11	Ramona	Casey	Police	New South Wales
2	26.75	Abbey	Dunn	Ambulance	South Australia
3	27.6	Alison	Spong	Country Fire Service	New South Wales
Track &	Field - 2	00 Metres (B1	18 to 29 yrs - Male	)	
1	25.01	Randal	Murch	Police	South Australia
Track &	Field - 2	00 Metres (B1	30 to 34 yrs - Male	)	_
1	23.59	Andrew	Chandler	Fire	South Australia
2	24.34	Peter	Crane	Ambulance	Victoria
3	26.64	Jeff	Zweck	Police	South Australia
Track &	Field - 2	00 Metres (B1	35 to 39 yrs - Femo	ıle)	
1	28.72	Lynda	Crisp	Police	South Australia
2	31.23	Wendy	Booth	Police	South Australia
Track &	Field - 20	00 Metres (R1	35 to 39 yrs - Male	)	
1	24.61	John	Skrivanic	Police	New South Wales
2	26.19	Duncan	Bruce	Fire	South Australia
3	26.98	Geoff	Corbett	Police	South Australia
ŭ	23.73		33.33.1	. 51100	333 / tosti dila

2.11 2.11 2.11 2.10 2.16 2.16 2.16 2.16 4.55	Ann  O Metres (B1 4  Martin Anthony  O Metres (B1 4  Kate	Heitman  Heitman  O to 44 yrs - Male) Campbell Crimi  To 49 yrs - Fema Buckeridge	Police Police Police	Western Australia  New South Wales  Victoria
eld - 20 4.87 5.69 eld - 20 2.16 eld - 20 4.55	Martin Anthony  Metres (B1 4)  Martin Anthony	Campbell Crimi  To 49 yrs - Fema Buckeridge	Police Police	New South Wales
4.87 5.69 9.16 9.16 4.55	Martin Anthony  O Metres (B1 4 Kate	Campbell Crimi  15 to 49 yrs - Fema Buckeridge	Police Police	
5.69 eld - 20 9.16 eld - 20 4.55	Anthony  O Metres (B1 4  Kate	Crimi  15 to 49 yrs - Fema  Buckeridge	Police	
eld - <b>20</b> 2.16 eld - <b>20</b> 4.55	O Metres (B1 4	15 to 49 yrs - Fema Buckeridge	le)	
9.16 eld - <b>20</b> 4.55	Kate	Buckeridge		Victoria
<b>eld - 20</b> 4.55			Police	Victoria
4.55	0 Metres (B1 <sup>2</sup>			Tioloria
		15 to 49 yrs - Male)		
74 - 20	Bernie	Smith	Fire	Victoria
7G - ZU	0 Metres (B1 5	50 to 54 yrs - Male)		
5.43	Ross	Hill-Brown	Police	South Australia
7.22	Neil	Sando	Police	South Australia
8.22	Gary	Ferber	Emergency Services	South Australia
eld - 20	0 Metres (B1 5	55 to 59 yrs - Male)		
9.79	Dennis	Lane	Police	New South Wales
2.67	Garrie	Watt	Police	New South Wales
eld - 20	0 Metres (B1 6	60 to 64 yrs - Male)		
7.28	Arthur	Mccarthy	Police	Victoria
eld - 20	0 Metres (B1 C	Over 65 yrs - Male)		
9.43	Alan	Pollock	Police	New South Wales
3.16	Peter (john)	Berry	Defence Personnel (Military Police / Fire)	New South Wales
4.95	Gordon	Gourlay	Police	Victoria
eld - 400	0 Metres (C1 1	8 to 29 yrs - Femal	le)	
3.52	Ramona	Casey	Police	New South Wales
		Dunn	Ambulance	South Australia
34.33	Katherine	Sykes	Police	South Australia
ald - 400	0 Metres (C1_1	8 to 29 yrs - Male)		
<del>70 - 40</del>		Coull	Ambulance	South Australia
2 3 3 4	2.67 2.67 2.67 2.43 3.16 3.52 3.52 3.53 3.4.33	Arthur  Ald - 200 Metres (B1 6)  Arthur  Ald - 200 Metres (B1 6)  Alan  Bld - 400 Metres (C1 1)  Bld - 400 Metres (C1 1)	Section   Sect	Arthur   Mccarthy   Police

osition	Time	First Name	Last Name	Service Agency	Competing For
ack &			1 30 to 34 yrs - N		_
1	1.09.35	Gavin	Kennedy	Police	Northern Territory
ack 8	k Field - 4	00 Metres (C1	35 to 39 yrs - F	emale)	
1	1.07.75	Wendy	Booth	Police	South Australia
ack &	Field - 4	00 Metres (C1	l 35 to 39 yrs - N	lale)	
1	1.01.46	John	Skrivanic	Police	New South Wale
2	1.06.38	Geoff	Corbett	Police	South Australia
3	1.13.99	Shaurya Bikram	Shah	Police	South Australia
ack 8	Field - 4	00 Metres (C1	l 40 to 44 yrs - N	Nale)	_
1	1.00.17	Anthony	Crimi	Police	New South Wale
2	1.00.72	Greg	Burns	Police	South Australia
3	1.01.21	Andrew	Endall	Australian Federal Police	Australian Capito Territory
ack &	Field - 4	00 Metres (C1	l 45 to 49 yrs - N	lale)	
1	56.46	Bernie	Smith	Fire	Victoria
2	1.08.73	Martin	Schot	Ambulance	Queensland
3	1.16.97	Geoffrey	Luscombe	Police	New South Wale
ack &	Field - 4	00 Metres (C1	50 to 54 yrs - N	Nale)	
1	1.00.56	Ross	Hill-brown	Police	South Australia
2	1.00.96	Neil	Sando	Police	South Australia
3	1.06.87	Peter	Quick	Police	New South Wale
ack &	Field - 4	00 Metres (C1	55 to 59 yrs - N	lale)	
1	1.09.73	Dennis	Lane	Police	New South Wale
ack &	Field - 4	00 Metres (C1	l 60 to 64 yrs - N	Nale)	
1	1.01.36	Arthur	Mccarthy	Police	Victoria
ack &	k Field - 4	00 Metres (C1	l Over 65 yrs - M	lale)	_
1	1.03.84	John	Warren	Police	New South Wale
2	1.04.92	Alan	Pollock	Police	New South Wale
3	1.19.24	Peter (john)	Berry	Defence Personnel (Military Police / Fire)	New South Wale
ack 8	Field - 8	00 M <u>etres (D'</u>	1 18 to 29 yrs - F	emale)	

Position	Time	First Name	Last Name	Service Agency	Competing For
Track &	Field - 80	00 Metres (D1	30 to 34 yrs - Male	<del>)</del>	
1	2.28.64	Justin	Knight	Police	New South Wales
Track &	Field - 80	00 Metres (D1	35 to 39 yrs - Femo	ale)	
1	2.48.62	Wendy	Booth	Police	South Australia
'	2.40.02	Welldy	boom	Tolice	Journ Australia
Track &	Field - 80	00 Metres (D1	40 to 44 yrs - Male	e)	
1	4.55.43	Barry lan	Doddrell	Fire	Victoria
2	4.59.23	Andrew	Endall	Australian Federal Police	Australian Capital Territory
3	2.35.25	Craig Anthony	Calder	Police	Western Australia
					-
Track &	Field - 80	00 Metres (D1	45 to 49 yrs - Male		
1	3.09.34	Geoffrey	Luscombe	Police	New South Wales
Track &	Field - 80	00 Metres (D1	50 to 54 yrs - Male		
1	2.28.95	Neil	Sando	Police	South Australia
					-
Track &	Field - 80	00 Metres (D1	55 to 59 yrs - Male		
1	2.38.85	Patrick	Mcmahon	Police	Tasmania
2	2.55.53	Dennis	Lane	Police	New South Wales
Track &	Field - 80	00 Metres (D1	60 to 64 yrs - Male	e)	
1	2.30.92	Arthur	Mccarthy	Police	Victoria
<b>T</b>   0	E' 11 0	00 M : /DI	O / F N L	1	
Irack &		OU Metres (DI	Over 65 yrs - Male		
1	2.31.00	John	Warren	Police	New South Wales
2	2.05.61	Peter (john)	Berry	Defence Personnel (Military Police / Fire)	New South Wales
				(rrimary raises / rine)	
Track &	Field - 1	500 Metres (E1	18 to 29 yrs - Fem	nale)	
1	5.38.66	Abbey	Dunn	Ambulance	South Australia
		,			1
Track &	Field - 1	500 Metres (E1	18 to 29 yrs - Mal	e)	
1	4.59.70	Cameron David	Scarce	Police	South Australia
'	4.57.70	Sameron David	Scurco	1 Silico	Journ Australia
Track 9	Field 1	500 Motros (El	35 to 39 yrs - Fem		
Track &					
1	6.04.52	Wendy	Booth	Police	South Australia
	-				

Position	Time	First Name	Last Name	Service Agency	Competing For
Track &	Field - 15	500 Metres (E1	35 to 39 yrs - Mal	e)	
1	5.13.61	Robert	Scantlebury	Police	Western Australia
Track &	Field - 15	500 Metres (E1	45 to 49 yrs - Mal	e)	
1	5.41.38	Rex	Buncle	Police	Victoria
2	6.19.51	Geoffrey	Luscombe	Police	New South Wales
Track &	Field - 15	500 Metres (E1	50 to 54 yrs - Mal	e)	
1	5.54.83	Russell	Johnson	Fire	Victoria
Track &	Field - 15	500 Metres (E1	55 to 59 yrs - Fem	rale)	
1	10.55.85	Christine	Griffiths	Ambulance	Victoria
Track &	Field - 15	500 Metres (E1	55 to 59 yrs - Mal	e)	
1	5.33.39	Patrick	Mcmahon	Police	Tasmania
2	7.41.03	Dennis	Watkins	Corrections Service Officers	South Australia
Track &	Field - 15	500 Metres (E1	Over 65 yrs - Mal	<b>e</b> )	
1	5.14.54	John	Warren	Police	New South Wales
2	8.24.05	Peter (john)	Berry	Defence Personnel (Military Police / Fire)	New South Wales
Track &	Field - 50	000 Metres (F1	18 to 29 yrs - Mal	e)	
1	20.11.66	Benjamin	Everett	Police	South Australia
Track &	Field - 50	000 Metres (F1	30 to 34 yrs - Ma	le)	
1	26.47.70	Andrew	Small	Police	Western Australia
Track &	Field - 50	000 Metres (F1	35 to 39 yrs - Ma	le)	
1	19.16.54	Robert	Scantlebury	Police	Western Australia
Track &	Field - 50	000 Metres (F1	40 to 44 yrs - Ma	le)	
1	18.26.96	Barry Ian	Doddrell	Fire	Victoria
Track &	Field - 50	000 Metres (F1	45 to 49 yrs - Ma	le)	
1	20.54.57	Rex	Buncle	Police	Victoria
2	22.04.68	Warwick	Cook	Police	Victoria
		-		•	

osition		First Name	Last Name	Service Agency	Competing For
ack &	Field - 5	OUU Metres (F	1 50 to 54 yrs - M	ale)	_
1	19.30.98	Russell	Johnson	Fire	Victoria
ack &			1 55 to 59 yrs - M		
1	27.01.12	Dennis	Watkins	Corrections Service Officers	South Australia
ack &	Field - 50	000 Metres (F	1 Over 65 yrs - M	ale)	
1	22.53.06	Alan	Atkins	Police	New South Wales
ack &	Field - 10	0000 Metres	(G1 18 to 29 yrs - I	Male)	
1	40.38.46	Benjamin	Everett	Police	South Australia
ack &	Field - 10	0000 Metres	(G1 35 to 39 yrs - )	Male)	
1	39.55.65	Mark	Tuppen	State Emergency Service	Victoria
ack &	Field - 10	0000 Metres	(G1 45 to 49 yrs - )	Male)	
1	39.59.42	Martin	Schot	Ambulance	Queensland
2	42.33.41	Warwick	Cook	Police	Victoria
3	46.38.28	Geoffrey	Luscombe	Police	New South Wales
ack &	Field - 10	0000 Metres (	(G1 50 to 54 yrs - )	Male)	
1	39.54.61	Russell	Johnson	Fire	Victoria
ack &	Field - 10	0000 Metres	(G1 55 to 59 yrs - )	Male)	-
1	55.10.24	Dennis	Watkins	Corrections Service Officers	South Australia
ack &	Field - 10	0000 Metres	(G1 Over 65 yrs - l	Male)	
1	49.28.73	Alan	Atkins	Police	New South Wales
ack &	Field - 1	10 Metres Hu	rdles (H1 18 to 29	yrs - Female)	
1	18.94	Emma	Small	Police	Western Australia
	F'     1 1 1	10 Metres Hu	rdles (H1 35 to 39	yrs - Female)	
ack &	Field - I				
ack &	22.65	Wendy	Booth	Police	South Australia
1	22.65	Wendy			South Australia

osition	Time	First Name	Last Name	Service Agency	Competing For
rack &	Field - 11	10 Metres Hu	rdles (H1 40 to 4	4 yrs - Male)	
1	20.24	Martin	Campbell	Police	
2	23.45	Dean	Bertram	Police	Victoria
ack &	Field - 1	10 Metres Hu	rdles (H1 60 to 6	4 yrs - Male)	
1	23.3	Arthur	Mccarthy	Police	Victoria
ack &	Field - 11	10 Metres Hu	rdles (H1 Over 6	5 yrs - Male)	
1	20.44	Gordon	Gourlay	Police	Victoria
ack &	Field - 30	000 Metres W	Valk (J1 35 to 39	yrs - Male)	
1	27.41.38	Paul	Radden	Fire	New Zealand
ack &	Field - 30	000 Metres W	Valk (J1 45 to 49	yrs - Male)	
1	16.32.11	Geoffrey	Luscombe	Police	New South Wale
2	20.13.51	David	Wilkins	Police	Victoria
3	20.24.45	John	Webber	Police	South Australia
ack &	Field - 30	000 Metres W	Valk (J1 50 to 54	yrs - Male)	
1	21.06.38	Kevin	Smith	Police	Tasmania
ack &	Field - 30	000 Metres V	Valk (J1 55 to 59	yrs - Female)	
1	24.24.98	Christine	Griffiths	Ambulance	Victoria
ack &	Field - 30	000 Metres W	Valk (J1 55 to 59	yrs - Male)	
1	21.33.29	Dennis	Watkins	Corrections Service Officers	South Australia
2	23.20.38	Garrie	Watt	Police	New South Wale
ack &	Field - 30	000 Metres W	Valk (J1 Over 65	yrs - Female)	
1	22.35.31	Valma Doreen	Walsh	Police	Victoria
ack &	Field - 30	000 Metres W	Valk (J1 Over 65	yrs - Male)	
uck o			Gourlay	Police	Victoria

Track & Field - 3000 Metres Steeplechase (K1 40 to 44 yrs - Male)								
1	11.44.31	Andrew	Endall	Australian Federal Police	Australian Capital			

osition	Time	First Name	Last Name	Service Agency	Competing For
rack 8	Field - 30	000 Metres S	teeplechase (K1	45 to 49 yrs - Male)	
1	13.52.15	Martin	Schot	Ambulance	Queensland
2	15.12.76	Warwick	Cook	Police	Victoria
rack 8	Field - 30	000 Metres S	teeplechase (K1	Over 65 yrs - Male)	
1	10.36.69	Alan	Atkins	Police	New South Wale
osition	Distance	First Name	Last Name	Service Agency	Competing For
rack 8	Field - Di	scus (L1 18 to	o 29 yrs - Female	.)	
11	22.22m	Alison	Spong	Country Fire Service	New South Wale
2	19.46m	Abbey	Dunn	Ambulance	South Australia
3	16.85m	Erin	Forrest	Sherriff Officers	Victoria
rack 8	k Field - Di	scus (L1 18 to	o 29 yrs - Male)		
1	32.28m	Douglas	Djurica	Australian Federal Police	Victoria
2	19.21 m	Paul	Edwards	Fire	South Australia
rack 8	Field - Di	scus (L1 30 t	o 34 yrs - Male)		-
1	25.98m	Jeff	Zweck	Police	South Australia
rack 8	Field - Di	scus (11 35 t	o 39 yrs - Female		
1	16.85m	Ingrid	Lewis	Police	New South Wale
2	16.03m	Joanne	Versteeg	Police	Western Australia
		Diane	Smith	Police	Western Australia
3	16.01 m	Didne	•		Western Australia
3 <b>rack 8</b>		_			Western Australia
3 <b>'rack 8</b> 1		_	o 39 yrs - Male)	Fire	New Zealand
_	k Field - Di	scus (L1 35 to	o 39 yrs - Male)	_	New Zealand
2	32.62m 31.69m	Paul Adrian	o 39 yrs - Male) Radden	Fire Australian Federal Police	New Zealand Australian Capita
2	32.62m 31.69m	Paul Adrian	o 39 yrs - Male) Radden Craft	Fire Australian Federal Police	New Zealand Australian Capita
2	32.62m 31.69m	Paul Adrian	Radden Craft  0 44 yrs - Female	Fire Australian Federal Police	New Zealand Australian Capita Territory
1 2 <b>rack 8</b>	32.62m 31.69m Field - Di	Paul Adrian  Scus (L1 40 to	Radden Craft  O 44 yrs - Female Mangelsen	Fire Australian Federal Police Police	New Zealand Australian Capita Territory  South Australia
1 2 7 2 1 2 3	32.62m 31.69m 31.69m Field - Di 19.04m 17.11m 15.46m	Paul Adrian  Scus (L1 40 to Sonia Ann Alice	o 39 yrs - Male) Radden Craft  o 44 yrs - Female Mangelsen Heitman	Fire Australian Federal Police  Police Police	New Zealand Australian Capital Territory  South Australia Western Australia
1 2 7 2 1 2 3	32.62m 31.69m 31.69m Field - Di 19.04m 17.11m 15.46m	Paul Adrian  Scus (L1 40 to Sonia Ann Alice	o 39 yrs - Male)  Radden Craft  o 44 yrs - Female Mangelsen Heitman Cockram	Fire Australian Federal Police  Police Police	New Zealand Australian Capito Territory  South Australia Western Australia

			Irack & Fi	eiu	
osition	Distance	First Name	Last Name	Service Agency	Competing For
rack &	Field - Di	iscus (L1 45 to	o 49 yrs - Male)		
1	24.73m	Lee	Robson	Fire	South Australia
2	23.49m	Greg	Webb	Police	Western Australia
3	19.49m	Geoffrey	Luscombe	Police	New South Wales
rack &	Field - Di	iscus (L1 50 to	o 54 yrs - Male)	_	_
1	29.99m	Neil	Sando	Police	South Australia
2	28.43m	Andrew Nick	Diblasio	Fire	South Australia
3	27.84m	Kevin	Smith	Police	Tasmania
ack &	Field - Di	iscus (L1 55 to	o 59 yrs - Male)	_	_
1	24.53m	Warren	Gilbert	Police	Victoria
2	21.02m	Garrie	Watt	Police	New South Wales
3	18.11m	Dennis	Watkins	Corrections Service Officers	South Australia
ack &	Field - Di	iscus (L1 60 to	o 64 yrs - Male)	_	
1	33.76m	Charles	Palframan	Corrections Service Officers	South Australia
rack &	Field - Di	iscus (III Ove	r 65 yrs - Female	2	
1	21.08m	Valma Doreen	Walsh	Police	Victoria
'	21.00111	Valilla Doleen	YVUISII	Tolice	Viciona
rack &	Field - Di	iscus (L1 Ove	r 65 yrs - Male)		
1	26.03m	Jim	Litchfield	Corrections Service Officers	South Australia
2	20.18m	Gordon	Gourlay	Police	Victoria
3	14.54m	Robert	Soulsby	Fire	Victoria
osition	Height	First Name	Last Name	Service Agency	Competing For
ack &	Field - Hi	igh Jump (M	l 18 to 29 yrs - F	emale)	
1	1.33m	Erin	Forrest	Sherriff Officers	Victoria
ack &	Field - Hi	igh Jump (M	1 18 to 29 yrs - <i>N</i>	Male)	_
1	1.40m	Paul	Edwards	Fire	South Australia
ack &	Field - Hi	iah Jump (M	I 35 to 39 yrs - F	emale)	
1	1.25m	Wendy	Booth	Police	South Australia
ack &	Field - Hi	igh Jump (M	- I 40 to 44 yrs - F	Female)	
1	1.25m	Ann	Heitman	Police	Western Australia
'   7					ANZPES Games Res

Service Agency

**Competing For** 

Last Name

Track & Field - High Jump (M1 40 to 44 yrs - Male)

Position | Height | First Name

1	1.35m	Craig Anthony	Calder	Police	Western Australia
ack &	Field - H	iah lump (M1	45 to 49 yrs - Male	a)	_
1	1.30m	Geoffrey	Luscombe	Police	New South Wales
2	1.10m	David	Wilkins	Police	Victoria
ack &	Field - H	igh Jump (M1	50 to 54 yrs - Male	e)	
1	1.35m	Kevin	Smith	Police	Tasmania
					-
ack &	Field - H	igh Jump (M1	Over 65 yrs - Male		
1	1.33m	Gordon	Gourlay	Police	Victoria
2	1.20m	Peter (john)	Berry	Defence Personnel (Military Police / Fire)	New South Wale
3	1.10m	Robert	Soulsby	Fire	Victoria
sition	Distance	First Name	Last Name	Service Agency	Competing For
			to 29 yrs - Female)	Service Agency	Compening For
			IU 47 YIS - FEIIIGIEI		
1				Ambulance	South Australia
1 2	25.01 18.31	Abbey Erin	Dunn Forrest	Ambulance Sherriff Officers	South Australia Victoria
1	25.01	Abbey	Dunn		Victoria
1 2 3	25.01 18.31 16.35	Abbey Erin Emma	Dunn Forrest Small	Sherriff Officers	Victoria
1 2 3	25.01 18.31 16.35 Field - Jo	Abbey Erin Emma	Dunn Forrest Small to 29 yrs - Male	Sherriff Officers Police	Victoria Western Australia
1 2 3 <b>ack &amp;</b>	25.01 18.31 16.35 <b>Field - J</b> 6	Abbey Erin Emma  avelin (N1 18  Douglas	Dunn Forrest Small  to 29 yrs - Male Djurica	Sherriff Officers Police Australian Federal Police	Victoria Western Australia Victoria
1 2 3 <b>ack &amp;</b>	25.01 18.31 16.35 Field - Jo	Abbey Erin Emma	Dunn Forrest Small to 29 yrs - Male	Sherriff Officers Police	Victoria Western Australia
1 2 3 <b>ack &amp;</b> 1 2	25.01 18.31 16.35 <b>Field - Jo</b> 35.39 32.12	Abbey Erin Emma  avelin (N1 18  Douglas Paul	Dunn Forrest Small  to 29 yrs - Male Djurica	Sherriff Officers Police Australian Federal Police	Victoria Western Australia Victoria
1 2 3 <b>ack &amp;</b> 1 2	25.01 18.31 16.35 <b>Field - Jo</b> 35.39 32.12	Abbey Erin Emma  avelin (N1 18  Douglas Paul	Dunn Forrest Small  to 29 yrs - Male Djurica Edwards	Sherriff Officers Police Australian Federal Police	Victoria Western Australia Victoria
1 2 3 ack & 1 2 ack &	25.01 18.31 16.35 <b>Field - Jo</b> 35.39 32.12 <b>Field - Jo</b> 36.54	Abbey Erin Emma  Avelin (N1 18  Douglas Paul  Avelin (N1 30  Jeff	Dunn Forrest Small  to 29 yrs - Male Djurica Edwards  to 34 yrs - Male) Zweck	Sherriff Officers Police  Australian Federal Police Fire	Victoria Western Australia Victoria South Australia
1 2 3 ack & 1 2 ack &	25.01 18.31 16.35 <b>Field - Jo</b> 35.39 32.12 <b>Field - Jo</b> 36.54	Abbey Erin Emma  Avelin (N1 18  Douglas Paul  Avelin (N1 30  Jeff	Dunn Forrest Small  to 29 yrs - Male Djurica Edwards  to 34 yrs - Male)	Sherriff Officers Police  Australian Federal Police Fire	Victoria Western Australia Victoria South Australia
1 2 3 ack & 1 2 ack & 1 ack & 1	25.01 18.31 16.35 <b>Field - Jo</b> 35.39 32.12 <b>Field - Jo</b> 36.54	Abbey Erin Emma  Avelin (N1 18  Douglas Paul  Avelin (N1 30  Jeff	Dunn Forrest Small  to 29 yrs - Male Djurica Edwards  to 34 yrs - Male) Zweck	Sherriff Officers Police  Australian Federal Police Fire	Victoria Western Australia Victoria South Australia
1 2 3 ack & 1 2 ack & 1	25.01 18.31 16.35 Field - Jo 35.39 32.12 Field - Jo 36.54	Abbey Erin Emma  avelin (N1 18 Douglas Paul  avelin (N1 30 Jeff avelin (N1 35	Dunn Forrest Small  to 29 yrs - Male Djurica Edwards  to 34 yrs - Male) Zweck  to 39 yrs - Female)	Sherriff Officers Police  Australian Federal Police Fire  Police	Victoria Western Australia Victoria South Australia South Australia
1 2 3 ack & 1 2 ack & 1 2 2	25.01 18.31 16.35 Field - Jo 35.39 32.12 Field - Jo 36.54 Field - Jo 20.78 17.63	Abbey Erin Emma  Avelin (N1 18  Douglas Paul  Avelin (N1 30  Jeff  Avelin (N1 35  Wendy Diane	Dunn Forrest Small  to 29 yrs - Male Djurica Edwards  to 34 yrs - Male) Zweck  to 39 yrs - Female) Booth Smith	Sherriff Officers Police  Australian Federal Police Fire  Police  Police	Victoria Western Australia Victoria South Australia South Australia
1 2 3 ack & 1 2 ack & 1 2 2	25.01 18.31 16.35  Field - Jo 35.39 32.12  Field - Jo 36.54  Field - Jo 20.78 17.63	Abbey Erin Emma  avelin (N1 18 Douglas Paul  avelin (N1 30 Jeff  avelin (N1 35 Wendy Diane	Dunn Forrest Small  to 29 yrs - Male Djurica Edwards  to 34 yrs - Male) Zweck  to 39 yrs - Female) Booth Smith	Sherriff Officers Police  Australian Federal Police Fire  Police  Police Police	Victoria Western Australia Victoria South Australia South Australia Western Australia
1 2 3 ack & 1 2 ack & 1 2 ack & 1 1	25.01 18.31 16.35  Field - Jo 35.39 32.12  Field - Jo 36.54  Field - Jo 20.78 17.63  Field - Jo 49.5	Abbey Erin Emma  avelin (N1 18 Douglas Paul  avelin (N1 30 Jeff  avelin (N1 35 Wendy Diane  avelin (N1 35	Dunn Forrest Small  to 29 yrs - Male Djurica Edwards  to 34 yrs - Male) Zweck  to 39 yrs - Female) Booth Smith  to 39 yrs - Male) Tanner	Sherriff Officers Police  Australian Federal Police Fire  Police  Police  Police  Environment / Resources / Primary Industries / Par	Victoria Western Australia Victoria South Australia South Australia Western Australia South Australia
1 2 3 ack & 1 2 ack & 2 ack & 4 4 4 4 4 4 4 4 4 4 4 4 4 4 4 4 4 4	25.01 18.31 16.35  Field - Jo 35.39 32.12  Field - Jo 36.54  Field - Jo 20.78 17.63	Abbey Erin Emma  avelin (N1 18 Douglas Paul  avelin (N1 30 Jeff  avelin (N1 35 Wendy Diane	Dunn Forrest Small  to 29 yrs - Male Djurica Edwards  to 34 yrs - Male) Zweck  to 39 yrs - Female) Booth Smith	Sherriff Officers Police  Australian Federal Police Fire  Police  Police  Police  Environment / Resources /	Victoria Western Australia Victoria South Australia South Australia Western Australia

Position	Distance	First Name	Last Name	Service Agency	Competing For
Track &	Field - Jo	ıvelin (N1 40 t	o 44 yrs - Female)		
1	19.14	Ann	Heitman	Police	Western Australia
2	14.6	Sonia	Mangelsen	Police	South Australia
Track &	Field - Jo	ıvelin (N1 40 t	o 44 yrs - Male)		
1	43.96	Robert	Groves	CFS / CFA	Victoria
2	40.77	Neville	Graham	Police	New South Wales
3	33.13	Martin	Campbell	Police	Western Australia
Track &	Field - Jo	ıvelin (N1 45 t	o 49 yrs - Male)		
1	38.75	Lee	Robson	Fire	South Australia
2	34.9	Neville	Day	Police	South Australia
3	32.86	Adam	Romanowski	Police	South Australia
Track &	Field - Jo	ıvelin (N1 50 t	o 54 yrs - Male)		
1	41.2	Neil	Sando	Police	South Australia
2	31.95	Kevin	Smith	Police	Tasmania
3	30.62	Andrew Nick	Diblasio	Fire	South Australia
Track &	Field - Jo	ıvelin (N1 55 t	o 59 yrs - Male)		_
1	23.11	Warren	Gilbert	Police	Victoria
2	21.83	Garrie	Watt	Police	New South Wales
3	17.19	Dennis	Lane	Police	New South Wales
Track &	Field - Jo	ıvelin (N1 60 t	o 64 yrs - Male)		
1	24.89	Charles	Palframan	Corrections Service Officers	South Australia
Track &	Field - Jo	ıvelin (N1 Ove	er 65 yrs - Female)		_
1	23.7	Valma Doreen	Walsh	Police	Victoria
				1	
Track &		ıvelin (N1 Ove	er 65 yrs - Male)		
1	21.11	Jim	Litchfield	Corrections Service Officers	South Australia
2	15	Robert	Soulsby	Fire	Victoria

Track & Field - Long Jump (O1 18 to 29 yrs - Female)									
1	5.35m	Alison	Spong	Country Fire Service	New South Wales				
2	4.50m	Emma	Small	Police	Western Australia				
3	2.66	Katherine	Sykes	Police	South Australia				

			Track & Field		
Position	Distance	First Name	Last Name	Service Agency	Competing For
Track &	& Field - Lo	ong Jump (O1	18 to 29 yrs - Mal	e)	
1	5.74m	Randal	Murch	Police	South Australia
2	4.64m	Paul	Edwards	Fire	South Australia
Track &	& Field - Lo	ong Jump (O1	30 to 34 yrs - Mal	e)	
1	4.73m	Jeff	Zweck	Police	South Australia
Track &	& Field - Lo	ong Jump (O1	35 to 39 yrs - Fem	ale	
1	4.10m	Wendy	Booth	Police	South Australia
2	2.96m	Diane	Smith	Police	Western Australia
3	2.94m	Ingrid	Lewis	Police	New South Wales
Track &	& Field - Lo	ong Jump (O1	35 to 39 yrs - Mal	<b>e</b> )	
1	4.82m	Geoff	Corbett	Police	South Australia
2	4.74m	lan	Tanner	Environment / Resources / Primary Industries / Par	South Australia
3	4.13m	Shaurya Bikram	Shah	Police	South Australia
Track &	& Field - Lo	ong Jump (O1	40 to 44 yrs - Fem	ale)	
1	4.05m	Ann	Heitman	Police	Western Australia
2	3.42m	Marie	Snook	Police	South Australia
3	2.31 m	Sonia	Mangelsen	Police	South Australia
Track &	& Field - Lo	ong Jump (O1	40 to 44 yrs - Mal	e)	
1	5.06	Andrew	Endall	Australian Federal Police	Australian Capital Territory
2	4.13	Martyn	Clancy-lowe	Police	Western Australia
2	4.13	Dean	Bertram	Police	Victoria
3	4.06m	Craig Anthony	Calder	Police	Western Australia
Track &	& Field - Lo		45 to 49 yrs - Mal	e)	
1	4.04m	David	Wilkins	Police	Victoria
2	3.62m	Geoffrey	Luscombe	Police	New South Wales
Track &	& Field - Lo	ong Jump (O1	50 to 54 yrs - Mal	e)	
1	4.39m	Kevin	Smith	Police	Tasmania

Position	Distance	First Name	Last Name	Service Agency	Competing For				
Track &	Track & Field - Long Jump (O1 55 to 59 yrs - Male)								
1	4.05m	Warren	Gilbert	Police	Victoria				
2	3.60m	Garrie	Watt	Police	New South Wales				

Track & Field - Long Jump (O1 Over 65 yrs - Male)							
1	3.71m	Peter (john)	Berry	Defence Personnel ( Military Police / Fire)	New South Wales		
2	2.66m	Robert	Soulsby	Fire	Victoria		

Track & Field - Shot Put (P1 18 to 29 yrs - Female)							
1	9.00m	Erin	Forrest	Sherriff Officers	Victoria		
2	<i>7</i> .68m	Emma	Small	Police	Western Australia		
3	7.46m	Alison	Spong	Country Fire Service	New South Wales		

Track & Field - Shot Put (P1 18 to 29 yrs - Male)							
1	10.74m	Douglas	Djurica	Australian Federal Police	Victoria		
2	7.42m	Paul	Edwards	Fire	South Australia		

Track & Field - Shot Put (P1 30 to 34 yrs - Male)						
1	7.08m	Jeff	Zweck	Police	South Australia	

Track & Field - Shot Put (P1 35 to 39 yrs - Female)							
1	6.58m	Wendy	Booth	Police	South Australia		
2	6.14m	Diane	Smith	Police	Western Australia		

Track & Field - Shot Put (P1 35 to 39 yrs - Male)							
1	12.01 m	Adrian	Craft	Australian Federal Police	Australian Capital Territory		
2	10.04m	Paul	Radden	Fire	New Zealand		
3	9.68m	lan	Tanner	Environment / Resources / Primary Industries / Par	South Australia		

Track & Field - Shot Put (P1 40 to 44 yrs - Female)							
1	8.04m	Sonia	Mangelsen	Police	South Australia		
2	7.03m	Alice	Cockram	Police	Western Australia		
3	6.92m	Ann	Heitman	Police	Western Australia		

Track & Field						
Position	Distance	First Name	Last Name	Service Agency	Competing For	
Track &	Field - Sh	not Put (P1 40	to 44 yrs - Male)			
1	13.52m	Grant	Edwards	Australian Federal Police	Australian Capital Territory	
2	7.13m	Dean	Bertram	Police	Victoria	
		/				
Track &	Field - Sh	not Put (P1 45	to 49 yrs - Male)			
1	<i>7</i> .27m	Geoffrey	Luscombe	Police	New South Wales	
2	7.23m	Greg	Webb	Police	Western Australia	
3	6.95m	David	Wilkins	Police	Victoria	
Track &	Field - Sh	not Put (P1 50	to 54 yrs - Male)			
1	10.2m	Andrew Nick	Diblasio	Fire	South Australia	
2	9.35m	Kevin	Smith	Police	Tasmania	
3	9.99m	Neil	Sando	Police	South Australia	
Track &	Field - Sh	not Put (P1 55	to 59 yrs - Male)			
1	<i>7</i> .95m	Warren	Gilbert	Police	Victoria	
2	<i>7.7</i> 4m	Garrie	Watt	Police	New South Wales	
				_		
Track &	Field - Sh	not Put (P1 60	to 64 yrs - Male)			
1	9.99m	Charles	Palframan	Corrections Service Officers	South Australia	
Track &	Field - Sh	not Put (P1 Ov	er 65 yrs - Female)			
1	5.84m	Valma Doreen	Walsh	Police	Victoria	

Track & Field - Shot Put (P1 Over 65 yrs - Male)						
1	7.81 m	Jim	Litchfield	Corrections Service Officers	South Australia	
2	5.97m	Robert	Soulsby	Fire	Victoria	

Track & Field - Triple Jump (Q1 18 to 29 yrs - Female)								
1	10.53m	Alison	Spong	Country Fire Service	New South Wales			
2	8.53m	Emma	Small	Police	Western Australia			
Track & Field - Triple Jump (Q1 18 to 29 yrs - Male)								
1	9.7m		Edwards	Fire	South Australia			

			Irack & Fi	eid	
sition	Distance	First Name	Last Name	Service Agency	Competing For
ack &	Field - Tr	iple Jump (G	1 30 to 34 yrs -	Male)	
1	9.49m	Jeff	Zweck	Police	South Australia
				_	
ack &	Field - Tr	iple Jump (G	11 35 to 39 yrs -	Female)	_
1	9.08m	Wendy	Booth	Police	South Australia
ack &	Field - Tr	iple Jump (G	1 35 to 39 yrs -	Male)	
1	9.66m	lan	Tanner	Environment / Resources / Primary Industries / Par	South Australia
2	9.32m	Geoff	Corbett	Police	South Australia
3	7.13m	Paul	Radden	Fire	New Zealand
ack &	Field - Tr	iple Jump (G	1 40 to 44 yrs -	Female)	
1	8.06m	Ann	Heitman	Police	Western Australia
2	4.44m	Sonia	Mangelsen	Police	South Australia
ack &	Field - Tr	iple Jump (G Andrew	11 40 to 44 yrs -	Male)  Australian Federal Police	Australian Capito
2	10.84m	Neville	Graham	Police	New South Wale
3	10.47m	Martin	Campbell	Police	Western Australia
ack &	Field - Tr	iple Jump (G	1 45 to 49 yrs -	Male)	
1	8.73m	Adam	Romanowski	Police	South Australia
ack &	Field - Tr	iple Jump (G	11 55 to 59 yrs -	Male)	
1	8.19m	Warren	Gilbert	Police	Victoria
2	7.57m	Garrie	Watt	Police	New South Wale
ack &	Field - Tr	iple Jump (G	1 Over 65 yrs - 1	Male)	
1	7.46m	Peter (john)	Berry	Defence Personnel (Military Police / Fire)	New South Wale
2	5.53m	Robert	Soulsby	Fire	Victoria
sition	Time	Team No	ame	Service Agency C	ompeting For

Position	Time	Team Name	Service Agency	Competing For
Track &	Field - 4 x 10	00m Relay (R1 70 to 119	yrs - Male)	
1	1.01.90	SA GREATS	Police	South Australia

Position	Time	Team Name	Service Agency	Competing For
Track & I	Field - 4 x	100m Relay (R1 120	to 159 yrs - Male)	
1	47.38	victoria A	Fire	Victoria
Track & I	Field - 4 x	100m Relay (R1 160	to 199 yrs - Male)	
1	48.4	corbshah	Police	South Australia
Track & I	Field - 4 x	100m Relay (R1 Ove	r 200 yrs - Male)	
1	57.48	new south wales A	Police	New South Wales
Track & I	Field - 4 x	100m Relay (R1 120	to 159 yrs - Mixed)	
1	53.22	South Aust Q	Police	South Australia
2	55	Western Aust P	Police	Western Australia
Track & I	Field - 4 x 2	200 Metres Relay (S	1 70 to 119 yrs - Female	
1	22.14.12	SA GREATS1	Police	South Australia
Track & I	Field - 4 x 2	200 Metres Relay (S	1 70 to 119 yrs - Male)	
1	11.43.18	Murzweckhilligan	Police	South Australia
Track & I	Field - 4 x 2	200 Metres Relay (S	1 120 to 159 yrs - Male	)
1	1.43.10	Chanwin	Fire	South Australia
Track & I	Field - 4 x 2	200 Metres Relay (S	1 160 to 199 yrs - Male	)
1	1.52.18	Hillsand	Police	South Australia
Track & I	Field - 4 x 2	200 Metres Relay (S	1 Over 200 yrs - Male)	
1	2.03.54	Polwar	Police	New South Wales
Track & I	Field - 4 x 2	200 Metres Relay (S	1 120 to 159 yrs - Mixe	d)
1	1.51.32	New South Wales	Police	New South Wales
2	2.02.59	Western Aust	Police	Western Australia
Track & I	Field - 4 x 2	200 Metres Relay (S	1 Over 200 yrs - Mixed	)
1	1.55.66	Vic/SA	Police	Victoria/South Australia
Track & I	Field - Swe	dish Relay (U1 120 t	o 159 yrs - Mixed)	
1	5.22.27	Heitman2	Police	Western Australia
Track & I	Field - Swe	dish Relay (U1 Over	200 yrs - Mixed)	
1	4.43.72	New South Wales B	Police	New South Wales

Position	Time	Team Name	Service Agency	Competing For
Track & I	ield - Swedi	ish Relay (U1 70 to 119 yrs	: - Male)	
1	4.32.68	The Pacemakers	Police	South Australia
Track 9. I	iold - Swodi	ish Relay (U1 120 to 159 y	rs - Fomalo)	
irack & i	iela - Sweal	ish kelay (OT 120 10 139 y	rs - remaie)	
1	5.19.76	SA Greats	Police	South Australia
Track & F	ield - Swedi	ish Relay (U1 Over 200 yr:	: - Male)	
Hack & I	icia - Sweal	isii kelay (o'i ovel 200 yi	o - Maie	
1	4.53.14	Polwar	Police	New South Wales
2	5.17.34	SAFECOM	Emergency Services	South Australia

### Triathlon

Stephens Baker Hartman  B to 29 yrs - Male Moore	Police Police Ambulance	South Australia South Australia South Australia
Baker Hartman  B to 29 yrs - Male	Police Ambulance	South Australia
Hartman  8 to 29 yrs - Male	Ambulance	
8 to 29 yrs - Male	•)	South Australia
Moore	Eiro	
	Tile	South Australia
Schroeder	Police	South Australia
0 to 34 yrs - Femo	ale)	
Carr	Police	Western Australia
_	-	-
0 to 34 yrs - Male	<del>.</del> )	
Stephens	Police	South Australia
Hollins	Police	New South Wales
Butcher	Police	Western Australia
	Carr  O to 34 yrs - Male Stephens Hollins	O to 34 yrs - Male)  Stephens Police  Hollins Police

Shipton

Ambulance

Victoria

1.25.24 Lyndall

Position	Time	First Name	Last Name	Service Agency	Competing For
Triathlon - Individual (A1 35 to 39 yrs - Male)					
1	1.11.37	Scott James	Reid	Police	Queensland

Triathlon - Individual (A1 40 to 44 yrs - Male)					
1	1.12.19	John	Graham	Ambulance	South Australia
2	1.14.04	Andrew	Fortington	Police	South Australia
3	1.14.32	John	Deering	CFS / CFA	Victoria

Triathlon - Individual (A1 45 to 49 yrs - Male)						
1	1.08.19	Michael	Varker	Australian Federal Police	Victoria	
2	1.11.03	David	Mooney	Police	Victoria	

Triathlon - Individual (A1 50 to 54 yrs - Male)					
1	1.17.47	Jim	Prendergast	Police	New South Wales
2	1.18.02	Gerardus (gerry)	Verdoorn	CFS / CFA	Victoria
3	1.25.14	Peter	Arthurson	Fire	South Australia

Triathlon - Individual (A1 60 to 64 yrs - Male)					
1	1.24.32	William John	Gayther	Police	Victoria

Position	Time	Team Name	Service Agency	Competing For
Triathlon -	Team (B1 C	Open - Mixed)		
1	1:05:04	S.R.Specialists	Police	Victoria
2	1.14.15	Aviation 1	Fire	South Australia
3	1.15.54	Airport Firies	Fire	South Australia

## Tug Of War

Position	Team Name	Service Agency	Competing For
Tug Of War	- Lightweight (A1 Ope	en - Female)	
1	Etter1	Police	Western Australia
2	Phoenix	Australian Federal Police	Australian Capital Territory
3	SAAS	Ambulance	South Australia

Tug Of War - Catchweight (B1 Open - Female)					
1	Gropers	Police	Western Australia		
2	Phoenix	Australian Federal Police	Australian Capital Territory		

Tug Of War - Catchweight (B1 Open - Male)					
1	AFP	Australian Federal Police	Australian Capital Territory		
2	SAPOL Star Force	Police	South Australia		

## Volleyball - Beach

Position	Team Name	Service Agency	Competing For
Volleyball - Beac	h - 4 a side (A1 Open - Mix	red)	
1	Hornets	Sherriff Officers	New South Wales
2	SA Police	Police	South Australia
3	Coopers	Police	South Australia

Volleyball - Beach - Pairs (A2 18 to 39 yrs - Female)			
1	Sandy Bums	Police	South Australia
2	Hornets	Police	South Australia

Volleyball - Beach - Pairs (A2 18 to 39 yrs - Male)			
1	Sandy Cracks	Police	South Australia
2	Dodge Tides	Police	South Australia
3	QLD Corrections 2	Corrections Service Officers	Queensland


Volleyball - Beach - Pairs (A2 Over 40 yrs - Male)			
1	SA Police	Police	South Australia
2	West 1	Police	Western Australia
3	Ring-Ins	Fire	Queensland

## Volleyball - Indoor

Position	Team Name	Service Agency	Competing For
Volleyball - Indo	or - Volleyball - Indoor (A1	Open - Mixed)	
1	Shrikes 2	Police	South Australia
2	Shrikes B	Police	South Australia







# Angling

#### Open

**Gold** Dave Stone

Silver Gordon Baker

**Bronze** Graham Thwaites and Dave Andrews

# Aquathon

#### Men 18-29

Gold Shanon Barnett

Silver Jesse McCoullaugh

#### Men 30 - 39

Gold Brook Armishaw

Silver Peter Middlemiss

**Bronze** Benjamin Lucas

#### Men 40 - 49

Gold Colin Wright

#### Men 50 - 59

Gold Philip Clews

Silver Brendan Ryan

#### Women 40 – 49

Gold Deidre Lack

#### **Teams**

Gold Monique Bland and Erin Carr

## Basketball

#### Men's Open

**Gold** Running Rebels

Silver S.A. Ambo

**Bronze** Auckland

#### **Masters**

**Gold** Rebels

## Beach Volleyball

#### Mixed 4's

**Gold** SPARTANS

Silver WA SANDGROPERS

Bronze VANT

4th SCORCHERS

5th CUSTOMS

6th NSW POLICE 1

7th NSW POLICE 2

## Cricket T20

#### Open

**Gold** Wellington Police

**Silver** Auckland Police

**Bronze** Canterbury Police

#### **Trans - Tasman Clash**

Winner New Zealand

# Cycling - Hill Climb

Men 30-39		
Gold	Kane McCollum	9:48:06
Silver	Ryan Blair	10:30:37
Men 4	10-49	
Gold	Rod Carpinter	10:25:96
Silver	Vaughan Smith	10:58:53
Bronze	Dave Glossop	10:59:59
Men 50-59		
Gold	Marco Renall	11:15:72
Silver	Richie Williams	12:07:60
Bronze	John Bowditch	12:45:33
Women 30-39		
Gold	Hannah Latta	13:14:48
Silver	Jo Ryder	14:16:25
Bronze	Paula Morice	14:35:63
Women 50-59		
Gold	Lynette Stacker	15:43:45

Cycling -	Road	Race
-----------	------	------

Men (80km) 18-29		
Gold	Dan Waluszewski	2:00:57
Silver	Brad Chandler	2:01:00
Bronze	Russell Fairbrass	2:10:19

Men (80km) 30-39			
Gold	Kane McCollum	2:00:58	
Silver	Ryan Blair	2:00:59	
Bronze	lan Haywood	2:10.22	
Men (	80km) 40-49		
Gold	George Westerman	2:00:58	
Silver	Rod Carpenter	2:00:59	
Bronze	Vaughan Smith	2:00:59	
Men (	80km) 50-59		
Gold	Bill Van Woerkam	2:01:03	
Silver	Richie Williams	2:10:22	
Bronze	Marco Renall	2:10:29	
Men (	80km) 60+		
Gold	2:10:29	2:40:22	
Wome	en (80km) 18-29		
Gold	Kim Eastman	2:35:52	
Wome	en (80km) 30-39		
Gold	Hannah Latta	2:12.22	
Silver	Joanna Ryder	2:22:08	
Bronze	Paula Morris	2:27:34	
Women (80km) 40-49			
Gold	Karen Chambers	2:22:17	
Women (80km) 50-59			
Gold	Jo Holden	2:22:11	
Silver	Lynette Stacker	2:40:22	

# Cycling - Time Trial Darts

Men 1	18-29		Men's	Singles
Gold	Dan Waluszewski	34:42	Gold	Olly Outtrim
Men 3	80-39		Silver	Rod Reid
Gold	Kane McCollum	36:55	Bronze	Allister Maso
Silver	Ian Hayward	38:18	Bronze	Preston Esqu
Bronze	Reuben Boniface	51:53	Wome	en's Singles
Men 4	10-49		Gold	Sandra Luxto
Gold	Tony Brownrigg	37:20	Silver	Jude Gray
Silver	Dave Glossop	37:33	Bronze	Gina Atkinsor
Bronze	Jason Kaul	38:17	Pairs	
Men 5	<b>60-59</b>		Gold	Olly Outrim 8
Gold	Richie Williams	39:37	Silver	Shane Gadine
Silver	Richard Grant	40:10	Bronze	Samara Hyne
Bronze	John Bowditch	40:33		
Men 6	60+			
Gold	Graeme Eaton	52.08		

on

uilant

## S

on

& Rod Reid

et & Alan Eastwood

es & Hamiora Te Aramakutu

## Duathlon

## Golf

Men 30-39				
Gold	Brook Armishaw	1:01:00		
Men 4	10-49			
Gold	Russell Johnson	1:15:37		
Wome	en 18-29			
Gold	Kylie Fayen	1:17:47		
Wome	Women 40-49			
Gold	Jenni Kearins	1:25:09		
Teams mixed				
Gold	Sarah Parker, Dan Waluszewski	1:01:48		
Silver	Paul and Anjali	1:15.38		
Bronze	Dean and Rachel Chandler	1:21.15		

Seniors A Grade Day 1				
Gold	Karl Williams	43		
Silver	Anaru Biddle	39		
Bronze	Ben Afitu	39		
Intern	nediate Day 1			
Gold	Dean Pearce	43		
Silver	Wayne Robinson	40		
Bronze	John Tawhara			
Junior	rs Day 1			
Gold	Jimmy McCowan	49		
Silver	Stuart MacIntyre	43		
Bronze	Horst Maczuga	43		
Women Day 1				
Gold	Kerry French	38		
Silver	Lisa Marie Ireland	38		
Bronze	Norelle Smith	36		
Senio	rs A Grade Day 2			
Gold	Ben Afitu	35		
Silver	Greg Dawes	35		
Bronze	Warren Hughes	34		
Intermediate Day 2				
Gold	Edin Gorre	40		
Silver	Tim Dredge	38		
Bronze	Barry Kirkwood	36		

# Golf cont.

Juniors Day 2				
Gold	Martin Jillings	40		
Silver	John Haddon	39		
Bronze	Sean Hibberd	37		
Wome	en Day 2			
Gold	Kerry French	39		
Silver	Kate Smith	33		
Bronze	Shelley Terrill	32		
Senio	rs A Grade Day 3			
Gold	Steven Cooper	37		
Silver	Aaron Wynyard	37		
Bronze	Mike Ledger	37		
Intern	nediate Day 3			
Gold	Ash Johnstone	42		
Silver	Barry Kirkwood	41		
Bronze	David Eddington	38		
Junio	rs Day 3			
Gold	Martin Jillings	41		
Silver	Mike Langdon	37		
Bronze	Michael Bolton	36		
Wome	en Day 3			
Gold	Shelley Terrill	42		
Silver	Lisa Marie Ireland	37		
Bronze	Faye Bird	37		
Seniors A Grade Day 4				
Gold	Ben Afitu	40		
Silver	Karl Williams	37		
Bronze	Grayson Joines	37		

Intermediate Day 4				
Gold	Gordon Beattie	45		
Silver	Barry Kirkwood	42		
Bronze	William Jones	40		
Junior	s Day 4			
Gold	Martin Jillings	40		
Silver	Mark Donnelly	40		
Bronze	William Lathrope	38		
Wome	en Day 4			
Gold	Lisa Marie Ireland	38		
Silver	Fay Bird	37		
Bronze	Tracy Keonn	37		
<b>72</b> Ho	le Senior - Gross			
Gold	Bruce Miller	302		
Silver	Ben Afitu	310		
Bronze	Clinton Codyre/Karl William	ns		
<b>72</b> Ho	le Intermediate - Gross			
Gold	Bruce Miller	338		
Silver	Ash Johnstone	339		
Bronze	David Eddington	339		
<b>72</b> Ho	le Junior - Gross			
Gold	Sean Hibberd	363		
Silver	Martin Jillings	376		
Bronze	Michael Bolton	377		
72 Hole Women - Gross				
Gold	Lisa Marie Ireland	325		
Silver	Fay Bird	360		
Bronze	Narelle Smith	386		



### Mixed

Gold AFP Mixed

Silver NSW Firies

Bronze Queensland Police

#### Men

Gold AFP Men.

**Silver** North and a Few Southern Men.

Bronze Queensland Police

#### Women

Gold AFP Women

Silver NZ Women

# Indoor Rowing

18 - 29 (Open) Female			
Gold	Nerissa Coleman	4.11.9	
Silver	Kristie Pracy	4.29.0	
Bronze	Sam Alborn	4.37.0	
18 - 29 (Open) Male			
Gold	Logan Dickie	3.14.8	
Silver	Ed Love	3.24.1	
Bronze	Steve Kang	3.25.0	
4th	Tim Drobiszwski	4.26.2	

30 - 3	4 Female		
Gold	Erin Carr	3.53.0	
Silver	Narelle Clancy	4.15.1	
Bronze	Megan Daley	4.29.6	
4th	Cath Donney	4.51.0	
30 - 34	4 Male		
Gold	Benjamin Lucas	3.10.8	
Silver	Stuart Davis	3.28.6	
Bronze	Ben Willshaw	3.38.7	
35 - 39	9 Female		
Gold	Wendy Bennett	5.02.4	
35 - 39	9 Male		
Gold	David Burgess	3.10.3	
Silver	Craig Wallace	3.13.5	
40 - 44	4 Female		
Gold	Pam Reynolds	4.10.1	
Silver	Rosalie Hardy	4.14.7	
40 - 44	4 Male		
Gold	Lincoln Sycamore	3.16.0	
Silver	Peter Geale	3.27.8	
Bronze	Bailey Anthony	3.54.9	
45 - 49	9 Female		
Gold	Suzan Andrews	3.50.8	
Silver	Leslie Ridgeway	5.00.9	
45 - 49 Male			
Gold	Gregory Lexmond	3.04.7	
Silver	Dean Oswald	3.05.0	
Bronze	John Janovsky	4.41.6	

# Indoor Rowing

## Cont.

50 - 54	50 - 54 Female			
Gold	Lynette Stacker	3.56.8		
Silver	Kaye Price	4.04.3		
50 - 54	4 Male			
Gold	Shane Sadler	3.10.3		
Silver	Stuart Goodhew	3.20.9		
Bronze	David Andrews	3.23.1		
4th	Dave Hooper	3.33.8		
5th	Brendan Ryan	3.49.0		
6th	Richard Montgomery	DNR		
55 - 59 Male				
Gold	Richard Grant	3.30.9		
Silver	Murray Hart	3.49.8		
Bronze	John Brookes	3.58.8		
60 - 6	9 Female			
Gold	Margaret Wright	4.57.1		
Silver	Ratana Huia	5.10.9		
60 - 69 Male				
Gold	Kahu Ratana	4.19.1		
70 + Male				
Gold	Alan Atkins	4.38.0		

## Lawn Bowls

#### **Pairs**

Gold Brendon Gibson and Bryan Gibson

Silver Bruce Henderson and Ron Scott

**Bronze** Robert Veale and Alan Galbraith

#### **Fours**

**Gold** Bruce Henderson, Ron Scott, Neil Martin,

Andrew George

Silver Brendon Gibson, Bryan Gibson, Alan Gal-

braith, Rob Veale

Bronze Michael Cartwright, Naki Nehemia, R

Knox, L George

# Longest Day

## **Open Men**

Gold Daniel Turner

Silver James Sharp

Bronze Sam Alborn

#### **Open Women**

**Gold** Kristy Anderson

**Silver** Stephanie Bradley

Bronze Sam Alborn

#### **Vet Men**

Gold Craig Wright

**Silver** Stuart Rawnsley

Bronze Rob Gold

#### **Vet Women**

Gold Paula Morice

## Mountain Bike

## Cross Country

Femal	Female 30-39				
Gold	Hannah Latta (4 Laps)	1.06.01			
Femal	e 40-49				
Gold	Karen chambers (1 Lap)	18.17			
Femal	le 50-59				
Gold	Jo Holden (3 Laps)	54.07			
Male	18-29				
Gold	Sam BRUCE (6 laps)	1.46.53			
Silver	Andred Saker (6 laps)	1.50.14			
Bronze	Karl Cattanach (5 laps)	1.44.17			
Male 30-39					
Gold	Darius Kubilius (5 laps)	1.19.15			
Silver	Kerry Tinworth (5 laps)	1.40.00			
Bronze	Dave Wills (5 laps)	1.40.53			
Male	40-49				
Gold	Tony Brownrigg (4 laps)	58.06			
Silver	Chris Sherwood (4 laps)	1.05.31			
Bronze	Laurie Howell (4 laps)	1.08.22			
4th	Mark Glentworth (4 laps)	1.20.39			
5th	Jay Bauman (4 laps)	1.40.05			
6th	Dermot Forde (3 laps)	1.00.52			

## Mountain Bike -

# Cross Country

## Cont.

Male 50-59			
Gold	Marco Renall (4 laps)	1.00.38	
Silver	Richard Williams (4 laps)	1.07.42	
Bronze	Paul MACKY (4 laps)	1.11.56	
4th	Lindsay Duncan (4 laps)	1.25.21	
5th	Dave HOOPER (4 laps)	1.42.32	
Male 60+			
Gold	Robin House (3 laps)	56.38	

#### **B** Grade

Gold Manflu

Silver Team Sierra

**Bronze** WA Woodies

4th Panthers 1

**5th** Fridgettes

6th NSW Police

#### **C** Grade

**Gold** Five-O Slusheez

Silver Gizzy Gals

**Bronze** Wellington 1

#### **Mixed Grade**

Gold WA Woodies

Silver MAF

Bronze Team Zulu

## Netball

#### A Grade

**Gold** BOP Police Netball

Silver Aces

**Bronze** VPNC

**4th** Ice

5th NZ Corrections

6th Panthers 2

## Road Race 10km

Male	18-29		
Gold	Jesse McCoullough	40:02	
Silver	Mark Pettigrew	44:08	
Bronze	Sharne McGarvey	54:19	
4th	Benjamin Wilson	1:01:10	
Male	30-34		
Gold	Brook Armishaw	36:01	
Male 3	35-39		
Gold	Stuart McLean	46:00	
Male 4	<b>40-44</b>		
Gold	Ting Tony	44:18	
Silver	Mark Lawton	57:10	
Male	45-49		
Gold	Russell Johnson	42:56	
Silver	Stuart Mills	50:44	
Male !	50-54		
Gold	Graeme Burr	40:18	
Silver	David Barber	43:10	
Bronze	Brendan Ryan	47:50	
4th	Grant Nicholls	47:57	
Male	55-59		
Gold	Ash Johnstone	46:59	
Silver	Lindsay Duncan	49:02	
Male 60+			
Gold	Tim Masters	45:13	
Silver	John Irvine	50:00	
Bronze	Alan Atkins	1:08:44	

Female 18-29			
Gold	Abbey Stooke	49:01	
Silver	Bridgette Strid	50:10	
Bronze	Tess Davison	54:35	
Female 30-34			
Gold	Claire Adkins	39:48	
Silver	Anna Spence	44:29	
Bronze	Madeleine Bargh	47:36	
Female 35-39			
Gold	Deidre Deacy	45:15	
Female 40-44			
Gold	Louise Cook	47:06	



### **Open**

**Gold** Legends

Silver MPES

**Bronze** Christchurch

## Shooting - Large Bore

### **Short Ranges Target Class A Grade**

Gold Les Williams

## **Short Ranges Target Class B Grade**

**Gold** Ray Vine

### **Short Ranges Target Class C Grade**

**Gold** Kevin Moen

## **Short Ranges FTR Class**

**Gold** Stephen Smithson

**Silver** Jon Wilkins

## **Long Ranges Target Class A Grade**

**Gold** Les Williams

### **Long Ranges Target Class B Grade**

**Gold** Ray Vine

## **Long Ranges Target Class C Grade**

Gold Kevin Moen

## **Long Ranges FTR Class**

Gold Jon Wilkins

**Silver** Stephen Smithson

## **Grand Aggregate Target Class A**

Gold Les Williams 277.15

## **Grand Aggregate Target Class B**

Gold Ray Vine 289.22

## **Grand Aggregate Target Class C**

Gold Kevin Moen 244.9

## **Grand Aggregate FTR Class**

Gold Jon Wilkins 318

Silver Stephen Smithson 293



#### **Service Pistol Men**

Gold Trevor Gordon

Silver Mark Bush

**Bronze** Sheng Wong

#### **Service Pistol Women**

**Gold** Kelly Povey

**Silver** Catherine Stanley

**Bronze** Kristine Sturdy

## **IPSC Handgun Revolver (standard)**

Gold Trevor Gordon

### **IPSC** handgun production super senior

Gold Jim Gauldie

## **IPSC** handgun production senior

Gold Andy Dow

Silver Craig Ross

## **IPSC handgun production Women**

**Gold** Kelly Povey

**Silver** Catherine Stanley

**Bronze** Kristine Sturdy

## **IPSC handgun production Overall**

Gold Sheng Wong

Silver Mark Kissun

**Bronze** Cyrus Robinson

## IPSC handgun standard super senior

**Gold** Bill Halley

Silver Robert Pierce

**Bronze** Wally Cole

### **IPSC** handgun senior

Gold Mark Bush

Silver Bruce Cole

Bronze Victor Ivanov

### **IPSC** handgun overall

Gold Dean Albiston

Silver Mark Bush

Bronze Bill Halley

## **IPSC** handgun open

Gold Mike Coles

## Shooting - Trap Soccer



Event 1 Skeet

**Gold** Ron Greatorex

Silver Barry Greenall

Bronze Peter Boyd

Event 2, Trap Single Barrel. A Grade

Bronze Tu Maaka

Event 3, Trap Double Barrel. B Grade

Bronze Randal Tikitiki

Event 4, Trap Point Score. A Grade

Bronze Tu Maaka

Event 4, Trap Point Score. C Grade

**Bronze** Dave Pitkethley

Event 5, Trap Handicap by Distance.

Gold Ron Greatorex 18m

**Silver** Dave Pitkethley 15m

Bronze Tu Maaka 19m

Event 6 Trap Triples. A Grade

Gold Hamish Wilson

Silver Tu Maaka

Event 6 Trap Triples. B Grade

**Silver** Silver Barry Greenall

Event 7 Sporting 5 stand.

Gold Barry Greenall & Ron Greatorex

Bronze Hamish Wilson

### Men's Open

Gold NSW Eagles

Silver SAPOL

Bronze Victoria

#### Men's 35 +

Gold Victoria Police

Silver Queensland White

Bronze FRNSW

#### Women's

**Gold** NSW Police Women's Soccer Eagles

Silver Police Women's Soccer (NZ)

Bronze WA Ladies' Soccer



Mixed Slow-pitch

Gold PACs

Silver NSW Police

Bronze SA Nomads

Fast-pitch

Gold PACs

Silver Aussie All Stars

## Squash

## Men's Open

**Gold** Paul Tinkner

Silver Trevor Scorer

## Women's B/C

**Gold** Katrina Smith

Silver Anna Spence

## Men's B/C

**Gold** Mark Pettigrew

**Silver** Tony Murray

**Bronze** Anton Gregory

### Men's D/E

**Gold** Karaha Pene Te Hira

Silver Robert Rutene

**Bronze** Geordie Fisher

#### Women's Masters

**Gold** Erin Hurley

Silver Shelley Richardson

#### Men's Masters

**Gold** Barry McKay

Silver Geordie Fisher

**Bronze** John Watkins

## Stair Race

Normal gear male 18-29			
Gold	Matt Fistonish	2.54	
Silver	Luke Van Glabbeek	4.19	
Bronze	Edward Love	4.39	
Normal g	gear male 30-39		
Gold	Glen Thurston	2.25	
Silver	Cyris Robbinson	2.51	
Bronze	Andrew Compton	3.16	
Normal g	gear male 40-49		
Gold	Tony Scott	3.40	
Silver	Buzz Russell	3.44	
Bronze	Phil Glen	3.51	
Normal gear male 50-59			
Gold	Akapito Wongpown	2.53	
Silver	Murray Hart	3.10	
Bronze	Stewart Goodhew	3.23	
Normal g	gear male 60+		
Gold	Edward Freeman	5.23	
Fire-fight	ter full gear male 18-29		
Gold	Matt Fistonich	3.47	
Silver	Jimmy Connolly	4.02	
Bronze	Luke Van Glabbeek	4.19	
Fire-fight	er full gear male 30-39		
Gold	Glen Thurston	3.40	
Silver	Craig Smith	6.49	

Fire-fighter full gear male 40-49			
Gold	Donald Kerr	4.51	
Silver	Buzz Russell	5.04	
Bronze	Tim Rees	5.16	
Fire-fight	er full gear male 50-59		
Gold	Stewart Goodhew	4.59	
Silver	Tom Reid	5.07	
Bronze	Peter George	5.40	
Normal g	ear female 18-29		
Gold	Maree Ryan	3.49	
Silver	Jackie Leary	4.00	
Bronze	Bridget Strid	4.24	
Normal gear female 30-39			
Gold	Monique Bland	3.35	
Normal g	gear female 40-49		
Gold	Karen Ellis	4.07	
Silver	Sue Andrews	4.32	
Fire-fighter full gear female 18-29			
Gold	Maree Ryan	5.36	
Silver	Jackie Leary	6.08	
Bronze	Bridget Strid	6.42	

## Swimming -Open Water

Men 18-29			
Gold	Seda Clayton Greene	24:32	
Silver	Shanon Barnett	24:50	
Bronze	Jeff Aukuso	25:17	
Men 30-3	39		
Gold	Sam Coleman	27:30	
Silver	Benjamin Lucas	29:34	
Bronze	Marty Setree	29:35	
Men 40-4	19		
Gold	Todd Utteridge	25:12	
Silver	Neil Baker	30:27	
Bronze	Graham Hill	34:22	
Men 50-59			
Gold	Philip Clews	25:22	
Silver	Kenneth Murphy	26:07	
Bronze	Richard Grant	29:39	
Women 3	30-39		
Gold	Erin Carr	29:25	
Silver	Wendy Faulkner	32:11	
Women 40-49			
Gold	Deidre Lack	26:25	
Silver	Andrea Mather	29:33	
Bronze	Sue Gregory	32:39	

Swimming - Pool	Swim	ming	- P00	
-----------------	------	------	-------	--

0 11			Gold	Steph
50 m fr	eestyle Male		Silver	Nigel
18-29				
Gold	Jeff Aukuso	25.89		
Silver	Lillian Lathrupe	31.44	50 m fre	estyle
30-34			30-34	
Gold	Benjamin Lucas	30.72	Gold	Abbe
Silver	Stuart Davis	37.94	30-34	
35-39			Gold	Erin C
Gold	Kieran Garbutt	28.50	Silver	Wend
Silver	Marty Settree	30.03	35-39	
40-44			Gold	Toni F
Gold	David Jones	27.34	Silver	Collee
Silver	David Jones	31.07	40-44	
Bronze	Pierre Westerveld	43.26	Gold	Cathe
45-49			Silver	Deidr
Gold	Robert Reid	30.73	Bronze	Sharn
Silver	Dean Chandler	34.47	4th	Shelle
Bronze	Adrian Keltie	36.86	45-49	
50-54			Gold	Gail Jo
Gold	Gary Ballard	31.82	Silver	Trace
55-59			Bronze	Leigh
Gold	Philip Clews	1.06.54	55-59	
Silver	Richard Grant	1.15.59	Gold	Roslyı
Bronze	Chris Payne	36.93	60-64	·
60-64			Gold	Robyr
Gold	John McComb	1.19.98		-
Silver	John Scannell	34.90		

64-69		
Gold	Stephen Mathews	39.56
Silver	Nigel Bishop	39.80
50 m fre	eestyle Female	
30-34		
Gold	Abbey Stooke	31.50
30-34		
Gold	Erin Carr	32.85
Silver	Wendy Faulkner	33.23
35-39		
Gold	Toni Fuller	32.31
Silver	Colleen Sheridan	33.46
40-44		
Gold	Catherine Poole	35.30
Silver	Deidre Lack	35.66
Bronze	Sharnie Digby	45.55
4th	Shelley Richardson	46.28
45-49		
Gold	Gail Jonson	34.08
Silver	Tracey Thompson	44.14
Bronze	Leigh Candy	48.83
55-59		
Gold	Roslyn Keys	50.78
60-64		
Gold	Robyn Payne	46.12

### 100 m freestyle Male

	•	
18-29		
Gold	Jeff Aukuso	1.00.66
Silver	Lillian Lathrupe	1.15.80
30-34		
Gold	Benjamin Lucas	1.08.49
Silver	Stuart Davis	1.37.65
35-39		
Gold	Kieran Garbutt	1.01.99
Silver	Marty Settree	1.04.98
Bronze	Daniel Gething	1.09.55
40-44		
Gold	David Jones	1.01.49
Silver	Todd Utteridge	1.04.54
Bronze	Graham Hill	1.11.99
45-49		
Gold	Robert Reid	1.08.82
50-54		
Gold	Gary Ballard	1.13.43
55-59		
Gold	Philip Clews	1.06.54
Silver	Richard Grant	1.15.59
60-64		
Gold	John McComb	1.19.98
64-69		
Gold	Stephen Mathews	1.39.98

### 100 m freestyle Female

30-34		
Gold	Erin Carr	1.16.68
35-39		
Gold	Toni Fuller	1.13.76
Silver	Colleen Sheridan	1.17.12
40-44		
Gold	Deidre Lack	1.16.45
Silver	Shelley Richardson	1.50.84
Bronze	Sharnie Digby	1.53.23
45-49		
Gold	Gail Jonson	1.12.84
Silver	Tracey Thompson	1.45.45
Bronze	Leigh Candy	1.51.55
60-64		
Gold	Robyn Payne	1:43.71

### 200m freestyle Male

	•	
18-29		
Gold	Seda Clayton-Greene	2:15.85
Silver	Jeff Aukuso	2:19.42
30-34		
Gold	Benjamin Lucas	2:41.11
35-39		
Gold	Marty Settree	2:42.21
40-44		
Gold	Todd Utteridge	2:25.48
45-49		
Gold	Robert Reid	2:39.52
Silver	Dean Chandler	3:31.03
50-54		
Gold	Kenneth Murphy	2:53.98
55-59		
Gold	Philip Clews	2:35.76
Silver	Richard Grant	2:58.16

#### 200m freestyle Female

30-34		
Gold	Erin Carr	2:55.28
35-39		
Gold	Toni Fuller	2:55.56
Silver	Colleen Sheridan	3:15.10
Bronze	Rachel Chandler	3:15.10
40-44		
Gold	Deidre Lack	2:48.52
Silver	Catherine Poole	2:53.90
Bronze	Sharnie Digby	4:12.29
45-49		
Gold	Gail Jonson	2:42.44
Silver	Leigh Candy	3:59.46
60-64		
Gold	Robyn Payne	3:46.21

### 400m freestyle Male

30-34		
Gold	Benjamin Lucas	6:12.85
35-39		
Gold	Marty Settree	5:52.14
40-44		
Gold	Todd Utteridge	5:18.33
45-49		
Gold	Robert Reid	5:40.04
50-54		
Gold	Kenneth Murphy	6:17.88
55-59		
Gold	Philip Clews	5:30.51
Silver	Richard Grant	6:22.48

### 800m freestyle Male

18-29		
Gold	Jeff Aukuso	10:34.70
30-34		
Gold	Benjamin Lucas	11:57.30
40-44		
Gold	Todd Utteridge	11:18.17
45-49		
Gold	Robert Reid	11:50.79
50-54		
Gold	Kenneth Murphy	12:15.77
55-59		
Gold	Philip Clews	11:22.80

## 400m freestyle Female

30-34		
Gold	Erin Carr	6:05.59
40-44		
Gold	Deidre Lack	5:51.36
Silver	Catherine Poole	6:00.78
45-49		
Gold	Gail Jonson	5:38.62
60-64		
Gold	Robyn Payne	7:40.13

#### 50m backstroke Male

18-29		
Gold	Jeff Aukuso	34.57
Silver	William Lathrope	38.34
30-34		
Gold	Sam Coleman	38.64
Silver	Benjamin Lucas	44.18
Bronze	Stuart Davis	57.82
40-44		
Gold	Graham Hill	40.46
Silver	Pierre Westerveld	1:01.60
45-49		
Gold	Adrian Keltie	47.48
50-54		
Gold	Kenneth Murphy	39.21
Silver	Gary Ballard	46.07
55-59		
Gold	Philip Clewes	43.49
60-64		
Gold	John McCoomb	51.57
65-69		
Gold	Stephen Mathews	48.39
Silver	Nigel Bishop	58.42

#### 50m backstroke Female

18-29		
Gold	Abbey Stooke	37.41
30-34		
Gold	Erin Carr	40.35
35-39		
Gold	Toni Fuller	41.16
40-44		
Gold	Catherine Poole	42.16
Silver	Deidre Lack	44.57
Bronze	Sharnie Digby	1:06.34
45-49		
Gold	Gail Jonson	39.68
Silver	Tracey Thompson	50.55
Bronze	Leigh Candy	1:07.25
60-64		
Gold	Robyn Payne	53.09

#### 100m backstroke Male

100111 0	ackstione iviale	
18-29		
Gold	Jeff Aukuso	1:18.14
Silver	William Lathrope	1:35.79
30-34		
Gold	Sam Coleman	1:26.68
Silver	Benjamin Lucas	1:29.00
40-44		
Gold	Bruce Adams	1:49.41
50-54		
Gold	Kenneth Murphy	1:26.59
	ackstroke Female	
30-34		
Gold	Erin Carr	1:26.90
35-39		
Gold	Toni Fuller	1:33.45
40-44		
Gold	Catherine Poole	1:32.11
Silver	Deidre Lack	1:35.45
Bronze	1:35.45	2:26.37
45-49		
Gold	Gail Jonson	1:32.11
Gold Silver	Gail Jonson Tracy Thompson	1:32.11 1:58.49

#### 50m breaststroke Male

18-29		
Gold	William Lathrope	41.82
30-34		
Gold	Benjamin Lucas	45.79
Silver	Stuart Davis	55.67
40-44		
Gold	Graham Hill	44.06
45-49		
Gold	Adrian Keltie	50.37
55-59		
Gold	Chris Payne	42.08
60-64		
Gold	John McCoomb	55.58
65-69		
Gold	Nigel Bishop	59.37

#### 50m breaststroke Female

18-29		
Gold	Abbey Stooke	41.78
30-34		
Gold	Wendy Faulkner	43.79
35-39		
Gold	Toni Fuller	45.01
Silver	Rachel Tuck	47.16
40-44		
Gold	Catherine Poole	41.91
Silver	Sharnie Digby	1:09.49
45-49		
Gold	Gail Jonson	43.76
Silver	Andrea Mather	44.17
Bronze	Leigh Candy	53.25
60-64		
Gold	Robyn Payne	1:01.94

#### 100m breaststroke Female

30-34		
Gold	Wendy Faulkner	1:37.57
35-39		
Gold	Toni Fuller	1:37.57
40-44		
Gold	Catherine Poole	1:41.57
Silver	Sharnie Digby	2:43.84
45-49		
Gold	Gail Jonson	1:35.60
Silver	Andrea Mather	1:41.76
Bronze	Leigh Candy	2:07.30
60-64		
Gold	Robyn Payne	2:15.66

#### 100m breaststroke Male

18-29		
Gold	William Lathrope	1:40.52
30-34		
Gold	Benjamin Lucas	1:42.99
Silver	Stuart Davis	2:22.32
35-39		
Gold	Sean Ferris	1:57.82
55-59		
Gold	Chris Payne	1:41.26

50m bu	tterfly Male		50m bu	tterfly Female	
18-29			18-29		
Gold	Jeff Aukuso	29.50	Gold	Abbey Stooke	35.00
Silver	William Lathrope	48.94	30-34		
30-34			Gold	Wendy Faulkner	36.47
Gold	Benjamin Lucas	38.76	Silver	Erin Carr	37.68
35-39			35-39		
Gold	Kieran Garbut	29.14	Gold	Toni Fuller	37.59
40-44			Silver	Colleen Sheridan	39.01
Gold	David Jones	29.69	40-44		
Silver	Graham Hill	35.72	Gold	Catherine Poole	38.39
50-54			Silver	Deirdre Lack	40.60
Gold	Kenneth Murphy	33.93	Bronze	Shelley Richardson	1:02.53
Silver	Gary Ballard	37.01	45-49		
55-59			Gold	Gail Jonson	35.70
Gold	Richard Grant	35.44	60-64		
Silver	Philip Clews	39.29	Gold	Robyn Payne	1:04.70
100m b	utterfly Male		100m b	utterfly Female	
18-29			40-44		
Gold	Seda Clayton-Greene	1:07.74	Gold	Catherine Poole	1:27.42
30-34			45-49		
Gold	Benjamin Lucas	1:36.44	Gold	Gail Jonson	1:20.30
35-39					
Gold	Kieran Garbut	1:12.87			
40-44					
Gold	David Jones	1:17.48			

1:23.11

50-54

Gold

Kenneth Murphy

### 200m Medley Male

30-34		
DQ	Benjamin Lucas	DQ
50-54		
Gold	Kenneth Murphy	3:04.59
DQ	Gary Ballard	DQ
55-59		
Gold	Richard Grant	3:20.09
Silver	Philip Clews	3:24.91

### 200m Medley Female

30-34		
Gold	Erin Carr	3:04.90
Silver	Wendy Faulkner	3:08.31
35-39		
Gold	Toni Fuller	3:15.61
40-44		
Gold	Catherine Poole	3:01.73
Silver	Deidre Lack	3:09.48
45-49		
Gold	Gail Jonson	2:56.15
Silver	Andrea Mather	3:13.61
60-64		
Gold	Robyn Payne	4:17.64



## **Men's Open Singles**

Gold Andrew Dent

**Silver** Dereck Murray

Bronze Bryan Reiri

## Men's 30-49 Singles

Gold Richard kapa

Silver Nathan Riwai-Couch

**Bronze** Peter Geale

## Men's 50-59 Singles

Gold Bryan Reiri

Silver Andy Raynel

**Bronze** Danny Bodycoat

### Women's Singles

Gold Tamina Hemehema

Silver Kaye Price

**Bronze** Erin Hurley

#### Men's Doubles

Gold The Woodys

Silver Sugar Wasley

**Bronze** Titans

#### **Women's Doubles**

Gold Ceryn Campbell & Kaye Price

Silver Tamina Hemehema & Julia Inkster

**Bronze** Roslyn Glennie & Erin Hurley

#### **Mixed Doubles**

**Gold** Richard Kapa & Tamina Hemehema

Silver Brian Reiri & Kaye Price

Bronze Dereck Murray & Julia Inkster

# Tenpin Bowling

#### **Individuals Ladies B Grade**

Gold Natalie Fergusson 814

#### **Individuals Ladies C Grade**

**Gold** Katherine Holesten 721

Silver Joanne Woodhouse 687

**Bronze** Donna Rattley 648

### **Pairs A Grade**

Gold Shane Gregorini and Bryan 1786

Venning

**Silver** Tim Kelly and Komran 1630

Mangkuwerdojo

Bronze Stephen Conroy and Kevin Gil-

bert

#### Pairs B Grade

Gold Philip Parson and Steve Will- 1587

ing

Silver Donna Rattley and Wade 1538

Mickelson

Bronze Joanne Woodhouse and Na- 1366

than Atfield

#### **Pairs C Grade**

**Gold** Natalie Fergusson and Gai Stir- 1313

ling

Silver Katherine Holenstein and Rita 1129

Whitty

**Bronze** Wendy Jory and Paulette Pe- 1011

ters

## Tenpin Bowling

## Cont.

#### **Pairs D Grade**

**Gold** Natalie Fergusson and Gai Stir- 1313

ling

Silver Katherine Holenstein and Rita 1129

Whitty

Bronze Wendy Jory and Paulette Pe- 1011

ters

#### **Fours A Grade**

Gold Tim Kelly, Komran Mangkuw- 2982

erdojo, Kevin Gilbert and Ste-

phen Conroy

Silver Shane Gregorini, Bryan Ven- 2942

ning, Nathan Atfield and Philip

Parson

#### **Fours B Grade**

**Gold** Natalie Fergusson, Joanne 3022

Woodhouse, Katherine Holen-

stein and Gai Stirling

Silver Wade Mickelson, Steve Will- 2801

ing, Donna Rattley and Rita

Whitty

#### **Fours C Grade**

Gold Todd Utteridge, Regan Price, 2529

Jon Bisset and Scott McCona-

chie

Silver Alison Wyborn, Brad Lewis, 2436

Kerry Newsome and Chris

Murphy

Bronze Kath Bedford, Mel Bedford,

Megan White and Lesley

Ridgeway

#### **Fours D Grade**

Gold Mike Bernsby, Glen Smith, Ali- 2413

cia Golik and Kaylene Cole

Silver Brad Powles, John Brookes, 2406

Dave Wilkins and Adrian Keltie

Bronze Susan Allison, Vic Guillaumier, 2281

Michael Taylor and Deborah

Turner

Bronze Kath Bedford, Mel Bedford,

Megan White and Lesley

Ridgeway

# Touch Rugby

## Men's Open

Gold NSW Axes 2

**Silver** Customs

**Bronze** NSW Axes 1

#### Men's Social

Gold Con Air

Silver Wing Walkers

## **Mixed Open**

Gold ChCh Police

Silver Blue Steal

Bronze 10 Zero

#### **Mixed Social**

Gold MPES

Silver 1up 2down

**Bronze** Cabramatta Dragons

# Track and Field

Men's	100m		Wome	n's 100m	
18 - 29			18 - 29		
Gold	Rakana Cook	12.09	Gold	Sarah Thomson	14.59
Silver	Nathan Bates	12.22	Silver	Emma Goodall	15.62
Bronze	Daniel Turner	12.79	Bronze	Jay Bainbridge	15.62
30 - 34			4th	Kristie Pracy	16.87
Gold	Hamish Martin	12.21	5th	Mel Bedford	17.75
Silver	Luke Weiks	12.97	30 - 34		
35 - 39			Gold	Cathy Keed	15.07
Gold	Chris Turnbull	12.09	Silver	Sally Hardiman	17.12
40 - 44			35 - 39		
Gold	Grant Gerken	12.97	Gold	Toni Fuller	16.42
45 - 49					
Gold	Robert Mason	13.75			
50 - 54				n's 200m	
Gold	Michael O'Leary	13.43	18 - 29		
Silver	David Wilkins	18.31	Gold	Sarah Thomson	31.43
55 - 59			Silver	Mel Bedford	43.81
Gold	Murray Hart	14.22	30 - 34		
Silver	Peter Quick	15.31	Gold	Cathy Keed	35.06
60 - 64			Silver	Louise Hawk	41
Gold	Garrie Watt	17.11	Bronze	Megan White	41.05
65 - 69			35 - 39		
Gold	Graeme Eaton	17.88	Gold	Toni Fuller	33.25
Silver	Jim Anthony	27.76	55 - 59		
70+			Gold	Beth Edgar	45.06
Gold	Nick Bastas	15.46			
Silver	Peter Berry	18.6			

Men's	200m		Men's	400m	
18 - 29			18 - 29		
Gold	Nathan Bates	25.75	Gold	Tully Cribb	58.84
Silver	Ricardo Collado	27.63	Silver	Daniel Turner	1.01.28
Bronze	Luke Walker	29.03	30 - 34		
30 - 34			Gold	Hamish Martin	58.07
Gold	Hamish Martin	26.04	35 - 39		
Silver	Luke Weiks	28.81	Gold	Chris Turnbull	1.11.69
35 - 39			45 - 49		
Gold	Chris Turnbull	24.96	Gold	Robert Mason	1.09.56
Silver	Douglas Eruera	36.22	50 - 54		
45 - 49			Gold	Michael O'Leary	1.13.90
Gold	Robert Mason	28.84	Silver	Grant Edgar	1.23.38
Silver	Adrian Keltie	38.49	Bronze	Brendan Ryan	1.24.95
Bronze	Jamie Bradley	57.6	4th	Craig Dunshea	1.28.75
50 - 54			55 - 59		
Gold	Michael O'Leary	29.05	Gold	Murray Hart	1.09.63
Silver	David Wilkins	35.11	60 - 64		
55 - 59			Gold	Pat McMahon	1.35.00
Gold	Murray Hart	30.31	65 - 69		
Silver	Peter Quick	32.05	Gold	Graeme Eaton	2.18.99
60 - 64			70+		
Gold	Pat McMahon	38.75	Gold	Nick Bastas	1.25.50
Silver	Garrie Watt	39.88	Silver	Peter Berry	2.04.73
65 - 69					
Gold	Jim Anthony	54.81			
70+					
Gold	Nick Bastas	32.53			
Silver	Peter Berry	45.25			

Women's 400m		Men's 800m			
18 - 29			18 - 29		
Gold	Rosemary McMinn	1.20.78	Gold	Tully Cribb	2.19.09
Silver	Sarah Thomson	1.26.40	Silver	Ricardo Collado	2.45.10
35 - 39			Bronze	Steve Kang	2.53.32
Gold	Deidre Deacy	1.14.12	35 - 39		
Silver	Toni Fuller	1.20.15	Gold	Chris Turnbull	2.57.51
55 - 59			45 - 49		
Gold	Beth Edgar	1.48.78	Gold	Andy Horne	2.19.72
			Silver	Robert Mason	2.54.00
Wome	n's 800m		50 - 54		
18 - 29			Gold	Grant Edgar	2.58.50
Gold	Sam Aborn	3.49.00	Silver	Michael O'Leary	3.00.49
35 - 39			Bronze	Brendan Ryan	3.20.51
Gold	Claire Adkins	2.35.62	55 - 59		
45 - 49			Gold	Murray Hart	2.54.93
Gold	Noni Harken	3.53.49	Silver	Lindsay Duncan	3.11.66
55 - 59			60 - 64		
Gold	Beth Edgar	3.55.17	Gold	Pat McMahon	3.05.81
			Silver	Jim Prendergast	3.21.13
			65 - 69		
			Gold	John Irvine	3.29.39
			70+		
			Gold	Alan Atkins	4.15.17
			Silver	Peter Berry	4.35.59

Men's	1,500m		Men's	5,000m	
18 - 29			40 - 44		
Gold	Daniel Turner	5.43	Gold	Murray Peebles	19.23
35 - 39			Silver	Alec Hobson	21.24
Gold	Peter Geale	6.59	45 - 49		
45 - 49			Gold	Glen Hindley	20.42
Gold	Robert Mason	6.18	50 - 54		
50 - 54			Gold	Grant Nicholls	23.17
Gold	Grant Nicholls	6.28	Silver	Grant Edgar	24.46
55 - 59			55 - 59		
Gold	Murray Hart	5.43	Gold	Murray Hart	19.34
Silver	Lindsay Duncan	6.29	Silver	Lindsay Duncan	24.15
60 - 64			60 - 64		
Gold	Pat McMahon	7.07	Gold	Pat McMahon	22.46
65 - 69			Silver	Jim Prendergast	24.43
Gold	John Irvine	7.33	65 +		
70+			Gold	John Irvine	25.51
Gold	Alan Atkins	8.58	Silver	Alan Atkins	31.50
Silver	Peter Berry	10.24			
			Wome	n's 5000m	
Wome	en's 1,500m		18 - 29		
18 - 29	·		Gold	Sam Alborn	32.12
Gold	Kristie Pracy	7.58	30 - 34		
35 - 39			Gold	Sally Hardiman	27.23
Gold	Deidre Deacy	6.15	45 - 49		
45 - 49			Gold	Noni Harken	30.18
Gold	Noni Harken	8.29			

Men's	10,000m		Wome	n's 3,000m Walk	
40 - 44			40 - 44		
Gold	Mark Lawton	1.00.34	Gold	Diane Smith	25.37
55 - 59					
Gold	Murray Hart	45.48	Men's	High Jump	
Silver	Lindsay Duncan	49.55	30 - 34		
60 - 64			Gold	Hamish Martin	1.60m
Gold	Pat McMahon	49.55	35 - 39		
65 +			Gold	Chris Turnbull	1.35m
Gold	Alan Atkins	1.08.10	40 - 44		
			Gold	Grant Gerken	1.30m
Men's	3,000m Walk		45 - 49		
18 - 29			Gold	Jamie Bradley	1.30m
Gold	Ricardo Collado	24.20	Silver	Robert Mason	1.20m
35 - 39			50 - 54		
Gold	Doug Eruera	26.16	Gold	Craig Dunshea	1.40m
40 - 44			Silver	David Wilkins	1.30m
Gold	Mark Lawton	27.01	Bronze	Michael O'Leary	1.30m
50 - 54			60 - 64		
Gold	David Wilkins	21.24	Gold	Pat McMahon	1.00m
Silver	Brendan Ryan	24.15	Silver	Garrie Watt	1.00m
60 - 64			65 +		
Gold	Pat McMahon	24.17	Gold	Peter Berry	1.00m
65 +					
Gold	Jim Anthony	29.55			
Silver	Alan Atkins	34.13			

Wome	n's High Jump		Men's	Long Jump	
18 - 29			18 - 29		
Gold	Sarah Thomson	1.30m	Gold	Rakana Cook	4.82m
30 - 34			Silver	Daniel Turner	4.01m
Gold	Kate Henry	0.80m	30 - 34		
40 - 44			Gold	Hamish Martin	5.23m
Gold	Diane Smith	0.80m	35 - 39		
50 - 54			Gold	Chris Turnbull	4.91m
Gold	Lyn Osmers	1.35m	40 - 44		
			Gold	Grant Gerken	4.07m
			45 - 49		
	n's Long Jump		Gold	Paul Fremaux	3.68m
18 - 29			Silver	Robert Mason	3.42m
Gold	Sarah Thomson	3.99m	50 - 54		
Silver	Heather Eldridge	3.75m	Gold	Michael O'Leary	4.17m
Bronze	Kathleen Carpenter	3.70m	Silver	David Wilkins	4.10m
4th	Jay Bainbridge	3.60m	Bronze	Craig Dunshea	3.81m
5th	Kristie Pracy	3.40m	55 - 59		
6th	Rosie McMinn	3.39m	Gold	Peter Quick	3.79m
7th	Nerissa Coleman	3.19m	Silver	Murray Hart	3.67m
8th	Lisa Broomhall	3.09m	60 - 64		
9th	Mel Bedford	2.73m	Gold	Garrie Watt	2.51m
30 - 34			65 - 69		
Gold	Sally Hardiman	3.22m	Gold	Graeme Eaton	2.72m
Silver	Helen Little	2.93m	70 +		
35 - 39			Gold	Nick Bastas	3.62m
Gold	Toni Fuller	3.21m	Silver	Peter Berry	2.44m
40 - 44				•	
Gold	Diane Smith	2.07m			

## Men's Triple Jump

IVICII 3	Triple Julip	
18 - 29		
Gold	Tully Cribb	10.39m
Silver	Ricardo Collado	9.56m
30 - 34		
Gold	Hamish Martin	10.13m
35 - 39		
Gold	Chris Turnbull	10.92m
Silver	Douglas Eruera	7.87m
45 - 49		
Gold	Robert Mason	6.91m
Silver	Adrian Keltie	6.85m
50 - 54		
Gold	Michael O'Leary	8.98m
Silver	David Wilkins	8.87m
Bronze	Craig Dunshea	8.57m
4th	Andrew Coleman	7.43m
55 - 59		
Gold	Peter Quick	8.37m
60 - 64		
Gold	Pat McMahon	6.94m
Silver	Garrie Watt	4.98m
70 +		
Gold	Nick Bastas	8.02m

## Women's Triple Jump

18 - 29		
Gold	Sarah Thomson	<b>7</b> .96m
35 - 39		
Gold	Toni Fuller	6.70m
40 - 44		
Gold	Pam Reynolds	6.00m
50 - 54		
Gold	Lyn Osmers	7.94m

Men's	Discus		Wome	n's Discus	
35 - 39			18 - 29		
Gold	Chris Turnbull	22.85m	Gold	Sarah Thomson	22.55m
40 - 44			Silver	Tara Spencer	19.67m
Gold	Grant Gerken	29.12m	Bronze	Heather Eldridge	19.45m
Silver	Peter Geale	19.71m	4th	Lisa Broomhall	19.16m
4E 40				5 0 1 11	1.000

				•	
Gold	Grant Gerken	29.12m	Bronze	Heather Eldridge	19.45m
Silver	Peter Geale	19.71m	4th	Lisa Broomhall	19.16m
45 - 49			5th	Emma Goodall	16.90m
Gold	Robert Mason	18.05m	6th	Jay Bainbridge	16.37m
50 - 54			7th	Rosemary McMinn	16.08m
Gold	Craig Dunshea	32.84m	8th	Mel Bedford	14.26m
Silver	David Wilkins	22.62m	9th	Nerissa Coleman	13.05m
Bronze	Andrew Coleman	21.87m	10th	Jessica Myers	11.31m
55 - 59			30 - 34		
Gold	John Rivers	22.32m	Gold	Megan White	28.24m
60 - 64			Silver	Kate Henry	16.37m
Gold	Ross Thurston	22.32m	35 - 39		
Silver	Pat McMahon	20.34m	Gold	Toni Fuller	17.04m
Bronze	Garrie Watt	18.60m	40 - 44		
70 +			Gold	Diane Smith	14.75m
Gold	Alan Atkins	10.87m	Silver	Annette Gilbert	13.81m

45 - 49

Gold

Leslie Ridgeway

16.22m

N 4		I _	1	1	٠
IVI	en	S	Ja	ve	IIN

18 - 29		
Gold	Ricardo Collado	29.04m
35 - 39		
Gold	Chris Turnbull	29.39m
Silver	Doug Eruera	25.99m
40 - 44		
Gold	Grant Gerken	27.60m
45 - 49		
Gold	Jamie Bradley	20.77m
Silver	Robert Mason	20.07m
50 - 54		
Gold	Craig Dunshea	35.16m
Silver	Andrew Coleman	27.64m
Bronze	David Wilkins	20.41m
55 - 59		
Gold	Murray Hart	25.90m
60 - 64		
Gold	Garrie Watt	19.72m
Silver	Pat McMahon	19.39m

## Women's Javelin

18 - 29		
Gold	Lisa Broomhall	22.67m
Silver	Tara Spencer	21.53m
Bronze	Jay Bainbridge	15.98m
4th	Sarah Thomson	13.60m
5th	Kristie Pracy	13.25m
6th	Rosemary McMinn	12.13m
7th	Emma Goodall	11.58m
30 - 34		
Gold	Megan White	16.74m
Silver	Kate Henry	3.10m
35 - 39		
Gold	Toni Fuller	24.04m
40 - 44		
Gold	Diane Smith	16.89m
45 - 49		
Gold	Leslie Ridgeway	14.09m
50 - 54		
Gold	Lyn Osmers	26.29m

Men's Shot Put				Women's Shot Put			
18 - 29			18 - 29				
Gold	Ricardo Collado	9.33m	Gold	Megan Edwards	7.41m		
35 - 39			Silver	Lisa Broomhall	7.39m		
Gold	Chris Turnbull	8.54m	Bronze	Sarah Thomson	7.23m		
Silver	Doug Eruera	8.37m	4th	Mel Bedford	6.51m		
40 - 44			30 - 34				
Gold	Grant Gerken	9.91m	Gold	Megan White	9.25m		
Silver	Bruce Adams	8.40m	Silver	Kate Henry	8.14m		
Bronze	Peter Geale	7.66m	Bronze	Louise Hawk	7.33m		
45 - 49			35 - 39				
Gold	Jamie Bradley	6.93m	Gold	Toni Fuller	7.61m		
Silver	Robert Mason	6.61m	40 - 44				
50 - 54			Gold	Diane Smith	6.24m		
Gold	Craig Dunshea	11.13m	Silver	Annette Gilbert	5.32m		
Silver	Andrew Coleman	9.94m	45 - 49				
Bronze	David Wilkins	7.84m	Gold	Leslie Ridgeway	5.79m		
55 - 59			50 - 54				
Gold	John Rivers	8.62m	Gold	Lyn Osmers	9.08m		
60 - 64							
Gold	Ross Thurston	8.11m					
Silver	Garrie Watt	6.92m					
Bronze	Pat McMahon	6.22m					
65 +							
		7.65					

7.65m

Gold

Nick Bastas

## 4x 100m Relay

Female 70 - 120			Male 200+		
Gold	Rosemary McMinn	1.09.16	Gold	Lindsay Duncan	1.04.25
	Kristie Pracy			Grant Nicholls	
	Jay Bainbridge			Mike O'Leary	
	Emma Goodall			Andy Horne	
Female 121 - 160			Silver	Nick Bastas	1.27.06
Gold	Kate Henry	1.06.37		Peter Berry	
	Dee Deacy			John Prendergast	
	Sam Alborn			Jim Anthony	
	Nerissa Coleman				
Mixed 161 - 200					
Gold	Chris Turnbull	1.06.88			
	Deidre Lecke				
	Brendan Ryan				
	Collen Sheridan				
Silver	Graeme Eaton	1.07.25			
	Grant Gerken				
	Anneke Binkhurst				
	Craig Dunshea				
Mixed 200+					
Gold	Toni Fuller	1.04.15			
	Robert Mason				
	Peter Quick				
	Garrie Watt				

### 4x 200m Relay

48 200	on Relay				
Mixed 1	21 - 160		Male 20	00+	
Gold	Ricardo Collado	2.00.24	Gold	Peter Berry	2.13.94
	Sarah Thomson			Michael O'Leary	
	Doug Eruera			Andy Horne	
	Chris Turnbull			Nick Bastas	
Female	161 - 200		Silver	Alan Atkins	2.56.85
Gold	Lyn Osmers	2.48.53		John Irvine	
	Diane Smith			Brendan Ryan	
	Noni Harken			Murray Hart	
	Mel Bedford				
Male 16	51 - 200				
Gold	Lindsay Duncan	2.22.06			
	Jim Prendergast				
	Grant Nicholls				
	Steve Kang				
Mixed 20	00+				
Gold	Toni Fuller	2.10.68			
	Peter Quick				
	Robert Mason				
	Garrie Watt				

### 4x Swedish Relay

Female 70 - 120		Female 121 - 160			
Gold	Rosemary McMinn		Gold	Nick Bastas	2.17
	Kristie Pracy			Peter Berry	
	Jay Bainbridge			Michael O'Leary	
	Emma Goodall			Murray Hart	
Female :	121 - 160		Silver	Paul Fremaux	
Gold	Deidre Deacy	2.34		Lindsay Duncan	
	Kate Henry			Grant Nicholls	
	Sam Alborn			Murray Hart	
	Nerissa Coleman		Mixed 20	00+	
Silver	Kathleen Carpinter	2.42	Gold	Toni Fuller	2.23
	Helen Little			Robert Mason	
	Gileen Sheridan			Peter Quick	
	Deidre Lack			Garrie Watt	
Mixed 1	21 - 160				
Gold	Larks Cook	2.09			
	Chris Turnbull				
	Tracey Paiterson				
	Craig Dunshea				
Silver	Paul Radden	2.20			
	Grant Gerken				
	Glen Southwood				
	Sarah Thomson				

## Triathlon

Men 1	18-29	
Gold	Shanon Barnett	1:09:47
Silver	Jeff Aukuso	1:16:32
Bronze	Jesse McCoullough	1:16:53
Men 3	80-39	
Gold	Sam Coleman	1:12:18
Silver	David Massey	1:30:45
Men 4	10-49	
Gold	Graham Perks	1:07:23
Silver	Glen Turner	1:14:26
Bronze	Colin Wright	1:19:38
Men 5	60-59	
Gold	Richard Grant	1:16:00
Silver	John Brookes	1:30:59
Wome	en 18-29	
Gold	Nicole Walker	1:12:50
Silver	Emma Sturmfels	1:45:14
Wome	en 40-49	
Gold	Deirdre Lack	1:21:20
Wome	en 50-59	
Gold	Carolyn Martin	1:34:44
Teams	s Mixed	
Gold	Lou Hunt, George Gill and Shermon Smith	1:16:18
Silver	Brendon Ryan, Lynette Stacker	1:21:59

### **Teams Male**

**Gold** Manu Clarkson, Stu Hiddle- 1:10:56

ston, Jeff Scot

Silver Mike Frost, Paul Ferguson, 1:14:57

Seda Clayton Greene

### **Teams Female**

**Gold** Erin Carr, Kim Eastman, 1:18:31

Monique Bland



#### Men's Catch weight

**Gold** Ministry of Fisheries – Paua Rangers

**Silver** NZ Tuggers

**Bronze** Grafton Gorillas

#### Men's Light weight

Gold WA Police

#### Mixed

Gold WA Police – A

Silver NZ Customs – TUG A LUG'S

**Bronze** Counties Police – STEELERS

#### Women's Catch weight

**Gold** WA Police – C – NAVA

**Silver** WA Police – A – EKEC

**Bronze** UTC Police Chubbers

#### Women's Light weight

Gold WA Police - Mixed

**Silver** VIC Police – Tiny Tot's


Bronze NZ Customs – 3 Kath's 4 Kim

## Waka Ama

Sprint	s - Open Mixed		Marat	hon - Open Men	
Gold	Team Maximum	3:25	Gold	Poneke porirua	1:22.59
Silver	Counties	3:26	Silver	Northern Invaders	1:22.71
Bronze	Ririnui	3:33	Bronze	Otaikokako	1:27.08
4th	Poneke KapiMana	3:39	Marat	hon - Open Mixed	
Sprint	s - Novice Women		Gold	Counties Manukau	1:29.58
Gold	Counties	3:58	Silver	Poneke KapiMana	1:29.64
Silver	Jail Birds	4:05	Bronze	Ririnui	1:30.36
Bronze	Poneke Tauhau	4:11	Marat	hon - Open Women	
Sprint	s - Novice Men		Gold	Poneke Ivey Bay	1:33.24
Gold	Poneke Mana	3:25	Silver	Waka Wahine	1:35.17
Silver	Nek Minnitt	3:41	Marat	hon - Novice Mixed	
Bronze	Korrect Yorself	3:55	Gold	Poneke Pipitea	1:08.40
Sprint	s - Open Women		Silver	Waka Rena	1:10.26
Gold	Poneke Ivey Bay	3:46	Bronze	All Sorts	1:14.03
Silver	Otautahi 1	3:49	4th	Otaikokako Too	1:19.05
Bronze	Waka Wahine	4:11	Marat	hon - Novice Men	
Sprint	s - Open Men		Gold	Poneke Mana	1:06.46
Gold	Northern Invaders	3:12	Silver	Counties Manukau	1:10.23
Silver	Poneke Porirua	3:16	Bronze	Korrect Yorself	1:10.55
Bronze	Otaikokako	3:17	4th	Nekk Minit	1:10.59
4th	Counties	3:38	Marat	hon - Open Women	
Sprint	s - Novice Mixed		Gold	Otautahi 2	1:11.47
Gold	Poneke Pipitea	3:46	Silver	Poneke Tauhou	1:17.41
Silver	Waka Rena	4:16	Bronze	Counties Manukau	1:18.55
Bronze	Team High Medium	3:53	4th	Jailbirds	1:19.08
4th	All Sorts	3:42			



## QUEENSLAND POLICE RTING ASSOCIATION INC



2016 Australasian Police and **Emergency Services Games** 

— SUNSHINE COAST, AUS —

FESUL IS

the real

GAMES FOR SUPERHEROES















# CONTENTS



### Australasian Police & Emergency Services Games Results

Message from the President	5	Cricket	16
Games Manager Report			
Angling- Atomic			
Aquathlon	11	Golf	32
Badminton			
Baker to Vegas	13	Powerlifting	34
Basketball			
CrossFit		<u> </u>	
Cross Country	15		

#### More Results at:

http://www.apandesgames.com.au/competitions.asp?id=207











Any Correspondence regarding advertising content:
Central Media

PO Box 755 Broadbeach Qld 4218

Phone 07 5572 8263 Fax 07 5575 2274

Email admin@policegamesbook.com.au



All competitors should be sufficiently fit and ready for competition to maximize enjoyment and to minimize personal injury. If unsure, or competing in strenuous competition, please consult with your physician before commencing competition.

TO UPDATE YOUR DETAILS VISIT

WWW.ECQ.QLD.GOV.AU OR CALL 1300 881 665



# REMEMBER TO UPDATE YOUR ENROLMENT DETAILS

AUTHORISED BY WALTER VAN DER MERWE - ELECTORAL COMMISSIONER



VOTE

## A MESSAGE FROM THE PRESIDENT




#### PRESIDENT'S REPORT 2017

Welcome to 2017, but I'm guessing by the time you get to read this letter over a quarter of the year will be gone.

To all those that attended and competed in the Australasian Police and Emergency Services Games (AP&ES) on the Sunshine Coast in October last year, I really hope you had a wonderful time, enjoyed the competition, entertainment and camaraderie. It was a great opportunity for me to catch up with a lot of old friends and acquaintances and make new friends from all over Australia and New Zealand.

It was the third-time Queensland Police Sporting Association Inc. (QPSA) had been able to stage the games. The previous times being 1991 and 2001, and I'm guessing it will probably be another 15 years at least before we get them in Queensland again. The next games are in Mandurah Western Australia in 2018 followed by Adelaide in 2020.

These games were probably my last involvement, as after 22 years being either President, Secretary, or Delegate to the Australia New Zealand Police Games Federation it's time to hand over the reins.



A special mention must also go to all the Sport Coordinators for their efforts, without them we would not have been able stage the event in such professional way.

Because there are still a number matters that require audit and clarification by the Games Management Team the Annual General Meeting has been postponed until June to ensure that we can provide all our members with an accurate account of the past years activities, including the games wrap. The timing of the AGM still complies with the Legislation and our incorporation status.

Finally, I must thank the Commissioner and the QPS for their ongoing support. I also recognise the excellent assistance we received from The Queensland Fire and Emergency Service. We certainly could not have staged such a large event without the contribution made by both agencies.

To those financial members of the QPSA, thank you for your continued support.

To those other QPS employees who attended the games, had a great time and read this this letter, please consider joining our Association. Check out our Web Sites both internal Police Sport on the Bulletin Board and external www.qldpolicesport.com and see what sponsorship we provide to assist our members and in sport and other Police Organisations such as Legacy and the PCYC. A dollar a pay is a small contribution that can save you considerable expense in the future.

Yours in Sport John McCoomb President.







### GAMES MANAGER

### The Games in Review



The 2016 Australasian Police and Emergency Games have come and gone. What a Games they were The Sunshine Coast lived up to its name with amazing weather all week and visitors returning home with an early sun tan to show off to their family and friends.

The Sunshine Coast community welcomed well over 3000 competitors and supporters from across Australia, New Zealand, Papua New Guinea, New Caledonia and the Ukraine. Competing in 47 sports the competition was to a high standard and the competitive spirit was always on show.

The highlight of the Games was the Opening Ceremony. Sgt Greg Croft put on his artistic hat and created the best Opening Ceremony ever seen. With the Sunshine Coast Stadium fully lit and the grand stand at capacity the crowd was entertained by sky divers, a team march past, led by specialists units from the Mounted Unit, the Dog Squad, Road Policing, Surf Life Saving

Queensland, Queensland Ambulance Service and QFES, a Torch Run and fireworks.

The first ever Torch Run was conducted around South East Queensland lead by Sgt Wendy O'Neil, and her team made up of representatives of Emergency Service personnel from Qld. They entered the Stadium with the torch lit and held high, they walked down the avenue of athletes to the cauldron which was lit and the flame of competition burned bright.

The Games were officially opened by Commissioner Ian Stewart, Patron of the Queensland Police Sporting Association (QPSA). In attendance was a vast array of Dignitaries and VIP's, including The United States Consulate General, Valerie Fowler, Senior Executives of the Emergency Services across Australia and New Zealand, Politicians, Sponsors and invited guests.

The entire audience was treated to a visual display like no one expected. Local pyrotechnic company Fuse, lit up the Kawana night sky like never before. Motorists on Nicklin Way were pulling over. There was not a head turned anywhere but up. What a night! Let the Games begin!

The sports were conducted almost entirely on the Sunshine Coast apart from the Equestrian and Clay Target at Caboolture and the Fresh Water Angling at Bjelkie-Petersen Dam. We thank our partner the Sunshine Coast Regional Council for all their support and allowing those events to be conducted at alternate venues.

47 sports were conducted across the games and each of those sports required venues, equipment, volunteers and most importantly coordinators. A special thankyou to all those who put their hands up as coordinators and made the sports successful. All of this wouldn't have been possible without the hard work and long hours by Sgt Mark Wright and Richie Sheehy (QFES).

Queensland as you would expect, being the host, had 950 competitors consisting of 600 police, 145 fire and 89 ambulance employees as well as other Qld agencies.



### The AP and ES Games

When it came down to the medals, Qld topped the count.

Qld – 625 NSW – 511 Vic – 202 NZ – 143

The Games Hub was the main focal point after hours with an array of bands to suit all tastes. The Hub set up was fantastic and a special thanks to Sunshine Coast Stadium Manager, Simon Ball and his staff, for working with Games Management to build an amazing venue. Many a war story was told over a cooling beverage and burger with medals from the days' battle proudly adorned on the victors chests.

An event of this size isn't successful without a solid web and registration site and Sgt Cassie Pukallus took this to the next level. Hundreds of hours of work went into an almost perfect support system. Congratulations Cassie and your team of students from Tafe Qld, Sunshine Coast, well done.

Administration and Logistics duties by Sgt Michelle Clarke based in Brisbane provided support for all of the management team 24/7. Michelle maintained her energy and enthusiasm throughout the event with a highlight being the amazing registration bags for all competitors.

The Games are never successful without partners and sponsors. A special thankyou to our major Partner the Sunshine Coast Council, IPac as our Platinum Sponsor and our Gold Sponsors, BMW, Tafe Qld, Police Health and Q Bank.

Our goals for the event were to increase female participation and to support the local community. We reached a 30% female participation rate and helped inject \$4.2 million into the local economy in a week. On top of that the Games handed over \$10,500 to three charities – The Children's Hospital Burns Unit, Volunteering Sunshine Coast and Helping Hands.

Finally a massive thankyou to the Games Team – Greg Croft, Cassie Pukallus, Mark Wright, Michelle Clarke, Richie Sheehy, Luke Feldman, Vanessa Herbert and Geoff Cooper, the QPSA and the ANZPGF. We were able to pull off a fantastic event. We have set the bar high for the 2018 Games in Mandurah, Western Australia. I can't wait to see the amazing show they have planned. Get in early and get it in your calendar to attend.


They were, "The Games for the Real Super Heroes".

Brett Price Games Manager 2016 Australasian Police and Emergency Services Games

Get on the web site and check it out - www.apandesgames.com.au & find results







# For each Everyday Plus Account, we'll make a monthly donation to support your community.










13 77 28 | qbank.com.au/everydayplus

You'll also enjoy:

- 1. Free standard transactions<sup>6</sup>
- 2. Free access to Australia's largest ATM network<sup>4</sup>
- 3. No monthly account fees when you deposit at least \$1500 a month
- 4. 24/7 banking via internet, app and SMS









## ANGLING - Atomic

### 'ATOMIC' ANGLING Men's Singles - Fresh

Team	State	Place
CLARK, Brad COSTA, Anthony MCCULLOUGH, Terry OGILVIE, Rick WOITOWITZ, Mark BRITCLIFFE, Alan SIMS, Joshua LIVERMORE, Daryl GUILDFORD, Simon KENNEDY, Garry TUDGE, Russell STILLMAN, Andrew BARKLE, robert LONG, Stuart BOOTH, Greg PRENDERGAST, Scott STROHFELDT, Jon LYSZCZARZ, Mark RYAN, Brendan PARSONS, Trent HUMPHRIS, Jason CARMODY, Michael HOLMES, Amon WALTON, Joe WHITE, Geoff STACEY, Ross ILETT, Merrick DOLE, Mark STACEY, Tobias RYAN, John BRITTON, Brad GASIOR, Richard JOHNSON, Matt MEREDITH, Luke TUPPACK, Mark FARNILL, Mark LEE, Jesse REEVES, Graeme MELVILLE, Brad	QLD	1 2 3 0 0 0 0 0 0 0 0 0 0 0 0 0 0 0 0 0 0

### 'ATOMIC' ANGLING Women's Singles - Fresh Open

Team	State	Place
SAUNDERS, cheryl	QLD	1
MOLLOY, nygerie	QLD	2



### AQUATHLON



### AQUATHLON - Men's

30-34 0 35-39 1: 2: 3: 4-40-44 1: 45-49 1:	ST. st FC nd GF rd PC th RC st DA st RE	AY, Blair ANYER, Trent DX, Adam RAY, Michael DTTER, Stephen DBINS, Daniel AVIS, Stuart L VELL, John	QLD QLD QLD QLD QLD NSW NSW QLD OLD	00:28:20.000 00:00:00.000 00:32:21.000 00:36:04.000 00:36:52.000 00:44:55.000 00:48:31.000 00:36:40.000 00:33:05.000
3 4 5	nd BR rd GC th WI th HE st PR	OWN, Phillip ORICK, Glenn RIGHT, colin		00:35:42.000 00:37:48.000 00:39:56.000 00:40:26.000 00:46:28.000 DNF



### AQUATHLON - Women's

Open	1st 0	BEVAN, Emily RAPLEY, Erin	QLD NSW	00:36:30.000 00:00:00.000
35-39	1st	THOMSON, Emn	na QLD	00:36:08.000
40-44	0	WALL, Kirei	VIC	00:00:00.000
45-49	1st	DRABSCH, Lara	NSW	00:46:11.000
	2nd	HOOPER, Julie	WA	00:46:23.000
	3rd	STROW, Bernade	tte QLD	00:47:24.000

### AQUATHLON - Pairs - Men's - Doubles

Open	BEVERIDGE, Bob & EVANS, David	QLD	1
	CLEWS, Phil & HOOPER, Dave	WA	2

### AQUATHLON - Pairs - Women's - Doubles

**Open** ROSEMAN, Melanie & SELBY, Melissa NSW 1

11

### BADMINTON

### BADMINTON - Men's Singles

Team	State	Place
OPEN		
DAVIS, Warwick LIN, alen CHIA, Vincent ROCKLEY, Aaron John GARTRELL, Matthew	QLD NSW QLD QLD QLD	1 2 3 0 0
30-39		
LIN, alen DAVIS, Warwick CHIA, Vincent NANAVATI, Darayus	NSW QLD QLD SA	1 2 3 0
40-39		
VILES, Nick DWYER, Trent VENKAT, Gopal GREEN, Spencer	QLD QLD QLD QLD	1 2 3 0

### BADMINTON - Men's Doubles

Team	State	Place
OPEN		
HA, Vu & WILTSHITRE, Cliff	VIC	1
DAVIS, Warwick & DWYER, Trent	QLD	2
CHIA, Vincent & NANAVATI, Darayus	SA	3
GREEN, Spencer & VILES, Nick	QLD	0
ROCKLEY, Aaron John & VENKAT, Gopal	QLD	0
CHURMS, Brian & MORGAN, Jim		0
GARTRELL, Matthew & LIN, alen	QLD	0

#### BADMINTON - Women's Doubles

Team	State	Place
OPEN		
FREY, christine & PAYNE, Kelly WA	WA	1

### BADMINTON - Mixed Doubles

<b>Team</b> OPEN	State	Place
NANAVATI, Darayus	SA	0
HA, Vu	VIC	0



## BAKER TO VEGAS





Over the last 30 years the race has undergone many changes to the start and finish lines the actual course and the very strict rules and guidelines of the race. Initially the brainchild of Chuck Foote, General Manager of the Los Angeles Police Revolver and Athletic Club, Inc. (LAPRAAC) and Larry Moore, LAPD Athletic Director who drove the course and over those long stretches of

highway came up with the name for the race and its basic format.

The first stop was Baker, California, where a visit with the Baker High School principal secured a home for the starting line. It was followed by a whistle stop in Shoshone and then came Pahrump, Nevada, the halfway point to the race.

The welcome the runners receive in Pahrump — with coffee, water, cookies a great introduction of each runner as they pass through the town in the middle of the night makes Pahrump a pivotal part of the Baker to Vegas Relay story.

Our runners can expect to experience temperatures ranging from well over 40c with low humidity during the day to sub zero at night as they cross Death Valley. In 2016 there were over 6,00 runners, 4000 plus support staff and 5,500 vehicles. Over 700 runners were treated and 10 were admitted to hospital and another nine were flown to hospital, treated and released.

The logistics and planning for a race such as this is enormous with planning and fundraising starting two years out. Team Captains Chris Bird and John McCoomb have constant communications with the US to organise, on-ground support, accommodation, vehicles, radios, hi-vis tabards, race plans amongst many other things.



On Sunday night eight hours after the last team finishes, an Awards Ceremony will be held in the Hilton Hotel Convention room for over 6000 runners and support personnel; several thousand family members and friends; and almost a thousand race volunteers. Over 145 VIP law enforcement dignitaries, chiefs of police, agents—in—charge and sheriffs will be in attendance.

What started with 19 teams is now capped at 270. Because of this growth the race has flourished. Today it is the largest law enforcement event of its kind in the World with teams participating from law enforcement teams throughout the United States, Calgary Canada, Berlin and Hamburg Germany, Wales, UK and our team representing the Queensland Police Service, Australia. The Baker to Vegas Relay is truly a National and International event.

The Queensland team is honoured to be invited to participate in this great event and are grateful to all their supporters and sponsors especially the Queensland Police Sporting Association for their continued assistance.





13

### BASKETBALL



#### BASKETBALL - Men's

Team	State	Place
OPEN		
MFBallers Slambulance GCS2 Beans	VIC QLD QLD QLD	1 2 3 0

#### BASKETBALL - Women's

Team	State	Place
OPEN		
PNG Blue PNG Yellow		1 2

#### BASKETBALL - MIXED

Team	State	Place
OPEN		
Qld/Png Magic		1

## CROSSFIT



#### RESULTS

#### **DAY ONE**

#### Men Individual

- 1. Matthew Saunders
- 2. Rob Noy
- 3. Sean Loughran

#### Women's Individual

- 1. Bec Smith
- 2. Tiarne Northey
- 3. Rebecca Jakubovsky

#### Men's Individual 40+

- 1. Andrew Compton
- 2. Simon Dodson
- 3. Tony Dunckley

#### Women's Individual 40+

- 1. Jane Mayer
- 2. Mac Hanson
- 3. Patricia Dunckley

#### **DAY TWO**

#### Women's Open Pairs

- 1. Kostenko & Macaulay
- 2. Goodall & Jakubovsky

#### Mixed Pairs Open

- 1. Blackburn & Richmond
- 2. Woodford & Spencer
- 3. Griffith & Mayer

#### Mixed Pairs 40+

- 1. Scully & Innes (Equal 1st)
- 1. Hamilton & Hamilton (Equal 1st)
- 3. Dunckley & Dunckley

#### Mens Pairs Open

- 1. Jones & Stacey
- 2. La Rosa & Smith
- 3. Brannigan & Sims

#### **DAY THREE**

#### Teams (MM&FF)

- 1. Cunning Stunts
- 2. Inmates
- 3. Asking for Punishment

## CROSS COUNTRY



### 78 Years Young Cross Country Winner Alan Atkins

Michael EDWARDS and Melinda Fuller both from Ferny Grove station coordinated the Cross Country event during the 2016 Australasian Police & Emergency Services Games. 78 year old retired NSW Police member, Alan ATKINS competed in the 5km event. The last part of the race included quite a steep decent and Alan slipped and fell, throwing himself into a roll, sustaining cuts to his face from his broken spectacles and cuts to his elbow and knee which all required stitching at the Caloundra hospital. Alan managed to get back on his feet and complete the race. He was observed coming around the bend to the finish line bleeding all over. Michael and Melinda both attended the hospital after the event and presented Alan with his medallion for securing first place in his age category. Alan was such a trooper, he even returned to the hub later in the day to purchase merchandise to take home. Alan was still very keen to compete in the other events he was registered in but was advised by the attending doctor and Mrs ATKIN'S that he was done. Hera are some photos of Alan during the race, after the race with his wife and at the hospital being presented with his medal by Michael.









#### ANZPCC Adelaide 12-19 November 2016

The bi-annual Australia and New Zealand Police Cricket Championships was held in Adelaide this year from 12 to 18 November, hosted at the historic Glenelg Cricket Club. This year's Championships saw the addition of a team from the AFP joining teams from Queensland, South Australia, Victoria, New South Wales, Western Australia and our friends from across the ditch and

defending champions New Zealand. The team from Queensland had a good mix of youth and experience for the first time in a number of years.

With the addition of an extra team to the competition, the playing format had to be tweaked slightly. Instead of each team playing each other in a 45 over match, the first day of the tournament now comprised of each team playing two 20/20 matches on the first day of the tournament and then the remaining three matches would comprise of the traditional 45 over format throughout the rest of the week. Each team would have one bye.

The welcoming function was held at the Glenelg Cricket Club and it was difficult for the players not to draw inspiration from the photographs and names on the walls of some of the past famous players for the

club - including the Chappell brothers. However with the rain falling heavily outside throughout the evening, many were wondering whether or not they would be able to get a game the next morning.

#### DAY ONE 13 November

ay one of the tournament saw cloudy skies with a few showers and the prospects of play looked good. Unfortunately the damage had been done overnight by the rain and there was plenty of surface water on the grounds which was preventing any play getting underway. As a result, the first round of 20/20 matches was initially declared a washout. However, thanks to the ground staff working tirelessly throughout the morning they managed to get the Glenelg oval in playing condition allowing three shortened matches to be played. The matches were reduced to 15 overs per side which meant that a win was vital to set up your chances of claiming the tournament.

With the first match against NSW being washed out, Queensland were set to take on the Victorians. Victoria won the toss and not surprisingly elected to bat. With a short leg side boundary the Queenslanders were going to have to bowl tight spells if they were going to contain the Victorian batsman. They got away to the perfect start with their new opening quick Michael Vickery taking a wicket and going for no runs in his first over to have the Vics at 1 for 0.



Photo picturing: Sgt Wayne Clayton



Photo picturing: S/C Paul Bonney



#### ANZPCC Adelaide 12-19 November 2016 cont.

The bi-annual Australia and New Zealand Police Cricket Championships was held in Adelaide The next couple of overs were also very tight and the Queenslanders were feeling confident. However the Victorian batsman started to find their form and the runs started to come. The ball sailed to and over the boundary on a number of occasions and the bowlers just couldn't seem to get a break through. The Vics had 85 on the board after 10 overs before the next wicket fell. The final five overs saw the runs continue to flow and at the end of their innings the Vics were 2 for 149. With a small leg side boundary Queensland were confident they could chase down the total.

Queensland got away to a solid start racing to 28 from 3.3 overs before losing their first wicket but the boys were on track. They continued to score well and reached 68 from 8 overs before losing their next wicket. Each time they seemed to get a bit of momentum, a wicket would fall. This pattern continued with wickets falling at regular intervals and halting the scoring.

At the end of their 15 overs, the Queenslanders could only manage 5/134 falling 15 runs short. The highlight of the Queensland batting innings was the return of Sgt Kieran Barton after a 6 year absence. Barto managed three consecutive 6's to dent the Victorians confidence, before losing his off stump. So a draw and a loss to start the tournament. Not ideal but with four further matches to play in the tournament, a win in each match could see them claim the title.

#### DAY Two 14 November

onday's game saw Queensland take on Western Australia at Glenelg oval in the first of the 45 over matches. Queensland again lost the toss and had to bowl but made the most of it getting away to the perfect start with Vickery opening with a maiden over and Queensland Captain Peter Reimers coming on from the other end taking a wicket in his first over to have WA at 1 for 2 after 2 overs. This brought the WA number three to the crease who had scored a century against Queensland in their matches in the last two tournaments. He looked quite solid right from the start and he had to be as the Queensland bowlers were amongst the wickets early and some great tight bowling from Vickery and Reimers had WA at 2 for 51 after 15 overs.



Photo picturing: Sgt Kieran Barton

Photo picturing: Const Michael Vickery



#### ANZPCC Adelaide 12-19 November 2016 cont ..

hings were going well for the Queenslanders and they were confident in the field with some great saves backing up the tight bowling and making the runs dry up. But just when things were looking good, misfortune struck with opening bowler Vickery fielding at mid-wicket taking a step to field a ball and going down in a screaming heap. Unsure of what had occurred the Queensland support staff rushed to the middle to determine the cause of the problem, whilst perennial 'sniper victim' Dion Bryant scoured the crowd for the unknown sniper who had cut the bowler down. Carried from the field and taken to the hospital, suspicions were confirmed later that afternoon with Vickery being diagnosed with a snapped Achilles tendon. No more cricket for him and Queensland without their number one bowler for the rest of the tournament. With one bowler down the other bowlers were going to have to step up and so they did, that was until first change bowler Jason Allard also went down with a strained groin three balls into his fifth over. The Queenslanders were now down two strike bowlers.

owever the bowlers stepped up in the face of adversity and continued to apply great pressure to the WA batsman claiming wickets at regular intervals. A great spell by Shane Turner saw him claim 2 for 12 from his 9 overs which saw the WA innings grind to a halt. WA finished at 8 for 183 from their 45 overs.



Photo picturing: S/C Peter Reimers



Photo picturing: S/C Matt Hendry and S/C Damien Barnes

Queensland, although now down on bowlers were very confident that their batsman could chase down the total. Things looked good from the start with 14 runs coming from the first two overs, but the third over saw the demise of both opening batsman. With two fresh batsman at the crease, WA had their tails up and thought they were on top. But the number 3 and 4 batsman for Queensland were rock solid and after quickly getting their eye in began to dismantle the WA attack. Captain Reimers took particular liking to one of the bowlers and appeared to find the boundary at will. Both batsman were scoring at will and put on an 83 run partnership before Ray Atkinson was surprisingly run out, with both Queensland and WA left pondering the decision. However at 3 for 101 in the 12th over, Queensland were well on their way to victory. The Queensland batsman continued to plunder the WA attack losing only one more wicket on their way to a big victory. Queensland brought up the winning runs only four wickets down in the 27th over. A comprehensive victory and a great boost to their overall run rate which was going to be needed if they were to win the tournament.



#### ANZPCC Adelaide 12-19 November 2016 cont ..

The end of days play saw all teams congregating at the Glenelg Cricket club for the contesting of the 3rd Razor Cup. Queensland were the current champions and had held the title since the Cups' inception. Finishing third, the victory went to the Kiwis and for the first time ever Queensland relinquished the cup.

### DAY Three 15 November

ay three of the tournament saw Queensland take on tournament hosts and favourites South Australia. The SACA's had stacked their team with numerous first grad batsmen and bowlers and having the home ground was definitely working to their advantage. With their opening batsman scoring centuries in his previous two matches it was vital that Queensland put the brakes on him and the rest of the team if they were any chance of knocking off the hosts. Queensland lost yet another toss and were made to bowl. But with a plan in mind, Queensland opened the bowling with the gentle spin of Shane Turner who had been bowling extremely well. With spin from one end and Peter Reimers bowling with pace from the other end, Queensland were confident with their bowling plan and just needed to execute it. Reimers struck in his second over and then followed it up with two more wickets in his third and fifth overs. Turner bowling at the other end totally dried up the runs and claimed his first scalp in his third over. The runs weren't flowing and the wickets were falling but the danger man for South Australia was still at the crease and while he was still there, anything was possible. Turner then stepped up again and in his 7th over, the SACA's opening bat attempted a lofted drive back over the bowlers head. This resulted in an excellent

The plan had been executed perfectly and the boys were very happy with their achievements. The innings was not done yet though and the SACA's were favourites for a reason. The remaining batsman set about seeing out the overs and setting a total for Queensland to chase. Although Queensland kept claiming wickets through the previously undiscovered leg spin

catch (chest mark) by returning former skipper

Wayne Clayton to send him on his way. After 14

overs the SACA's were 5 for 53 and in real trouble

with their opening bat having scored 44 of those



Photo picturing: Det Sgt Ray Atkinson

Photo picturing: former Sgt Matt Gill



talent of Matthew Gill, the runs came for the batsman until Queensland claimed the last wicket in the 44th over. South Australia all out for 153.

At the lunch interval the Queensland team knew the job was only half done. They also knew that a victory in this match would see them in an excellent position to claim the Championship trophy.

The SACA's opened with their strike bowler who had previous first class experience and also played with the Adelaide Strikers in the Big Bash league, having bowled at speeds up to 148kmh! He claimed his first wicket with the fourth ball of his first over. Not the ideal start for Queensland but there was a long way to go. Peter Reimers joined Paul Bonney at the crease and the pair were focused on chasing down the total. Both batsman were playing well and trying to hit the opening bowler out of the attack. Looking in good form, Reimers was dismissed for 23 after the bowler held onto a sharp reflex chance. Queensland were 2 down but at 56 after only 7 overs they were still confident.



#### ANZPCC Adelaide 12-19 November 2016 cont ..

Ray Atkinson joined Bonney at the crease and when Bonney brought up his 50 in the 14th over the Queenslanders were well and truly on track and heading for a big victory. Unfortunately Bonney fell two runs later and with that came a mini collapse with the next three batsman falling without bothering the scorer. In his first tournament, new wicket keeper batsman Matt Hendry joined Razor in the middle determined to hold up an end whilst Razor chased down the runs. The pair were batting extremely well and took the score to 6 for 129 in the 30th over. The boys only needed 15 runs from 15 overs to secure a comprehensive victory.

The SACA's with any chance of victory slipping through their fingers reached out again to their opening bowler. With the first ball of his 6th over he trapped Hendry in front and sent him on his way for a solid 14 and his job to hold up an end had been done very well. With three wickets in hand Queensland were still confident. Less so after the next ball of the over also found the edge of the bat which the keeper gratefully accepted and sent the batsman on his way. On a hat trick, the bowler charged in for his third delivery, which was a full pitched yorker and sent the bails flying. The bowler had his hat trick, Queensland had lost 3 for 0 and were still 15 runs short of victory with one wicket in hand, and Razor stranded at the non-strikers end. Enter the Queensland number 11, with the task of seeing off a fired up bowler and trying to maintain his wicket long enough to get the winning runs. The bowler charged in, the batsman faced up and the crowd heard the sound of the ball smashing into the stumps and the SACA's cheering. The bowler claimed a double hat trick, four wickets in four balls.

Queensland had lost 5 for 0 to be all out for 129 ensuring they lost the unlosable and destroyed any hope they had of claiming the title. With an innings that saw 7 ducks the Queensland boys were wondering how they had let it slip away, but celebrated the match in the right spirit til all hours.



Photo picturing: Det Sgt Col Harvey

### Rest Day

Wednesday saw the Queenslanders have the bye. With some of the team electing to rest their fatigued bodies or take the opportunity to get a massage on their aching muscles. Other members decided it was a great chance to sample some of what South Australia has to offer and took part in a wine tour throughout the Barossa Valley. It was a great day enjoyed by all with the highlight of the day being the private tour undertaken at Penfolds winery capped off with a tasting of a 1983 bottle of Grange – thanks Gilly!

### DAY FIVE 17 November

Day five of the tournament saw Queensland take on the AFP at Marion oval. The newcomers had yet to record a victory and with no chance of winning the tournament, Queensland took the opportunity to give some of their fringe players a run and tinker with the bowling order.

Queensland finally won a toss and on a stinking hot day and small ground took the opportunity to have a bat. The team got off to a solid start but lost their first wicket, Life Member Colin Frederick Harvey, in the fourth over with the score on 39. This brought Reimers to the crease to team up with Paul Bonney. The pair set about totally dismantling the AFP attack and appeared to be having a competition with each other to see who could hit the biggest six.



#### ANZPCC Adelaide 12-19 November 2016 cont ..

This competition intensified with both players closing in fast on a century and it was a race to see who would get to the milestone first. Bonney in his chase for glory was dismissed for 90 when he danced down the pitch looking to launch the spinner back over his head but was deceived by the spin and was stumped. A great innings though as Queensland reached 2/137 in the 14th over.

The runs kept coming though and another partnership then developed between Reimers and Atkinson both players continued to tear apart the AFP attack with the ball sailing over the boundary with relentless monotony. After a flurry of big sixes, Atkinson was eventually dismissed for 83 caught on the boundary. Reimers however managed to carry his bat and at the end of the 45 overs Queensland had amassed 416 runs with Reimers unbeaten on 160.

Queensland were confident, but on a small ground anything was possible and with the temperature pushing 38 degrees it was going to be a long afternoon in the field. Queensland opened the bowling with a couple of change bowlers and the AFP got off to a great start, making it to 87 in the 15th over before they lost their first wicket. They then made it to 110 before they lost their next wicket but after that the wickets began to fall at regular intervals. The opening batsman for the AFP however maintained his composure and continued to punish any loose deliveries accumulating 83 before he was brilliantly run out by a handy



Photo picturing: Sgt Phil Bell



Photo picturing: former S/C Dan Field

piece of fielding with a direct hit finding him well short of his ground. The AFP were ultimately all out in the 43rd over for 232.

Dan Field for Queensland provided a couple of highlights for the day. Apart from bowling 21 wides in his 9 over spell, five coming in one over, he also attained a unique double. Fieldy managed to score a 6 whilst batting and also give away a 6 while bowling with neither ball going over the boundary on the full – overthrows whilst batting and throwing the ball at the fielding helmet whilst bowling! Not an easy feat to achieve and only someone like Fieldy could do it.

#### DAY six 18th November

The final match of the tournament saw Queensland take on old rivals - the Kiwis - at Park 25. This match is always played in good spirits but is extremely competitive, with both teams keen to get the edge over each other. With neither side a chance of winning the tournament a decision was made to make the game a 20/20 match so that there would be an early finish to the day giving players time to prepare for the closing function.

Queensland won the toss and elected to bat. The opening batsman were on fire early and raced to 86 after only 7 overs before they lost their first wicket. After that the scoring slowed a little however the boys continued to swing. Runs came but so did the wickets. Bonney and Reimers got the scoreboard ticking over again reaching 62 and 42 respectively. However the continuous loss of wickets kept stifling any momentum. At the end of the 20 overs, Queensland had reached 9 for 186. A very competitive total which meant the Kiwis were going to have to work hard for a victory.

New Zealand got off to the perfect start racing to 33 in the third over before then losing 2 wickets which put the brakes on things. After 10 overs they had reached 3 for 98 and were on track for a victory. Queensland knew they had to take wickets if they wanted to win. They managed to grab a couple more but the Kiwis weren't going to give up. The Kiwis were on track when they lost their fifth wicket in the 15th over with the score on 147. Needing 40 runs in the final 5 overs, to secure a victory the pressure was on. The Kiwis maintained their composure and weren't going to let it come down to the last over. With the final ball of the 19th over they hit the winning runs to snatch a victory.

#### CLOSING

With the Championships completed all that was left was for the teams to attend the closing function at the historic Adelaide oval. A magnificent setting with all teams making the most of the location posing for photographs under the scoreboard in the fading afternoon light.

The teams were kept entertained at dinner by guest speaker and former Australian wicket keeper Wayne Phillips regaling all with amusing anecdotes of his time as a player and coach for Australia and South Australia.

The function saw the crowning of South Australia as the winners of the tournament and the naming of the combined ANZPCC team. Two Queensland players Peter Reimers and Paul Bonney were rewarded for their excellent efforts throughout the tournament by being named in the team. New South Wales were then announced as the host for the next tournament in 2018.

Another successful ANZPCC tournament was completed with all teams partaking in some fantastic cricket and enjoying some great fellowship, renewing old acquaintances and forging new friendships. The tournament was played in great spirits and enjoyed by all.

Particular thanks goes out to the following organisations who assisted the Queensland Police Cricket Association with vital support to attend these Championships:

- Queensland Police Union of Employees
- Queensland Police Sporting Association
- Ostwald Brothers
- Total Contract Services

- South City Mazda
- MCG Legal
- Multitrade
- Zarraffa's Coffee Southport

Written by Detective Sergeant Brooke Williams, Task Force Maxima, State Crime Command



## EQUESTRIAN



### The Ap and ES Games Equestrian Events QSEC Queensland

The Equestrian Events were a highlight of the Ap and Es Games of 2016. Some of the countries best competitors came out and displayed their talents.

The events were held at QSEC Caboolture with outstanding organisation and execution from staff and volunteers.

All personnell from Police, Fire Services, Ambulance and other Volunteer Emergency Services from Australia, New Zealand, Papua New Guinea and the Pacific Islands were eligible to compete.

The event ran from Tuesday October 11th to Thursday October 13th 2016.

Spectators were encouraged to come and check out the action on all competition days and as a result it was a great turn out with events, stalls and food and refreshments.

A big shout out to OzShots Photography for some great images of the events.

Visit their websit at

www.ozshotz.com.au

The Ap and ES Games Equestrian Results can be viewd at:

www.nominate.com.au/equestdn/Results.aspx









## EQUESTRIAN

### The Ap and ES Games Equestrian Champions Emperors Gold & Golden Halo

The very talented Yvette Vlies. She competed two horses over the weekend of equestrian events, palomino quarter horse brother and sister.

Emperors Gold is a stunning Quarter
Horse Stallion who had some success
over competition: winning the adult handler
and rider class for her age group, winning
the Gold Medal for Medium level dressage
winning Quarter Horse stallion and Dilute
Stallion and getting the Gold Medal for
Dilute Exhibit. Not to be shown up by her
big brother, Golden Halo, only 4 years of
age had some lovely success in the Show
and Western Program including winning the
Dilute Mare class and recieving the Bronze
Medal for Dilute Exhibit. Yvette also tirelessly
scored and helped for the entire weekend.
Congratulations Yvette!!

The Ap and ES Games Equestrian Results can be viewd at https://www.nominate.com.au/equestdn/Results.aspx









#### Results - Show Horse

#### **Led Show Pony under 14hh**

Rider no#	<b>Rider Name</b>	Horse	Place
049	Nicole Linton	ODIN PARK CHINA DOLL	1st

Gold Medal Led Show Pony or Galloway - Lisa Dalmau - SHINDIG - QLD

Silver Medal Led Show Pony or Galloway - Nicole Linton - ODIN PARK CHINA DOLL - QLD

Bronze Medal Led Show Pony or Galloway - Hayley Bowman - SHEZA HILLBILLY - QLD

#### Led small Hack - 15hh & under 16hh

Rider no#	<b>Rider Name</b>	Horse	Place
032	Lisa Dalmau	RENDEZVOUS	1ST
011	Jenean Cooper	PURELY GOSSIP	2ND
025	Rebecca Bates	WPH ISABELLA	3RD
004	Linda Smith	FORBES	4TH
073	Yvette Vlies	GOLDEN HALO	4TH
016	Amber Windle	BYALEE BRONZE	4TH

Gold Medal Led Show Hack - Lisa Dalmau - RENDEZVOUS - QLD

Silver Medal Led Show Hack - Jenean Cooper - PURELY GOSSIP - QLD

Bronze Medal Led Show Hack - Linda Smith - ALL THE TALK - QLD

Supreme Led Show Horse - Lisa Dalmau - RENDEZVOUS - QLD

#### Led Hunter Pony or Galloway 14hh & under 14.2hh

Rider no#	<b>Rider Name</b>	Horse	Place
028	Belinda Worthingt	on ALOHA STAR TREK	1st
020	Lorraine Dutton	TYDEPARKOAKIE	2nd
029	Natalie Cole	CRACK THE CASH	3rd
030	Natalie Cole	CHARISMATIC CABERET	Γ 4th

#### Led Galloway 14 & ne 15hh

Rider no#	Rider Name	Horse	Place
033	Lisa Dalmau	SHINDIG	1ST
052	Hayley Bowman	SHEZA HILLBILLY	2ND
051	Donna Gilliland	TINDARRA EVENING LILY	3RD
040	Hayley Mcdonnel	l PEPPA	4TH

Led large Hack - 16hh +

Rider no#	<b>Rider Name</b>	Horse	Place
005	Linda Smith	ALL THE TALK	1st
067	Lisa Shilton	SAM	2nd
006	Leanne Dalton	LEXHIBITION	3rd
015	Helen m Ridge	MONI	4th



#### Led small Hunter Hack 15hh & under 16hh

Rider no#	Rider Name	Horse	Place
010	Kelli Adams	KELS HUGO BOSS	1ST
044	Stacey Mowlem	KPM RACKETEER	2nd
008	Yvette Vlies	EMPERORS GOLD	3rd
065	Paula Winkel	LITTLEROCK DYNASTY	4th
026	Jaimie Reardon	ASHAM SWAGMAN	5th
055	Amber Windle	SPOT THE CROWN	6th

Gold Medal Led Hunter Pony or Galloway - Belinda Worthington - ALOHA STAR TREK - QLD

Silver Medal Led Hunter Pony or Galloway - Lorraine Dutton - TYDEPARKOAKIE - NSW

Bronze Medal Led Hunter Pony or Galloway - Natalie Cole - CRACK THE CASH - QLD

#### Led large Hunter Hack 16hh+

Rider no#	Rider Name	Horse	Place
042	Jenean Cooper	KAYJAE TOUCH OF FROST	1st
003	Linden Knight	CASTLE ROCK RENEGADE	2nd
024	Rebecca Bates	IMMENHOF FAME	3rd
074	Melissa Willmot	WILLOW	4th
022	Brianna Wolff	BENEFACTION	5th
037	Michelle Spiteri	ARALUEN GOLD	6th

**Gold Medal Led Hunter Hack** 

- Jenean Cooper

- KAYJAE TOUCH OF FROST - QLD

Silver Medal Led Hunter Hack - Kelli Adams - KELS HUGO BOSS - NSW

Bronze Medal Led Hunter Hack - Linden Knight - CASTLE ROCK RENEGADE - NSW

**Supreme Led Hunter Horse** 

- Jenean Cooper - KAYJAE TOUCH OF FROST - QLD

#### **Adult Handler 18-29yrs**

Rider no#	Rider Name	Horse	Place
037	Michelle Spiteri	ARALUEN GOLD	1st
052	Hayley Bowman	SHEZA HILLBILLY	2nd
040	Hayley Mcdonnell	PEPPA	3rd
007	Emma Ireland	RAIN SHADOW	4th

#### **Adult handler 30-39yrs**

Rider no#	<b>Rider Name</b>	Horse	Place
029	Natalie Cole	CRACK THE CASH	1st
074	Melissa Willmot	WILLOW	2nd
044	Stacey Mowlem	KPM RACKETEER	3rd
003	Linden Knight CA	STLE ROCK RENEGADE	4th
016	Amber Windle	BYALEE BRONZE	4th
054	Yvette Tarrier	EBONY	4th

### Results - Show Horse cont.

#### **Adult Handler 40-49yrs**

Rider no#	<b>Rider Name</b>	Horse	<b>Place</b>
032	Lisa Dalmau	RENDEZVOUS	1st
010	Kelli Adams	KELS HUGO BOSS	2nd
011	Jenean Cooper	PURELY GOSSIP	3rd
028	Belinda Worthing	ton ALOHA STAR TREK	4th
026		ASHAM SWAGMAN	5th
051	Donna Gilliland 1	TINDARRA EVENING LILY	6th

#### **Adult Handler 50+yrs**

<b>Rider no#</b> 008 020 015	Rider Name	Horse	Place
	Yvette Vlies	EMPERORS GOLD	1st
	Lorraine Dutton	TYDEPARKOAKIE	2nd
	Helen m Ridge	MONI	3rd

#### Led Pony/Galloway- Bred to type

Rider no#	<b>Rider Name</b>	Horse	Place
033	Lisa Dalmau	SHINDIG	1st
028	Belinda Worthingt	on ALOHA STAR TREK	2nd
029	Natalie Cole	CRACK THE CASH	3rd
052	Hayley Bowman	SHEZA HILBILLY	4th
020	Lorraine Dutton	TYDEPARKOAKIE	4th
051	Donna Gilliland	TINDARRA EVENING LILY	′ 4th
029	Natalie Cole	CRACK THE CASH	3rd

#### Led small hack-ne 16hh- Bred to type

Rider no#	<b>Rider Name</b>	Horse	Place
032	Lisa Dalmau	RENDEZVOUS	1st
044	Stacey Mowlem	KPM RACKETEER	2nd
025	Rebecca Bates	WPH ISABELLA	3rd
016	Amber Windle	BYALEE BRONZE	4th
026	Jaimie Reardon	ASHAM SWAGMAN	5th

#### Led large hack (16hh ne 16.2hh) - Bred to type

Rider no#	<b>Rider Name</b>	Horse	Place
074	Melissa Willmot	WILLOW	1st
015	Helen m Ridge	MONI	2nd

#### Led Large Hack (16.2hh and over) Bred to type

Rider no#	Rider Name	Horse	Place
005	Linda Smith	ALL THE TALK	1st
006	Leanne Dalton	LEXHIBITION	2nd

#### Led unregistered/unknown breed Pony/Galloway

Rider no#	Rider Name	Horse	Place
040	Hayley Mcdonnell	PEPPA	1st

#### Led unregistered /unknown breed Hack

Rider no#	Rider Name	Horse	Place
010	Kelli Adams	KELS HUGO BOSS	1st
003	Linden Knight CA	ASTLE ROCK RENEGADE	2nd
054	Yvette Tarrier	EBONY	3rd
037	Michelle Spiteri	ARALUEN GOLD	4th

#### **Best Presented Ridden Pony**

Rider no#	<b>Rider Name</b>	Horse	<b>Place</b>
049	Nicole Linton	ODIN PARK CHINA DOLL	1st

#### **Best Presented Ridden small Hack**

Rider no#	Rider Name	Horse	Place
032	Lisa Dalmau	RENDEZVOUS	1st
011	Jenean Cooper	PURELY GOSSIP	2nd
025	Rebecca Bates	WPH ISABELLA	3rd
007	Emma Ireland	RAIN SHADOW	4th

#### **Best Presented Ridden Galloway**

Rider no#	Rider Name	Horse	<b>Place</b>	
033	Lisa Dalmau	SHINDIG	1st	
028	Belinda Worthingto	on ALOHA STAR TREK	2nd	
035	Erin Mcdonall	FAYT	3rd	
051	Donna Gilliland TI	NDARRA EVENING LILY	4th	
040	Hayley Mcdonnell	PEPPA	4th	
029	Natalie Cole	CRACK THE CASH	4th	

#### **Best Presented Ridden Large Hack**

Rider no#	Rider Name	Horse	Place
042	Jenean Cooper K	AYJAE TOUCH OF FROST	1st
005	Linda Smith	ALL THE TALK	2nd
015	Helen m Ridge	MONI	3rd
029	Natalie Cole	CRACK THE CASH	4th

#### **SERVICE TURNOUT/UNIFORM U/S**

Rider no#	Rider Name	Horse	Place
037	Michelle Spiteri	ARALUEN GOLD	1st
020	Lorraine Dutton	TYDEPARKOAKIE	2nd
003	Linden Knight	CASTLE ROCK RENEGADE	3rd
026	Jaimie Reardon	ASHAM SWAGMAN	4th
016	Amber Windle	BYALEE BRONZE	4th
067	Lisa Shilton	SAM	4th
006	Leanne Dalton	LEXHIBITION	4th
010	Kelli Adams	KELS HUGO BOSS	4th
068	Simon Shilton (	Oxford Oaks Mayhem in Motio	on 4th

#### **Novice Show Pony or Galloway**

Rider no#	Rider Name	Horse	Place
029	Natalie Cole	CRACK THE CASH	1st
040	Hayley Mcdonne	II PEPPA	2nd
049 052	Nicole Linton C	DDIN PARK CHINA DOLL	3rd 4th

### 27

## EQUESTRIAN RESULTS



#### Results - Show Horse cont.

#### **Novice small Show Hack**

Rider no#	<b>Rider Name</b>	Horse	Place
025	Rebecca Bates	WPH ISABELLA	1st
007	Emma Ireland	RAIN SHADOW	2nd
051	Donna Gilliland	TINDARRA EVENING LILY	3rd
021	Simon Shilton O	XFORD OAKS MAYHEM IN MO	TION 4th
073	Yvette Vlies	GOLDEN HALO	5th

#### **Gold Medal Novice Show Horse**

- Linda Smith - ALL THE TALK - QLD

#### **Silver Medal Novice Show Horse**

- Erin Mcdonall - WOODBURY JUST MAGIC - NSW

#### **Bronze Medal Novice Show Horse**

- Rebecca Bates - WPH ISABELLA - QLD

#### **Novice Small Hunter Hack**

Rider no#	Rider Name	Horse	Place
010	Kelli Adams	KELS HUGO BOSS	1st
044	Stacey Mowlem	KPM RACKETEER	2nd
026	Jaimie Reardon	ASHAM SWAGMAN	3rd
031	Christie Critchley	FALCON	4th
065	Paula Winkel L	ITTLEROCK DYNASTY	4th
043	Brenda Jones OX	FORD OAKS CANTERVILLE (	GHOST 4th

#### **Gold Medal Novice Show Hunter**

- Kelli Adams - KELS HUGO BOSS - NSW

#### **Silver Medal Novice Show Hunter**

- Stacey Mowlem - KPM RACKETEER - QLD

#### **Bronze Medal Novice Show Hunter**

- Rebecca Bates - IMMENHOF FAME - QLD

#### **Open large Show Hack**

Ride	r no#	<b>Rider Name</b>	Horse	Place
036		Erin Mcdonall	WOODBURY JUST MAGIC	1st
005		Linda Smith	ALL THE TALK	2nd
006		Leanne Dalton	LEXHIBITION	3rd
015		Helen m Ridge	MONI	4th
067		Lisa Shilton	SAM	4th

#### **Open Small Hunter Hack**

Rider no#	<b>Rider Name</b>	Horse	Place
010	Kelli Adams	KELS HUGO BOSS	1st
044	Stacey Mowlem	KPM RACKETEER	2nd
031	Christie Critchley	FALCON	3rd
026	Jaimie Reardon	ASHAM SWAGMAN	4th
043	Brenda Jones OXI	FORD OAKS CANTERVIL	LE GHOST 5th

#### **Novice large Show Hack**

Rider no#	Rider Name	Horse	Place
005	Linda Smith	ALL THE TALK	1st
036	Erin Mcdonall WO	ODBURY JUST MAGIC	2nd
006	Leanne Dalton	LEXHIBITION	3rd
015	Helen m Ridge	MONI	4th
056	Carolyn Emerson	DELPHI	DNP

#### **Novice Show Hunter Pony or Galloway**

Rider no#	Rider Name	Horse	Place
028	Belinda Worthington	ALOHA STAR TREK	1st
020	Lorraine Dutton	TYDEPARKOAKIE	2nd

#### **Novice Large Hunter Hack**

Rider no#	<b>Rider Name</b>	Horse	<b>Place</b>
024	Rebecca Bates	IMMENHOF FAME	1st
003	Linden Knight	CASTLE ROCK RENEGADE	2nd
074	Melissa Willmot	WILLOW	3rd
047	Elizabeth Bartel	MEMMIE	4th
022	Brianna Wolff	BENEFACTION	4th

#### **Open Show Pony or Galloway**

Rider no#	<b>Rider Nam</b>	e Horse	Place
033	Lisa Dalmau	SHINDIG	1st
049	Nicole Linton	ODIN PARK CHINA DOLL	2nd
035	Erin Mcdonall	FAYT	3rd

#### **Open small Show Hack**

Rider no#	Rider Name	Horse	Place
032	Lisa Dalmau	RENDEZVOUS	1st
011	Jenean Cooper	<b>PURELY GOSSIP</b>	2nd
025	Rebecca Bates	WPH ISABELLA	3rd
007	Emma Ireland	RAIN SHADOW	4th

#### **Gold Medal Open Show Horse**

- Lisa Dalmau - RENDEZVOUS - QLD

#### **Silver Medal Open Show Horse**

- Erin Mcdonall - WOODBURY JUST MAGIC - NSW

#### **Bronze Medal Open Show Horse**

- Lisa Dalmau - SHINDIG - QLD

#### Supreme Open Show Horse - Lisa Dalmau

- RENDEZVOUS - QLD

#### **Open Show Hunter Pony or Galloway**

Rider no#	Rider Name	Horse	Place
028	Belinda Worthington	ALOHA STAR TREK	1st
020	Lorraine Dutton	TYDEPARKOAKIE	2nd
029	Natalie Cole	CRACK THE CASH	3rd

#### Results - Show Horse cont.

#### **Open Large Hunter Hack**

Rider no#	Rider Name	e Horse	Place
042	Jenean Cooper	KAYJAE TOUCH OF FROST	1st
003	Linden Knight	CASTLE ROCK RENEGADE	2nd
024	Rebecca Bates	IMMENHOF FAME	3rd
008	Yvette Vlies	EMPERORS GOLD	4th
074	Melissa Willmot	WILLOW	5th

#### **Gold Medal Open Show Hunter**

- Jenean Cooper - KAYJAE TOUCH OF FROST - QLD

#### Silver Medal Open Show Hunter

- Kelli Adams - KELS HUGO BOSS - NSW

#### **Bronze Medal Open Show Hunter**

- Belinda Worthington - ALOHA STAR TREK - QLD

#### **Supreme Open Show Hunter**

- Kelli Adams - KELS HUGO BOSS - NSW

#### Lady rider 40-49yrs

Rider no#	<b>Rider Name</b>	Horse	Place
010	Kelli Adams	KELS HUGO BOSS	1st
042	Jenean Cooper	TBA	2nd
050	Donna Gilliland	PEPPYS MOONDANCE	3rd
065	Paula Winkel	LITTLEROCK DYNASTY	4th
026	Jaimie Reardon	ASHAM SWAGMAN	4th
067	Lisa Shilton	SAM	4th

#### **Gold Medal Rider Ring 1**

- Kelli Adams - KELS HUGO BOSS - NSW

#### Silver Medal Rider Ring 1

- Jenean Cooper - KAYJAE  $\bar{}$  TOUCH OF FROST - QLD

#### Bronze Medal Rider Ring 1

- Michelle Spiteri - ARALUEN GOLD - NSW

#### Gold Medal Rider Ring 2

- Erin Mcdonall - WOODBURY JUST MAGIC - NSW

#### Silver Medal Rider Ring 2

- Linden Knight - CASTLE ROCK RENEGADE - NSW

#### **Bronze Medal Rider Ring 2**

- Yvette Vlies - EMPERORS GOLD - QLD

#### Supreme Rider

• Erin Mcdonall - WOODBURY JUST MAGIC - NSW

#### **Best educated Large Hack**

Rider no#	<b>Rider Name</b>	Horse	<b>Place</b>
003	Linden Knight CA	STLE ROCK RENEGADE	1st
037	Michelle Spiteri	ARALUEN GOLD	2nd
015	Helen m Ridge	MONI	3rd

#### **Pleasure Pony or Galloway**

Rider no#	Rider Name	Horse	Place
020	Lorraine Dutton	TYDEPARKOAKIE	1st
052			2nd
019	Riana Murray WAI	RRALEE SCOOTS BUNDY BEAF	R 3rd

#### Lady rider 18-29yrs

Rider no#	<b>Rider Name</b>	Horse	Place
040	Hayley Mcdonnell	PEPPA	2nd
037	Michelle Spiteri	ARALUEN GOLD	1st
019	Riana Murray WARI	RALEE SCOOTS BUN	DY BEAR 3rd

#### Lady rider 30-39yrs

Rider no#	<b>Rider Name</b>	Horse	Place
036	Erin Mcdonall W	OODBURY JUST MAGIC	1st
003	Linden Knight C	ASTLE ROCK RENEGADE	2nd
024	Rebecca Bates	IMMENHOF FAME	3rd
029	Natalie Cole	CRACK THE CASH	4th
047	Elizabeth Bartel	MEMMIE	5th
074	Melissa Willmot	WILLOW	6th

#### Lady rider 50yrs+

Rider no#	<b>Rider Name</b>	Horse	Place
008	Yvette Vlies	<b>EMPERORS GOLD</b>	1st
020	Lorraine Dutton	TYDEPARKOAKIE	2nd
015	Helen m Ridge	MONI	3rd

#### Gentleman Rider - 18+

Rider no#	Rider Name	Horse	Place
068	Simon Shilton OXFORD	OAKS MAYHEM IN MO	OTION 1st

#### **Best educated Pony or Galloway**

Rider no#	Rider Name	Horse	Place
028	Belinda Worthington	ALOHA STAR TREK	1st
040	Hayley Mcdonnell	PEPPA	2nd

#### **Best educated Small Hack**

Rider no#	<b>Rider Name</b>	Horse	Place
011	Jenean Cooper	PURELY GOSSIP	1st

#### Pleasure Large Hack 16.2hh and over

Rider no#	Rider Name	Horse	Place
037	Michelle Spiteri	ARALUEN GOLD	1st
015	Helen m Ridge	MONI	2nd



#### Results - WESTERN

#### **Halter Classes**

#### **QUARTER HORSE**

Rider no# 008	Rider Name Yvette Vlies	<b>Horse</b> EMPERORS GOLD	Place 1st
<b>Rider no#</b> 050 029 073		Horse PEPPYS MOONDANCE CRACK THE CASH GOLDEN HALO	Place 1st 2nd 3rd
<b>Rider no#</b> 046 030	, ,	Horse CHIPS TEXAS RHYTHUM CHARISMATIC CABERET	Place 1st 2nd

#### **Gold Medal Quarter Horse**

- Kimberley Lyons - CHIPS TEXAS RHYTHUM - QLD

#### **Silver Medal Quarter Horse**

- Donna Gilliland - PEPPYS MOONDANCE - QLD

#### **Bronze Medal Quarter Horse**

- Yvette Vlies - EMPERORS GOLD - QLD

#### **APPALOOSA**

Rider no# 060	<b>Rider Name</b> Katrina Lewis	<b>Horse</b> AWELUMINOUS	Place 1st	Rider no# 008	Rider Name Yvette Vlies	EMF
<b>Rider no#</b> 061 034	Rider Name Katrina Lewis Annette Ryan ORE	Horse OH SO SUBTLE EGON PARK PRINCE MI	Place 1st IDAS 2nd	<b>Rider no#</b> 025 073	Rider Name Rebecca Bates Yvette Vlies	WF GC
Rider no#	Rider Name	Horse	Place	Rider no#	Rider Name	CHAR

1st

2nd

**Gold: Katrina Lewis** Silver: Katrina Lewis **Bronze: Annette Ryan** 

#### **OTHER BREED**

042

044

<b>Rider no#</b> 060 001	<b>Rider Name</b>	Horse	Place
	Katrina Lewis	AWELUMINOUS	1st
	Brad Ryan	RHEEBA	2nd
<b>Rider no#</b> 061 028 015 003 010 020	Rider Name Katrina Lewis Belinda Worthing Helen m Ridge Linden Knight Kelli Adams Lorraine Dutton	Horse OH SO SUBTLE gton ALOHA STAR TREK MONI CASTLE ROCK RENEGADE KELS HUGO BOSS TYDEPARKOAKIE	Place 1st 2nd 3rd DNR DNR

Jenean Cooper KAYJAE TOUCH OF FROST

Stacey Mowlem KPM RACKETEER

**Gold: Katrina Lewis** Silver: Katrina Lewis **Bronze: Belinda Worthington** 

#### **PAINT**

07	i <b>der no#</b> 7	Lynette Dunn	Horse CHECKBOOK	Place 1st
<b>R</b>	ider no#	Rider Name	Horse	Place
04	15	Stacey Mowlem	DAYTONA SWEET CHIP	1st

Rider no#	<b>Rider Name</b>	Horse	Place
042	Jenean Cooper k	CAYJAE TOUCH OF FROST	1st
044	Stacey Mowlem	KPM RACKETEER	2nd

#### **Gold Medal Paint**

- Stacey Mowlem - DAYTONA SWEET CHIP - QLD

#### **Silver Medal Paint**

- Jenean Cooper - KAYJAE TOUCH OF FROST - QLD

#### **Bronze Medal Paint**

- Lynette Dunn - CHECKBOOK - QLD

#### **DILUTE**

Rider no#	Rider Name	Horse	Place
<b>Rider no#</b> 025 073	Rider Name Rebecca Bates Yvette Vlies	<b>Horse</b> WPH ISABELLA GOLDEN HALO	Place DNR 1st
008	Yvette Vlies	EMPERORS GOLD	1st

CHARISMATIC CABERET DNR 016 Amber Windle **BYALEE BRONZE** 2nd Belinda Worthington ALOHA STAR TREK 1st

**Gold: Yvette Vlies Silver: Belinda Worthington Bronze: Yvette Vlies** 



#### Results - WESTERN

#### **Showmanship at Halter Classes**

#### Class 92 - Beginner

Rider no#	<b>Rider Name</b>	Horse	Place
051	Donna Gilliland	TINDARRA EVENING LILY	DNR
020	Lorraine Dutton	TYDEPARKOAKIE	DNR
044	Stacey Mowlem	KPM RACKETEER	1ST
066	Tracey Charles	OBSESSED TO PARR T	2ND
050	Donna Gilliland	PEPPYS MOONDANCE	3RD
029	Natalie Cole	CRACK THE CASH	4TH
040	Hayley Mcdonn	ell PEPPA	5TH
015	Helen m Ridge	MONI	6TH
055	Amber Windle	SPOT THE CROWN	SCR
003	Linden Knight	CASTLE ROCK RENEGADE	DNR

#### Class 93 - Open

Rider no#	Rider Name	Horse	Place
060	Katrina Lewis	AWELUMINOUS	1ST
034	Annette Ryan ORE	GON PARK PRINCE MIDAS	2ND
046	Kimberley Lyons	CHIPS TEXAS RHYTHUM	3RD
028	Belinda Worthingt	on ALOHA STAR TREK	4TH
061	Katrina Lewis	OH SO SUBTLE	DNR

#### **Hunter in Hand**

#### Class 94 - Junior horse

Rider no#	Rider Name	Horse	Place
061	Katrina Lewis	OH SO SUBTLE	1st
045	Stacey Mowlem	DAYTONA SWEET CHIP	2nd
060	Katrina Lewis	AWELUMINOUS	3rd
066	Tracey Charles	OBSESSED TO PARR T	4th
020	Lorraine Dutton	Tyde Park Oakie	5th
073	Yvette Vlies	GÖLDEN HALO	scr
026	Jaimie Reardon	ASHAM SWAGMAN	scr

### Class 95 – Senior horse

Rider no#	Rider Name	Horse P	lace
042	Jenean Cooper	KAYJAE TOUCH OF FROST	1s
044	Stacey Mowlem	KPM RACKETEER	2nd
003	Linden Knight	CASTLE ROCK RENEGADE	3rd
034	Annette Ryan O	REGON PARK PRINCE MIDAS	4th
046	Kimberley Lyons	CHIPS TEXAS RHYTHUM	5th
029	Natalie Cole	CRACK THE CASH	6th
015	Helen m Ridge	MONI	7th
028	Belinda Worthing	ton ALOHA STAR TREK	scr
055	Amber Windle	SPOT THE CROWN	scr

#### **Hunter under Saddle**

#### Class 96 – Beginner

Rider no#	Rider Name	Horse	Place
055	Amber Windle	SPOT THE CROWN	1st
029	Natalie Cole	Crack the Cash	2nd
026	Jaimie Reardon	ASHAM SWAGMAN	3rd
020	Lorraine Dutton	Tyde Park Oakie	4th
015	Helen m Ridge	MONI	5th
031	Christie Critchley	Falcon	6th
028	Belinda Worthingt	on ALOHA STAR TREK	scr
054	Yvette Tarrier	EBONY	scr
006	Leanne Dalton	LEXHIBITION	scr
010	Kelli Adams	KELS HUGO BOSS	scr

#### Class 97 - Junior horse

Rider no#	Rider Name	Horse	Place
073	Yvette Vlies	GOLDEN HALO	scr

#### Class 98 – Senior horse

Rider no#	<b>Rider Name</b>	Horse	Place
046	Kimberley Lyons	CHIPS TEXAS RHYTHUM	1st
042	Jenean Cooper K	AYJAE TOUCH OF FROST	2nd
044	Stacey Mowlem	KPM RACKETEER	3rd
003	Linden Knight CA	ASTLE ROCK RENEGADE	4th
034	Annette Ryan OR	EGON PARK PRINCE MIDAS	scr
031	Christie Critchley	FALCON	scr
029	Natalie Cole	CRACK THE CASH	scr

#### **Hunt seat equitation**

#### Class 99 – Beginner

Rider no#	<b>Rider Name</b>	Horse	Place
044	Stacey Mowlem	KPM Racketer	1st
003	Linden Knight	CASTLE ROCK RENEGADE	2nd
029	Natalie Cole	CRACK THE CASH	3rd
055	Amber Windle	Spot the Crown	4th
031	Christie Critchley	FALCON	5th
026	Jaimie Reardon	ASHAM SWAGMAN	7th
015	Helen m Ridge	MONI	8th
054	Yvette Tarrier	EBONY	scr
006	Leanne Dalton	LEXHIBITION	scr
016	Amber Windle	BYALEE BRONZE	scr
010	Kelli Adams	KELS HUGO BOSS	scr
073	Yvette Vlies	GOLDEN HALO	scr
028	Belinda Worthing	gton ALOHA STAR TREK	scr

#### Class 100 - Open

Rider no#	Rider Name	Horse	Place
044	Stacey Mowlem	KPM Racketer	1st
046	Kimberley Lyons	CHIPS TEXAS RHYTHUM	2nd
042	Jenean Cooper	KAYJAE TOUCH OF FROST	3rd
003	Linden Knight	CASTLE ROCK RENEGADE	scr
034	Annette Ryan C	REGON PARK PRINCE MIDAS	S scr
031	Christie Critchley	FALCON	scr
003	Linden Knight	CASTLE ROCK RENEGADE	scr
055	Amber Windle	SPOT THE CROWN	scr



#### Results - WESTERN PLEASURE

#### **Western Pleasure**

#### Class 101 - Beginner

Rider no#	Rider Name	Horse	Place
029	Natalie Cole	CRACK THE CASH	1st
003	Linden Knight CAS	TLE ROCK RENEGADE	2nd
050	Donna Gilliland PE	EPPYS MOONDANCE	3rd
040	Hayly McDonnell	Рерра	4th
016	Amber Windle	Byalee Bronze	5th
078	Joanne Stephenson	JOHNO	6th
080	Bree Jones	CHARM	7th

#### Western horsemanship

#### Class 105 - Open

Rider no#	Rider Name	Horse I	Place
046	Kimberley Lyons	CHIPS TEXAS RHYTHUM	1st
034	Annette Ryan ORE	EGON PARK PRINCE MIDAS	2nd
028	Belinda Worthingto	on ALOHA STAR TREK	DNP

#### **Ranch riding**

#### Class 106 - Beginner horse/rider

Rider no#	<b>Rider Name</b>	Horse	Place
078	Joanne Stephensor	n JOHNO	Е
012	Jo-ann Mcconnell	RUF TUCKER	1st
029	Natalie Cole	CRACK THE CASH	2nd
044	Stacey Mowlem	KPM RACKETEER	3rd
003	Linden Knight	CASTLE ROCK RENEGADE	4th
028	Belinda Worthingto	on ALOHA STAR TREK	5th
015	Helen m Ridge	MONI	6th
080	Bree Jones	CHARM	7th

#### **Western trail**

#### Class 108 - Beginner

Rider no#	Rider Name	Horse	Place
020	Lorraine Dutton	TYDEPARKOAKIE	1st
040	Hayley Mcdonnell	PEPPA	2nd
048	Elizabeth Bartel	LARRY	3rd
029	Natalie Cole	CRACK THE CASH	4th
003	Linden Knight CAS	TLE ROCK RENEGADE	5th
031	Christie Critchley	FALCON	6th

#### Reining

#### Class 111 - Beginner

Rider no#	<b>Rider Name</b>	Horse	Place
080	Bree Jones	CHARM	1st
016	Amber Windle	BYALEE BRONZE	2nd
078	Joanne Stephens	on JOHNO	3rd

#### Class 113 - Senior horse

Rider no#	<b>Rider Name</b>	Horse	Place
012	Jo-ann Mcconnell	RUF TUCKER	1st
029	Natalie Cole	CRACK THE CASH	E
080	Bree Jones	CHARM	Е

#### Class 103 - Senior horse

Rider no#	Rider Name	Horse	Place
046	Kimberley Lyons CHIP	S TEXAS RHYTHUM	1st
028	Belinda Worthington	ALOHA STAR TREK	2nd
029	Natalie Cole	CRACK THE CASH	3rd

#### Western horsemanship

#### Class 104 - Beginner horse/rider

Rider no#	<b>Rider Name</b>	Horse	Place
029	Natalie Cole	CRACK THE CASH	1st
016	Amber Windle	BYALEE BRONZE	2nd
003	Linden Knight	CASTLE ROCK RENEGADE	3rd
040	Hayley Mcdonnel	l PEPPA	4th
050	Donna Gilliland	PEPPYS MOONDANCE	5th

#### Class 107 - Open

Rider no#	Rider Name	Horse P	lace
034	Annette Ryan C	REGON PARK PRINCE MIDAS	1st
028	Belinda Worthin	gton ALOHA STAR TREK	2nd
029	Natalie Cole	CRACK THE CASH	3rd
003	Linden Knight	CASTLE ROCK RENEGADE	4th
044	Stacey Mowlem	KPM RACKETEER	5th
015	Helen m Ridge	MONI	6th

#### Class 110 - Senior horse

Rider no#	Rider Name	Horse	Place
044	Stacey Mowlem	KPM RACKETEER	6th
034	Annette Ryan OR	REGON PARK PRINCE MID.	AS 1st
046	Kimberley Lyons (	CHIPS TEXAS RHYTHUM	2nd
020	Lorraine Dutton	TYDEPARKOAKIE	3rd
050	Donna Gilliland	PEPPYS MOONDANCE	5th
003	Linden Knight C	CASTLE ROCK RENEGADE	5th

#### **Working stock horse**

#### Class 114

Rider no#	Rider Name	Horse	Place
020	Lorraine Dutton	TYDEPARKOAKIE	1st
029	Natalie Cole	CRACK THE CASH	2nd
002	Brad Ryan	LUCY	3rd
080	Bree Jones	CHARM	4th
078	Joanne Stephens	on JOHNO	5th
	•		



#### Results - WESTERN DRESSAGE

#### **Western Dressage**

#### Class 115 Western Dressage Basic Level Test 1

Rider no#	Rider Name F	lorse	<b>Place</b>
003	Linden Knight CASTLE	ROCK RENEGADE	1st
044	Stacey Mowlem KPM I	RACKETEER	2nd
012	Jo-ann Mcconnell RU	IF TUCKER	3rd
016	Amber Windle BYALE	EE BRONZE	4th
034	Annette Ryan OREGON	PARK PRINCE MIDA	S 5th
029	Natalie Cole CRA	CK THE CASH	6th

#### **Class 115 Western Dressage Basic Level 2**

Rider no#	<b>Rider Name</b>	Horse	Place
034	Annette Ryan OF	REGON PARK PRINCE MIDAS	1st
029	Natalie Cole	CRACK THE CASH	2nd

Sporting Events and Show Jumping can be found at https://www.nominate.com.au/equestdn/Results.aspx

### GOLF

### GOLF - Men's - Open - A Grade

#### GOLF - Men's - Open

**A Grade** 

Name	State	Place	Score
ROBERTSON, Duncan	QLD	1	127
BODEY, Chris	QLD	2	131
WILSON, Troy	QLD	3	136







### LAWN BOWLS







The Lawn Bowls competition had five events – three Open events, and two Novice events with an overall registration of 118 players participating. All events were strongly contested, and by end of the week, many new friendships had been formed, with promises to catch up again at other bowls events. All Australian State and Territories were represented, as well as players from New Zealand

#### What's in a Name

One of the early team registrations came from four AFP fellows – Erico Kusnandar, Gerard Cahill, Nicholas Jack and Jordan Dowling. They showed some imagination in their team name selection by calling themselves "Irritable Bowls Syndrome (IBS)". These fellows thoroughly enjoyed their time at the Games and won the Bronze medal in the Novice Fours competition. The medals were presented by Judith Wright (Sports Coordinator) – photos attached.

#### The "Tassie" Grass Cutters

The Novice section had a Ladies Police team that kept everyone in fits of laughter, and enjoyment. They were the most popular team at the Lawn Bowls - with other players and club patrons alike. The Ladies created such laughter and fun during the week, that it raised the social atmosphere for all. This typified the spirit of participation at the Games. A special award was sent to their OIC (Sgt Peter May) in Hobart, and the Police Commissioner Darren Hine arranged an afternoon tea for the Ladies to present them with their awards. Special thanks to Rowena Watling, Mel Thomas, Rebecca Wozniak, Alison Woolley and Alison Kay for your special contribution to the Games.

#### 7 Queensland Medal Winners Line up for Australian Police Bowls Championships

The Queensland Police Bowls Club (QPBC) was well represented at the AP&ES Games, and seven of the medal winners will also be playing for the Queensland team in the Australian Police Bowls Championships (APBC) at Caloundra in March 2017. Those involved are – Matt Tonkin (Singles - Gold); Dan Moore (Pairs – Gold; Singles – Bronze); Terry Little & Clint Turner (Pairs – Silver); Russell Harber & Darren Taylor (Pairs – Bronze); Neville Ingram (Fours – Bronze). Well done Queenslanders.

#### Nadine's First Win

Sergeant Nadine Webster (DCPC Yamanto) only took up bowls about a year ago, and joined the QPBC, and her local Rosewood Bowls Club. When she heard about the AP&ES Games, she thought what a great opportunity to be involved seeing that the Games were being held in her home State, Queensland. Her excitement resulted in an early registration for the Games – in all three Open events. Next, it was time to get in some practice at Rosewood – this lady was serious about the Games. A partner was found for the Pairs and a team for the Fours, and she was ready to go.

Despite not having any wins in the Pairs, she continued with enthusiasm in the Fours, where her team won their first game, but had close losses after that. Next, the Singles, and this time, Nadine was on her own, and four hard games in front of her. Regardless of the result, Nadine came off the green with the same smile on her face. And then it happened, in her second last game, Nadine had her first singles win when she beat a Victorian Corrections Officer – 9 shots to 7 and winning 6 of the 10 ends. That made her week, and she was on "cloud nine". Congratulations Nadine.

#### **Last Minute Entries**

It was late September, and registrations were about to close, and two more players were needed to make up a team. Sports Coordinator, Alex Wright contacted two QPBC members, to see if they would fill the vacancies in the Open Fours. Liz Little and Neville Ingram both agreed to play, and they were matched up with Melbourne Firies John Garvin and Chris Trevean. The end result was that they won Bronze, proving that single entries, placed into a team, can win medals.

#### **Close Finishes**

The finals series of the Open Fours event resulted in close finishes in all games. Both semi-finals games resulted in draws, needing an extra end to be played to decide winners. Then in the play-off for Bronze, it was another drawn game and an extra end before the team of Liz Little, Nev Ingram, Chris Trevean and John Garvin collected the Bronze. No one was more excited than Liz Little, as her husband Terry had already collected Silver in the Pairs.



## POWERLIFTING

### So what is powerlifting..?

Powerlifting is an individualised sport compromising of squat, bench press, and deadlift. It is training for strength using a barbell and with the three lifts combined uses virtually every muscle in the body. There are two types of powerlifting, Raw and Equipped (Means the athlete wears support equipment to lift). In competition every lifter is allowed the opportunity to attempt each lift three times and the winner is determined by the sum of their best lifts – Squat + Bench + Deadlift = Total.

I have been competing in powerlifting for 20 months now. I started out in crossfit as a way to get my fitness and strength back after having 2 girls and quickly fell in love with lifting heavy weights. I train 5 to 6 days juggling session around shifts. I have a complete set up at home so I can lift at any time. I am also coached and supported by Tempered Barbell Clun Ormeau.

In my first year of lifting I took out the Australian deadlift record twice. This year I have focused on gaining strength and made the move to move up a weight class in order to do so. I am currently ranked 4th in Australia in the 63 kilo open category. I compete under Powerlifting Australia as they are the only powerlifting body in Australia to be recognised by the Australian Sports Commission and the Australian Sports Anti-Doping Agency. In October this year I was selected on the Australia Team to represent the country at the Asia/Oceania Powerlifting Championships in Christchurch New Zealand. I will travel to New Zealand in December.



At present my totals are 145kilos for the squat, 77.5kilos for the bench press and 170kilos for the deadlift. My plan for New Zealand is to increase my current total to over 400kilos.

S/Const Heidi Kearns represented Australia at the Asia/Oceania Championships in New Zealand between December 4-11 2016.







#### Brisbane SA Open Water Championship Meet Australasian Police & Emergency Serv Games - 13/10/2016 to 14/10/2016 Results

Event 1 Man 22-	24 400 LC Meter F	roostylo	Event 3 Men 22-2	4 100 LC Meter Ba	ackstroke
		-	1 McDonald, Ryan	23 Nsw Police	1:14.73
2 Henderson, Jake	24 WA Police	4:44.43	2 Bennett, Jack	23 Victoria Police	1:24.90
McDonald, Ryan	23 Nsw Police	NS	2 Definett, Jack	23 Victoria i Olice	1.24.70
Event 1 Men 25-2	29 400 LC Meter F	reestyle	Event 3 Men 35-3	9 100 LC Meter Ba	ackstroke
		-	1 Petersen, Jeremy	35 WA Police	1:36.43
1 Watkins, Chris	29 Nsw Police	4:25.81	Fox, Adam	36 QAS	DQ
3 Southern, Trevor	25 QAS	5:07.81			
4 Weller, Ross	27 Nsw Police	6:09.98			
,				4 100 LC Meter Ba	
Event 1 Men 35.	39 400 LC Meter F	reestyle	1 Watson, Mark	41 Nsw Police	1:24.60
1 Fox, Adam	36 QAS	5:26.27	2 Hutchinson, Brad	42 St Johns	1:36.68
5 4 M 40	44 400 LC Matau F		Event 3 Men 45-4	9 100 LC Meter Ba	ckstroke
	44 400 LC Meter F	•	1 Jones, David	49 NZ Police	1:17.26
1 Watson, Mark	41 Nsw Police	5:32.02	2 Schultz, Anthony	45 CFA	1:20.62
2 Settree, Marty	41 Nsw Police	5:57.91	3 Baker, Stephen	47 Nsw Police	1:40.36
Event 1 Men 45-	49 400 LC Meter F	reestyle	Event 2 Man EO E	4 100 LC Meter Ba	مادمهمادم
1 Jones, David	49 NZ Police	5:00.71			
2 Kendall, Cox	47 QAS	6:18.80	1 Gibson, Glenn	53 Victoria Police	1:38.09
			2 Joon, Ombir	54 Cap Correction	1:56.24
	54 400 LC Meter F	•	Event 3 Men 55-5	9 100 LC Meter Ba	ckstroke
1 Belmar, Roger	51 Sls Qld	5:03.04	1 Murphy, Kenneth	55 Nsw FR	1:26.69
2 Brayley, Gary	51 QPS	5:48.38	2 Mellor, Peter	56 QPS	1:31.25
3 Wendt, Terrence	53 PSBA	6:27.08	Z Mellol, i etel	30 (2) 3	1.51.25
4 Henney, Mark	54 Nsw Police	6:46.42			
5 Jakubans, Stephen	50 WA Police	7:28.53		4 100 LC Meter Ba	
Beveridge, Bob	54 Aviation Rff	NS	1 McMurray, Bryan	63 NZ Dcs	1:56.40
Joon, Ombir	54 Cap Correction	NS			
	FO 400   C M		1 Mathews, Stephen	<b>'4 100 LC Meter Ba</b> 72 Nsw Police	2:14.27
	59 400 LC Meter F	•	i Mathews, Stephen	72 INSW I Office	2.14.27
1 Mellor, Peter	56 QPS	5:19.67		44001614	
2 Murphy, Kenneth	55 Nsw FR	6:07.76		34 100 LC Meter Ba	
Event 1 Man 40	64 400 LC Meter F	roostulo.	1 Anstee, Ron	81 Victoria Police	2:25.14
1 Cleves, Phil	60 WA Police	5:41.52	F 4 W 20	24 400 LC M-+ D	141
2 McMurray, Bryan	63 NZ Dcs	6:30.15		)-34 100 LC Meter B	
Z MCMUTTAY, DIYATI	03 INZ DCS	6.30.13	1 Nevell, Belinda	33 QPS	1:12.74
			2 Carr, Erin	34 WA Police	1:33.06
	74 400 LC Meter F		3 Hatcher, Chloe	32 Rfs Nsw	1:47.49
1 Harris, Leonard	70 SIs QId	7:00.02			
2 Gayther, Bill	72 Victoria Police	7:11.74		)-44 100 LC Meter B	
Evant 2 Waman 2	2-24 400 LC Meter	Eroostulo	1 Stewart, Donna	40 QPS	1:38.23
3 Martin, Caroline	24 WA Police	7:54.77	F 4 \ \ \ \ \ \ 4 F	. 40 400 LC M-+ D	
Event 2 Women	25-29 400 LC Meter			5-49 100 LC Meter B	
		,	1 Burns, Emma 4	6 NZ Police	1:29.61
1 Reidy, Kendall	25 NZ Police	4:52.58	2 Rowe, Janet	49 Vic Esta	2:07.60
2 Kruger, Leigh	27 PSBA	6:12.06			
	0.04.4001.6.14			)-54 100 LC Meter B	
Event 2 women 3 1 Carr, Erin	<b>0-34 400 LC Meter</b> I 34 WA Police	6:26.68	1 Jonson, Gail	51 NZ Police	1:24.95
2 Hatcher, Chloe	32 Rfs Nsw	7:14.22			
z materier, embe	OZ INIS INSVV	7.14.22		5-59 100 LC Meter B	
Event 2 Women 3	5-39 400 LC Meter	Freestyle	1 Hasemann, Marie		1:47.11
1 Minor, Katie	37 WA Police	6:08.52	2 Hatcher, Sally	59 Rfs Nsw	3:12.67
E . 0.144	F 40 400 / C 55	_ ,	Event 4 Women 65	5-69 100 LC Meter B	ackstroke
1 Rurns Emma	5-49 400 LC Meter	Freestyle	1 Payne, Robyn	66 QPS	2:14.73
i Burns Emma	UP DIV POLICE	5.45 57	, , ,		

1 Henderson, Jake

2 McDonald, Ryan

3 Bennett, Jack

8:24.01

8:30.93

8:34.83

1 Burns, Emma

2 Rowe, Janet

1 Jonson, Gail

1 Hatcher, Sally

1 Payne, Robyn

46 NZ Police

51 NZ Police

49 Vic Esta

Event 2 Women 50-54 400 LC Meter Freestyle

Event 2 Women 55-59 400 LC Meter Freestyle

Event 2 Women 60-64 400 LC Meter Freestyle

Event 2 Women 65-69 400 LC Meter Freestyle

66 QPS

59 Rfs Nsw

60 Worksafe Vic

24 WA Police

23 Nsw Police

23 Victoria Police

Event 5 Men 22-24 50 LC Meter Freestyle

Event 5 Men 25-29 50 LC Meter Freestyle

Event 5 Men 30-34 50 LC Meter Freestyle

1 Sinfield, Paul 30 Nsw Ambulance 29.38

4 Southern, Trevor 25 QAS 28.26

5 Weller, Ross 27 Nsw Police 31.08

24.76

26.80

2 Carr, Erin

3 Hatcher, Chloe

4 Devereux, Kristy

	<b>9 50 LC Meter Frees</b> 6 QAS 5 WA Police	30.74 34.38
Event 5 Men 40-44	4 50 LC Meter Frees	tyle
	1 Nsw Police	29.55
	1 Nsw Police	30.24
	13 QAS	33.32
4 Hutchinson, Brad	12 St Johns	35.39
	9 50 LC Meter Frees	
	49 NZ Police	28.03
	45 CFA	30.31
	45 Nsw Police	31.29
4 Jocumsen, Michael		31.44
5 Hill, Graham 6 Panaho, Shane	49 Nsw Police	32.26
	48 QPS	32.86
	47 QAS	34.07
8 Baker, Stephen Garner, Derek	47 Nsw Police 49 QPS	35.73 NS
Event 5 Men 50-54 1 Holt, Greg	<b>4 50 LC Meter Frees</b> 52 Old Frs	<b>ityle</b> 29.86
2 Stubbs, Michael	51 Ses Nsw	31.49
3 Brayley, Gary	51 QPS	32.34
4 Wendt, Terrence	53 PSBA	33.98
5 Gibson, Glenn	53 Victoria Police	35.46
6 Joon, Ombir	54 Cap Correction	35.56
7 Jakubans, Stephen	50 WA Police	36.50
8 Keltie, Adrian	54 Victoria Police	40.97
Belmar, Roger	51 Sls Qld	DQ
Beveridge, Bob	54 Aviation Rff	NS
	F0   C M - t F t -	1_
	<b>50 LC Meter Freesty</b> 56 QPS 2	
1 Mellor, Peter 2 Jacobson, Brett		9.80 32.22
3 Ballard, Gary	55 Nsw FR 56 Nsw Police	32.22
·		
	4 50 LC Meter Frees	
1 Cleves, Phil	60 WA Police	31.92
2 McMurray, Bryan	63 NZ Dcs	35.21
Event 5 Men 65-69	50 LC Meter Freesty	le
1 Smith, Bruce	65 QFES	34.16
2 Scannell, John	67 Vic Cor	39.05
Event 5 Men 70-74	50 LC Meter Freesty	le
1 Harris, Leonard	70 Sls Qld	35.23
2 Gayther, Bill	72 Victoria Police	38.50
3 Mathews, Stephen	72 Nsw Police	41.68
Event E Man 7E 70	FOLC Mater Franch	ı.
1 Jessup, Colin	<b>50 LC Meter Freesty</b> 75 Victoria Police	55.34
	F0   C M - t F t -	1_
1 Anstee, Ron	<b>50 LC Meter Freesty</b> 81 Victoria Police	59.91
Event 6 Women 22-	24 50 LC Meter Free	style
1 Thompson, Jade	24 QPS	31.77
3 Martin, Caroline	24 WA Police	43.30
Event 6 Women 25.	·29 50 LC Meter Free	stvle
2 Kruger, Leigh	27 PSBA	32.47
Event 6 Wesser 20	24 50 I C Matau E	ctul-
	·34 50 LC Meter Free	<b>Style</b> 30.51
1 Saville, Lucy	31 QPS	



Event 6 Women 35-39 50 LC Meter Freestyle

34 WA Police

33 WA Police

32 Rfs Nsw

35.95

38.88

47.31

1 Minor, Katie 37 WA Police 34.08



## Brisbane SA Open Water Championship Meet Australasian Police \$ Emergency Serv Games - 13/10/2016 to 14/10/2016 Results Cont..

Kesults Con	ž.,							
Event 6 Women 40-	44 50 LC Meter Free	estyle	Event 9 Men 55-59 1	100 LC Meter Breas	tstroke	Event 11 Men 55-5	9 50 LC Meter But	terfly
1 Stewart, Donna	40 QPS	33.59	1 Murphy, Kenneth	55 Nsw FR	1:45.37	1 Ballard, Gary	56 Nsw Police	38.64
2 Fuller, Toni	40 Nsw Police	33.74				2 Jacobson, Brett	55 Nsw FR	45.16
3 Pyke, Melinda	43 QPS	40.41	Event 9 Men 65-69 1					
			1 Smith, Bruce	65 QFES	2:05.55	Event 11 Men 60-6	4 50 LC Meter But	terfly
Event 6 Women 45-	49 50 LC Meter Free	estyle				1 McMurray, Bryan	63 NZ Dcs	48.51
1 Drabsch, Lara	45 Nsw Police	33.65	Event 10 Women 22	2-24 100 LC M Breas				
2 Burns, Emma	46 NZ Police	34.08	2 Thompson, Jade	24 QPS	1:21.34	Event 11 Men 70-7	4 50 LC Meter But	terfly
3 Stubbs, Michelle	49 Woolgoolga	41.54				1 Gayther, Bill	72 Victoria Police	54.32
4 Rowe, Janet	49 Vic Esta	47.59	Event 10 Women 25	-29 100 LC M Breas				
			1 Reidy, Kendall	25 NZ Police	1:16.20	Event 12 Women 3	0-34 50 LC Meter	Butterfly
Event 6 Women 50-	54 50 LC Meter Free	estyle	3 Kruger, Leigh	27 PSBA	1:37.95	1 Hatcher, Chloe	32 Rfs Nsw	57.06
1 Jonson, Gail	51 NZ Police	34.20						
2 Barrett, Vicki	53 QPS	41.98	Event 10 Women 30	-34 100 LC M Breas	ststroke	Event 12 Women 3	5-39 50 LC Meter	Butterfly
			1 Hatcher, Chloe	32 Rfs Nsw	2:06.13	1 Minor, Katie	37 WA Police	38.82
Event 6 Women 55-	59 50 LC Meter Free							
1 Hasemann, Marie	59 Alex Head Sls	41.66	Event 10 Women 40	-44 100 LC M Breas	ststroke	Event 12 Women 4	0-44 50 LC Meter	Butterfly
2 Hatcher, Sally	59 Rfs Nsw	54.67	1 Stewart, Donna	40 QPS	1:35.65	1 Stewart, Donna	40 QPS	38.45
			2 Fuller, Toni	40 Nsw Police	1:40.35	2 Fuller, Toni	40 Nsw Police	38.58
Event 6 Women 65-	69 50 LC Meter Free	estyle	3 Pyke, Melinda	43 QPS	1:52.98			
1 Payne, Robyn	66 QPS	55.14				Event 12 Women 4	5-49 50 LC Meter	Butterfly
			Event 10 Women 45	-49 100 LC M Breas	ststroke	1 Drabsch, Lara	45 Nsw Police	37.07
Event 6 Women 70-	74 50 LC Meter Free	estyle	Rowe, Janet	49 Vic Esta	DQ			
1 Coghill, Wendy	70 Maroochy	1:25.53				Event 12 Women 5	0-54 50 LC Meter	Butterfly
	•		Event 10 Women 50	-54 100 LC M Breas	ststroke	1 Jonson, Gail	51 NZ Police	35.37
Event 7 Men 200-23	39 200 LC M Medley	Relay	1 Jonson, Gail	51 NZ Police	1:39.79	,		
1 Nsw Police	Α	2:25.40	2 Barrett, Vicki	53 QPS	2:13.50	Event 12 Women 5	5-59 50 LC Meter	Butterfly
2 WA Police	Α	2:27.91				1 Hatcher, Sally	59 Rfs Nsw	1:17.93
3 Victoria Police	A	2:43.86	Event 10 Women 55	-59 100 LC M Breas	ststroke			
			1 Hatcher, Sally	59 Rfs Nsw	2:26.15	Event 12 Women 6	5-69 50 LC Meter	Butterfly
Event 7 Men 240-27	79 200 LC M Medley	Relay				1 Payne, Robyn	66 QPS	1:13.80
1 Nsw FR	Α	2:32.79	Event 10 Women 65	-69 100 LC M Breas	ststroke			
			1 Payne, Robyn	66 QPS	2:35.02			
Event 7 Men 280-31	9 200 LC M Medley	Relay				Event 13 Men 22-2	4 200 LC Meter Fr	eestyle
1 Victoria Police	B	4:03.66	Event 10 Women 70	-74 100 LC M Breas	ststroke	0.4.5	00.11 5 1:	0.40.70
1 Victoria i Olicc	Ь	4.00.00	1 Coghill, Wendy	70 Maroochy	3:28.07	2 McDonald, Ryan	23 Nsw Police	2:13.72
Event 8 Women 200	239 200 LC Mtr Medl	ev Relav	l cogimi, wendy	7 0 Maroochy	0.20.07	Event 13 Men 25-2	9 200 I C Meter Er	oostylo
1 NZ Police	A	2:28.77	Event 11 Men 22-24	50 I C Meter Butte	rfly	1 Watkins, Chris	29 Nsw Police	2:09.27
2 WA Police	A	2:44.62	1 Henderson, Jake	24 WA Police	26.14	i vvatkiiis, Ciiiis	27 NSW FORCE	2.07.27
3 Rfs Nsw	A	3:24.49		23 Nsw Police	27.42	3 Southern, Trevor	25 QAS	2:21.62
QPS	A	X3:00.30	' '	23 Victoria Police	33.08			
Victoria Police	A	NS		20 110101101101100	00.00	Event 13 Men 35-3		-
Victoria i once	, t	143	Event 11 Men 25-29	50 I C Meter Butte	rfly	1 Fox, Adam	36 QAS	2:33.80
Event 9 Men 22-24	100 LC Meter Breas	tstroke	3 Southern, Trevor	25 QAS	30.34	Petersen, Jeremy	35 WA Police	NS
2 McDonald, Ryan	23 Nsw Police	1:19.26	J Southern, never	25 4275	30.54	Event 13 Men 40-4	4 200 I C Motor Er	oostulo
3 Bennett, Jack	23 Victoria Police	1:25.91	Event 11 Men 30-34	50 I C Motor Butto	rfly	1 Watson, Mark	41 Nsw Police	2:33.84
5 Definett, 5ack	25 VICTORIA I ORCC	1.25.71	1 Sinfield, Paul	30 Nsw Ambulance		,	41 Nsw Police	2:46.27
Event 0 Men 25-20	100 LC Meter Breas	tetroko	l Sililleid, I adi	30 NSW AITIDUIGITE	30.01	2 Settree, Marty	41 NSW FOIICE	2.40.27
1 Southern, Trevor	25 QAS	1:19.00	Event 11 Men 35-39	EO I C Motor Putto	-£1.	Event 13 Men 45-4	9 200 LC Meter Fr	eestvle
i Southern, nevor	23 QA3	1.17.00	1 Smith, Michael		•			,
/Event 0 Man 25 20	100 I C Matau Busas			36 Ses Qld 3	3.23	1 Jones, David	49 NZ Police	2:19.93
•	100 LC Meter Breas	-	2 Fox, Adam Petersen, Jeremy	36 QAS	34.09	2 Kendall, Cox	47 QAS	2:54.56
4 Weller, Ross	27 Nsw Police	1:34.62	i etersen, Jeremy	35 WA Police	NS	3 Hill, Graham	49 Nsw Police	3:06.50
Event 0 Men 25 20	100 LC Meter Breas	tetroles	Event 11 Men 40-44	50 I C Motor Dutte	rfly,	Garner, Derek	49 QPS	NS
	36 QAS	1:30.87	1 Watson, Mark	41 Nsw Police	,	Event 12 Main FO F	4 200 LC M-+ F	<del></del>
1 Fox, Adam 2 Smith, Michael			· '	41 NSW Police 42 St Johns	33.29	Event 13 Men 50-5	4 ZUU LC WIETER Fr	eestyle
,	36 Ses Qld	1:31.30	2 Hutchinson, Brad	42 St Johns	40.42	1 Belmar, Roger	51 Sls Qld	2:24.73
3 Petersen, Jeremy	35 WA Police	1:40.26	E 41 B4 4E 40	ΕΛ I C Matain D	cı	2 Stubbs, Michael	51 Ses Nsw	2:35.43
Event 0 M 40 44	100 I C Matain Dir.	hadwal	Event 11 Men 45-49		-	3 Brayley, Gary	51 QPS	2:43.50
	100 LC Meter Breast		1 Jones, David	49 NZ Police	30.66	4 Wendt, Terrence	53 PSBA	3:02.19
1 Watson, Mark	41 Nsw Police	1:34.86	2 Schultz, Anthony	45 CFA	32.31	5 Henney, Mark	54 Nsw Police	3:03.09
2 Hutchinson, Brad	42 St Johns	1:36.89	3 Jocumsen, Michael	45 QPS	36.01	Jakubans, Stepher		NS
F	4001655		4 Edwards, Paul	45 Nsw Police	36.03	Joon, Ombir	54 Cap Correctio	
	100 LC Meter Breast		5 Hill, Graham	49 Nsw Police	36.05	Beveridge, Bob	54 Aviation Rff	NS
1 Baker, Stephen	47 Nsw Police	1:54.08	Panaho, Shane	48 QPS	DQ	Brown, Phillip	51 Nsw Police	NS
	4001614 : 5		Kendall, Cox	47 QAS	NS	] J.J, T.IIIIIP	3	
	100 LC Meter Breas		F 44 34 FC 54	FOLC M	a.	Event 13 Men 55-5	9 200 LC Meter Fr	eestyle
1 Belmar, Roger	51 Sls Qld	1:27.03	Event 11 Men 50-54			1 Mellor, Peter	56 QPS	2:30.56
L t tulble a Michael	51 Ses Nsw	1:39.29	1 Holt, Greg	52 Old Frs	33.07	2 Murphy, Kenneth	55 Nsw FR	2:44.77
2 Stubbs, Michael	53 Victoria Police	1:39.39	2 Belmar, Roger	51 SIs Qld	33.91	3 Jacobson, Brett	55 Nsw FR	2:45.29
3 Gibson, Glenn		1.51 00	3 Stubbs, Michael	51 Ses Nsw	35.29	4 Ballard, Gary	56 Nsw Police	2:52.83
3 Gibson, Glenn 4 Wendt, Terrence	53 PSBA	1:51.90				i Danara, Gary		
3 Gibson, Glenn 4 Wendt, Terrence 5 Jakubans, Stephen	50 WA Police	2:03.70	4 Brayley, Gary	51 QPS	36.29			
3 Gibson, Glenn 4 Wendt, Terrence		2:03.70	4 Brayley, Gary 5 Gibson, Glenn	51 QPS 53 Victoria Police	36.29 46.51	Event 13 Men 60-6	4 200 LC Meter Fr	eestyle
3 Gibson, Glenn 4 Wendt, Terrence 5 Jakubans, Stephen	50 WA Police	2:03.70	4 Brayley, Gary	51 QPS	36.29			



Event 19 Men 55-59 50 LC Meter Backstroke

#### Brisbane SA Open Water Championship Meet Australasian Police & Emergency Serv Games - 13/10/2016 to 14/10/2016 Results Cont.

Event 13 Men 70-7 1 Harris, Leonard	<b>74 200 LC Meter Fr</b> 70 Sls Qld	eestyle 3:11.57	Event 17 Men 55-5 1 Mellor, Peter	56 QPS	reesty: 11:
2 Gayther, Bill	72 Victoria Police	3:20.39	2 Murphy, Kenneth	55 Nsw FR	13:
3 Mathews, Stephen		4:10.28	1 3		
Event 14 Wennen	22-24 200 LC M Fre		Event 17 Men 60-6		-
3 Martin, Caroline	24 WA Police	3:41.16	1 Cleves, Phil 2 McMurray, Bryan	60 WA Police 63 NZ Dcs	12 13:
J Martin, Caroline	24 WAT Office	3.41.10	2 McMariay, Dryan	03 112 DC3	13.
	25-29 200 LC M Fre		Event 17 Men 70-7		
1 Reidy, Kendall	25 NZ Police	2:17.44	1 Harris, Leonard	70 SIs QId	14
2 Kruger, Leigh	27 PSBA	2:53.28	/F	74 000 LC M-+	
Event 14 Women 3	30-34 200 LC M Fre	estyle	(Event 17 Men 70-7 2 Gayther, Bill	72 Victoria Police	rreesty 14
1 Saville, Lucy	31 QPS	2:30.26	2 dayther, bill	72 Victoria i Olicc	1-7
2 Carr, Erin	34 WA Police	3:01.78	Event 18 Women 2	5-29 800 LC Mete	er Free
B Hatcher, Chloe	32 Rfs Nsw	3:37.14	1 Reidy, Kendall	25 NZ Police	11
Event 14 Women 3	35-39 200 LC M Fre	estyle	2 Reiri, Dayna	27 NZ Police	14:
1 Minor, Katie	37 WA Police	2:58.86			
	40 44 000 1 6 14 5		Event 18 Women 3		
	40-44 200 LC M Fre	-	1 Hatcher, Chloe	32 Rfs Nsw	15:
1 Stewart, Donna Fuller, Toni	40 QPS 40 Nsw Police	3:10.47 NS	Event 18 Women 4	E 40 000 LC M-+-	E
			1 Burns, Emma	46 NZ Police	er Free :11
	45-49 200 LC M Fre	-	2 Rowe, Janet	49 Vic Esta	17
1 Burns, Emma	46 NZ Police	2:43.05	,		.,
2 Stubbs, Michelle	0 0	3:39.63	Event 18 Women 5	0-54 800 LC Mete	er Free
3 Rowe, Janet	49 Vic Esta	4:01.47	1 Jonson, Gail	51 NZ Police	11
Event 14 Women 5	50-54 200 LC M Fre	estyle			
1 Jonson, Gail	51 NZ Police	2:39.54	Event 18 Women 5		
2 Barrett, Vicki	53 QPS	3:55.88	1 Hatcher, Sally	59 Rfs Nsw	16:
Event 14 Women !	55-59 200 LC M Fre	estvle	Event 18 Women 6	O. 64 200 I C Ma-+-	or Eros
Hatcher, Sally b	59 Rfs Nsw	4:25.59	1 Bussell, Sue	60 Worksafe Vic	er Free :13
, , , , ,			i bussell, sue	00 WOIRSale VIC	13.
Event 14 Women 6	50-64 200 LC M Fre	estyle	Event 18 Women 6	5-69 800 LC Mete	er Free
1 Bussell, Sue	60 Worksafe Vic	3:05.57	1 Payne, Robyn	66 QPS	16
Event 14 Women 6	55-69 200 LC M Fre	estyle			
1 Payne, Robyn	66 QPS	4:01.20	Event 19 Men 22-2		ckstro
			1 Henderson, Jake		
	-239 400 LC M Fre		2 McDonald, Ryan 4 Bennett, Jack	23 Nsw Police 23 Victoria Police	
1 Nsw Police 2 WA Police	A A	4:41.67 4:51.13	4 Definett, Jack	25 Victoria i Olice	•
3 Victoria Police	A	6:14.47	Event 19 Men 25-2	9 50 LC Meter Ba	ckstro
Nsw FR	В	NS	3 Southern, Trevor	25 QAS	icitoti o
Cap Correction	A	NS	, , , , , , , , , , , , , , , , , , , ,		
NZ Dcs	Α	NS	Event 19 Men 30-3	4 50 LC Meter Ba	ckstro
Event 15 Men 240	-279 400 LC M Free	estyle Relay	1 Sinfield, Paul	30 Nsw Ambulan	ce
I Nsw FR	Α	5:24.59			
event 15 Men 280	-319 400 LC M Free	estyle Relay	Event 19 Men 35-3		ckstro
l Victoria Police	В	8:05.79	1 Fox, Adam	36 QAS 35 WA Police	
	240-279 400 LC M I		2 Petersen, Jeremy 3 Rowe, Paul	38 Victoria Police	
I Rfs Nsw	Α	6:35.99	5 Nowe, I aui	30 VICTORIA I ORICE	
5 17 Man 2F 1	00 000 I C Matau Eu		Event 19 Men 40-4	4 50 LC Meter Ba	ckstro
<b>Event 17 Men 25-2</b> 1 Watkins, Chris	29 800 LC Meter Fr 29 Nsw Police	eestyle 9:16.41	1 Watson, Mark	41 Nsw Police	
2 Southern, Trevor	29 NSW Police 25 QAS	10:47.00	2 Stephens, Phillip	42 QPS	
3 Weller, Ross	27 Nsw Police	12:51.41	3 Hutchinson, Brad	42 St Johns	
		_			
Event 17 Men 35-3	39 800 LC Meter Fr	eestyle	Event 19 Men 45-4		ckstro
1 Fox, Adam	36 QAS	11:29.65	1 Schultz, Anthony	45 CFA 45 QPS	
			2 Jocumsen, Michael 3 Edwards, Paul	45 QPS 45 Nsw Police	
	14 800 LC Meter Fr		4 Baker, Stephen	47 Nsw Police	
1 Stephens, Phillip	42 QPS	12:59.17	5 Hill, Graham	49 Nsw Police	
2 Settree, Marty	41 Nsw Police	13:05.86	•		
vent 17 Men 50-5	54 800 LC Meter Fr	eestyle	Event 19 Men 50-5		
Brown, Phillip	51 Nsw Police	10:47.15	1 Stubbs, Michael	51 Ses Nsw	3
2 Brayley, Gary	51 QPS	11:49.77	2 Gibson, Glenn	53 Victoria Poli	
		SCR	3 Holt, Greg	52 Old Frs	4
Jakubans, Stephei Wendt, Terrence Joon, Ombir	n 50 WA Police 53 PSBA 54 Cap Correction	SCR	4 Wendt, Terrence 5 Keltie, Adrian	52 QID Frs 53 PSBA 54 Victoria Poli	4

54 Cap Correction

--- Joon, Ombir

SC

5 Keltie, Adrian

6 Jakubans, Stephe

)- <b>3</b> 7	800 LC Meter Free	estyle			
	56 QPS	11:40.90	1 Murphy, Kenneth	55 Nsw FR 3	
	55 Nsw FR	11:40.90			
		11:40.90   13:21.65   2 Mellor, Peter   55 Nsw FR   38.92   2 Mellor, Peter   56 QPS   45.60   2 Mellor, Peter   19 Men 60-64 50 LC Meter Backstroke   1 Cleves, Phil   2 McMurray, Bryan   63 NZ Dcs   48.26   2 McMurray, Bryan   63 NZ Dcs   54.90   2 McMurray, Bryan   64 NZ Police   54.40   2 McMurray, Bryan   64 NZ Police   43.95   2 McMurray, Bryan   64 NZ Police   43.96   2 McMurra			
-64	800 LC Meter Free	estvle			
			1 Cleves, Filli	60 WA FOIICE 4	
	63 NZ Dcs		∠ McMurray, Bryan	63 NZ DCS 4	18.26
	05 INZ DC3	13.14.40			
.74	800 I C Meter Free	style	Event 19 Men 65-69	50 LC Meter Backstro	ke
, , ,	70 Sls Qld		1 Smith, Bruce	65 QFES 5	4.90
	70 315 QIQ	14.03.70	,		
			Event 10 Men 70-74	50 I C Motor Backetro	.ka
0-74			LVent 17 Wen 70-74	JO LC Weter Backstro	) FO
	72 Victoria Police	14:52.83	I Gaytner, Bill	/2 Victoria Police 5	2.50
			2 Mathews, Stephen	72 Nsw Police 5	4.40
. 25	-20 800 I C Meter F	reestyle			
. 25			Event 19 Men 80-84	50 LC Meter Backstro	ke
	27 NZ Police	14:44.60	17 tilstee, itoli	or victoria rollec 1.0	,,.0,
			E	04 50 1 6 14 5 1 1 1	
1 30	-34 800 LC Meter F	reestyle			
	32 Rfs Nsw	15:46.12			
			3 Martin, Caroline	24 WA Police 1:0	00.40
. 45	40 900 LC Matau				
			Event 20 Women 25-	29 50 LC M Backstrol	(e
	49 Vic Esta	17:35.01	i Kiugei, Leigii	27 I 3DA	+1.04
50	-54 800 LC Meter F	reestyle	Event 20 Women 30-	·34 50 LC M Backstrol	(e
			1 Nevell, Belinda	33 QPS :	33.26
	31 NZ I Olice	11.11.52	2 Carr. Erin	34 WA Police	42.33
		_			
า 55		reestyle	Hatchel, Chioe	32 KIS INSW I	43
	59 Rfs Nsw	16:51.00			
. 60	-64 800 I C Meter F	reestyle	1 Minor, Katie	37 WA Police 4	13.99
	ou worksale vic	13.10.42	Event 20 Women 40-	44 50 LC M Backstrol	(e
		_			
ı 65	i-69 800 LC Meter F	reestyle			
	66 QPS	16:52.25	2 Fuller, Ioni	40 NSW Police 2	+3.05
			Fvent 20 Women 45.	49 50 I C M Backstrol	<b>/</b> 0
-24	50 IC Mater Backs	etroko	Event Lo Women 45	TO DO EO IN DUCKSOIO	·c
2-24			1 Burns, Emma		
2-24	24 WA Police	29.96	1 Burns, Emma	46 NZ Police 3	39.25
2-24	24 WA Police 23 Nsw Police	29.96 32.16	1 Burns, Emma 2 Bloom, Diane	46 NZ Police 3 48 Victoria Police 4	39.25 18.68
2-24	24 WA Police 23 Nsw Police	29.96 32.16	1 Burns, Emma 2 Bloom, Diane	46 NZ Police 3 48 Victoria Police 4	39.25 18.68
2-24	24 WA Police 23 Nsw Police	29.96 32.16	1 Burns, Emma 2 Bloom, Diane 3 Rowe, Janet	46 NZ Police 3 48 Victoria Police 4 49 Vic Esta 5	39.25 18.68 66.72
	24 WA Police 23 Nsw Police 23 Victoria Police	29.96 32.16 36.89	1 Burns, Emma 2 Bloom, Diane 3 Rowe, Janet Event 20 Women 50-	46 NZ Police 3 48 Victoria Police 4 49 Vic Esta 5	39.25 48.68 6.72 <b>ke</b>
	24 WA Police 23 Nsw Police 23 Victoria Police 250 LC Meter Backs	29.96 32.16 36.89 stroke	1 Burns, Emma 2 Bloom, Diane 3 Rowe, Janet Event 20 Women 50-	46 NZ Police 3 48 Victoria Police 4 49 Vic Esta 5 54 <b>50 LC M Backstrol</b> 51 NZ Police 4	89.25 18.68 66.72 <b>ke</b> 13.96
	24 WA Police 23 Nsw Police 23 Victoria Police	29.96 32.16 36.89 stroke	1 Burns, Emma 2 Bloom, Diane 3 Rowe, Janet Event 20 Women 50-	46 NZ Police 3 48 Victoria Police 4 49 Vic Esta 5 54 <b>50 LC M Backstrol</b> 51 NZ Police 4	89.25 18.68 66.72 <b>ke</b> 13.96
5-29	24 WA Police 23 Nsw Police 23 Victoria Police <b>50 LC Meter Backs</b> 25 QAS	29.96 32.16 36.89 <b>stroke</b> 33.79	1 Burns, Emma 2 Bloom, Diane 3 Rowe, Janet Event 20 Women 50-	46 NZ Police 3 48 Victoria Police 4 49 Vic Esta 5 54 <b>50 LC M Backstrol</b> 51 NZ Police 4	89.25 18.68 66.72 <b>ke</b> 13.96
5-29	24 WA Police 23 Nsw Police 23 Victoria Police 25 LC Meter Backs 25 QAS	29.96 32.16 36.89 stroke 33.79	1 Burns, Emma 2 Bloom, Diane 3 Rowe, Janet <b>Event 20 Women 50</b> - 1 Jonson, Gail 2 Barrett, Vicki	46 NZ Police 3 48 Victoria Police 4 49 Vic Esta 5  54 50 LC M Backstrol 51 NZ Police 4 53 QPS 5	89.25 18.68 66.72 <b>ke</b> 13.96 52.75
5-29	24 WA Police 23 Nsw Police 23 Victoria Police 25 LC Meter Backs 25 QAS	29.96 32.16 36.89 stroke 33.79	1 Burns, Emma 2 Bloom, Diane 3 Rowe, Janet  Event 20 Women 50- 1 Jonson, Gail 2 Barrett, Vicki  Event 20 Women 55-	46 NZ Police 48 Victoria Police 49 Vic Esta 5  54 50 LC M Backstrol 51 NZ Police 4 53 QPS 5  59 50 LC M Backstrol 65	39.25 18.68 6.72 <b>(e</b> 13.96 52.75
5-29 )-34	24 WA Police 23 Nsw Police 23 Victoria Police <b>50 LC Meter Backs</b> 25 QAS <b>50 LC Meter Backs</b> 30 Nsw Ambulance	29.96 32.16 36.89 <b>stroke</b> 33.79 <b>stroke</b> 35.56	1 Burns, Emma 2 Bloom, Diane 3 Rowe, Janet  Event 20 Women 50- 1 Jonson, Gail 2 Barrett, Vicki  Event 20 Women 55-	46 NZ Police 48 Victoria Police 49 Vic Esta 5  54 50 LC M Backstrol 51 NZ Police 4 53 QPS 5  59 50 LC M Backstrol 65	39.25 18.68 6.72 <b>(e</b> 13.96 52.75
5-29 )-34	24 WA Police 23 Nsw Police 23 Victoria Police <b>50 LC Meter Backs</b> 25 QAS <b>50 LC Meter Backs</b> 30 Nsw Ambulance	29.96 32.16 36.89 <b>stroke</b> 33.79 <b>stroke</b> 35.56	1 Burns, Emma 2 Bloom, Diane 3 Rowe, Janet  Event 20 Women 50- 1 Jonson, Gail 2 Barrett, Vicki  Event 20 Women 55- 1 Hatcher, Sally	46 NZ Police 48 Victoria Police 49 Vic Esta 5  54 50 LC M Backstrol 51 NZ Police 4 53 QPS 5  59 50 LC M Backstrol 59 Rfs Nsw 1:5	89.25 18.68 16.72 <b>(e</b> 13.96 12.75 <b>(e</b> 31.45
5-29 )-34	24 WA Police 23 Nsw Police 23 Victoria Police  50 LC Meter Backs 25 QAS  50 LC Meter Backs 30 Nsw Ambulance	29.96 32.16 36.89 stroke 33.79 stroke 35.56	1 Burns, Emma 2 Bloom, Diane 3 Rowe, Janet  Event 20 Women 50- 1 Jonson, Gail 2 Barrett, Vicki  Event 20 Women 55- 1 Hatcher, Sally  Event 20 Women 65-	46 NZ Police 48 Victoria Police 49 Vic Esta  51 NZ Police 53 QPS  59 Fo LC M Backstrol 59 Rfs Nsw  1:69 50 LC M Backstrol	39.25 18.68 6.72 <b>(e</b> 13.96 52.75 <b>(e</b> 31.45
5-29 )-34 5-39	24 WA Police 23 Nsw Police 23 Victoria Police  50 LC Meter Backs 25 QAS  50 LC Meter Backs 30 Nsw Ambulance  50 LC Meter Backs 36 QAS	29.96 32.16 36.89 stroke 33.79 stroke 35.56 stroke 37.73	1 Burns, Emma 2 Bloom, Diane 3 Rowe, Janet  Event 20 Women 50- 1 Jonson, Gail 2 Barrett, Vicki  Event 20 Women 55- 1 Hatcher, Sally  Event 20 Women 65-	46 NZ Police 48 Victoria Police 49 Vic Esta  51 NZ Police 53 QPS  59 Fo LC M Backstrol 59 Rfs Nsw  1:69 50 LC M Backstrol	39.25 18.68 6.72 <b>(e</b> 13.96 52.75 <b>(e</b> 31.45
5-29 )-34	24 WA Police 23 Nsw Police 23 Victoria Police 25 OAS 25 OAS 25 OAS 30 Nsw Ambulance 25 LC Meter Backs 30 Nsw Ambulance 25 LC Meter Backs 36 OAS 35 WA Police	29.96 32.16 36.89 stroke 33.79 stroke 35.56 stroke 37.73 39.72	1 Burns, Emma 2 Bloom, Diane 3 Rowe, Janet  Event 20 Women 50- 1 Jonson, Gail 2 Barrett, Vicki  Event 20 Women 55- 1 Hatcher, Sally  Event 20 Women 65-	46 NZ Police 48 Victoria Police 49 Vic Esta  51 NZ Police 53 QPS  59 Fo LC M Backstrol 59 Rfs Nsw  1:69 50 LC M Backstrol	39.25 18.68 6.72 <b>(e</b> 13.96 52.75 <b>(e</b> 31.45
5-29 )-34 5-39	24 WA Police 23 Nsw Police 23 Victoria Police  50 LC Meter Backs 25 QAS  50 LC Meter Backs 30 Nsw Ambulance  50 LC Meter Backs 36 QAS	29.96 32.16 36.89 stroke 33.79 stroke 35.56 stroke 37.73	1 Burns, Emma 2 Bloom, Diane 3 Rowe, Janet  Event 20 Women 50- 1 Jonson, Gail 2 Barrett, Vicki  Event 20 Women 55- 1 Hatcher, Sally  Event 20 Women 65- 1 Payne, Robyn	46 NZ Police 48 Victoria Police 49 Vic Esta 5  54 50 LC M Backstrol 51 NZ Police 453 QPS 5  59 50 LC M Backstrol 59 Rfs Nsw 1:3  69 50 LC M Backstrol 66 QPS 1:0	39.25 18.68 16.72 (e 13.96 52.75 (e 31.45
i-29 )-34 i-39	24 WA Police 23 Nsw Police 23 Victoria Police 25 OAS  50 LC Meter Backs 30 Nsw Ambulance  50 LC Meter Backs 36 OAS 35 WA Police 38 Victoria Police	29.96 32.16 36.89 stroke 33.79 stroke 35.56 stroke 37.73 39.72 39.88	1 Burns, Emma 2 Bloom, Diane 3 Rowe, Janet  Event 20 Women 50- 1 Jonson, Gail 2 Barrett, Vicki  Event 20 Women 55- 1 Hatcher, Sally  Event 20 Women 65- 1 Payne, Robyn  Event 21 Men 22-24	46 NZ Police 48 Victoria Police 49 Vic Esta 5  54 50 LC M Backstrol 51 NZ Police 4 53 QPS 5  59 950 LC M Backstrol 59 Rfs Nsw 1:3  69 50 LC M Backstrol 66 QPS 1:0	39.25 18.68 16.72 <b>(e</b> 13.96 52.75 <b>(e</b> 31.45 <b>(e</b> 00.88
i-29 )-34 i-39	24 WA Police 23 Nsw Police 23 Victoria Police 25 OAS  50 LC Meter Backs 30 Nsw Ambulance  50 LC Meter Backs 36 OAS 35 WA Police 38 Victoria Police	29.96 32.16 36.89 stroke 33.79 stroke 35.56 stroke 37.73 39.72 39.88	1 Burns, Emma 2 Bloom, Diane 3 Rowe, Janet  Event 20 Women 50- 1 Jonson, Gail 2 Barrett, Vicki  Event 20 Women 55- 1 Hatcher, Sally  Event 20 Women 65- 1 Payne, Robyn  Event 21 Men 22-24 1 Henderson, Jake	46 NZ Police 48 Victoria Police 49 Vic Esta 5  54 50 LC M Backstrol 53 QPS 5  59 50 LC M Backstrol 59 Rfs Nsw 1:3  69 50 LC M Backstrol 66 QPS 1:0  100 LC Meter Butterf 24 WA Police	89.25 18.68 16.72 <b>ce</b> 13.96 12.75 <b>ce</b> 31.45 <b>ce</b> 00.88 <b>fly</b> 59.34
i-29 )-34 i-39	24 WA Police 23 Nsw Police 23 Victoria Police 25 OAS  50 LC Meter Backs 30 Nsw Ambulance  50 LC Meter Backs 36 OAS 35 WA Police 38 Victoria Police	29.96 32.16 36.89 stroke 33.79 stroke 35.56 stroke 37.73 39.72 39.88	1 Burns, Emma 2 Bloom, Diane 3 Rowe, Janet  Event 20 Women 50- 1 Jonson, Gail 2 Barrett, Vicki  Event 20 Women 55- 1 Hatcher, Sally  Event 20 Women 65- 1 Payne, Robyn  Event 21 Men 22-24	46 NZ Police 48 Victoria Police 49 Vic Esta 5  54 50 LC M Backstrol 53 QPS 5  59 50 LC M Backstrol 59 Rfs Nsw 1:  69 50 LC M Backstrol 66 QPS 1:0  100 LC Meter Butterf 24 WA Police	39.25 18.68 16.72 <b>(e</b> 13.96 52.75 <b>(e</b> 31.45 <b>(e</b> 00.88
i-29 )-34 i-39	24 WA Police 23 Nsw Police 23 Victoria Police 25 OLC Meter Backs 25 QAS  50 LC Meter Backs 30 Nsw Ambulance  50 LC Meter Backs 36 QAS 35 WA Police 38 Victoria Police  50 LC Meter Backs 41 Nsw Police	29.96 32.16 36.89 stroke 33.79 stroke 35.56 stroke 37.73 39.72 39.88 stroke 36.46	1 Burns, Emma 2 Bloom, Diane 3 Rowe, Janet  Event 20 Women 50- 1 Jonson, Gail 2 Barrett, Vicki  Event 20 Women 55- 1 Hatcher, Sally  Event 20 Women 65- 1 Payne, Robyn  Event 21 Men 22-24 1 Henderson, Jake	46 NZ Police 48 Victoria Police 49 Vic Esta 5  54 50 LC M Backstrol 53 QPS 5  59 50 LC M Backstrol 59 Rfs Nsw 1:3  69 50 LC M Backstrol 66 QPS 1:0  100 LC Meter Butterf 24 WA Police	89.25 18.68 16.72 <b>ce</b> 13.96 12.75 <b>ce</b> 31.45 <b>ce</b> 00.88 <b>fly</b> 59.34
i-29 )-34 i-39	24 WA Police 23 Nsw Police 23 Victoria Police 25 OLC Meter Backs 25 QAS  50 LC Meter Backs 30 Nsw Ambulance  50 LC Meter Backs 36 QAS 35 WA Police 38 Victoria Police  50 LC Meter Backs 41 Nsw Police 42 QPS	29.96 32.16 36.89 stroke 33.79 stroke 37.73 39.72 39.88 stroke 36.46 40.66	1 Burns, Emma 2 Bloom, Diane 3 Rowe, Janet  Event 20 Women 50- 1 Jonson, Gail 2 Barrett, Vicki  Event 20 Women 55- 1 Hatcher, Sally  Event 20 Women 65- 1 Payne, Robyn  Event 21 Men 22-24 1 Henderson, Jake 2 McDonald, Ryan	46 NZ Police 48 Victoria Police 49 Vic Esta  51 NZ Police 53 QPS  59 S0 LC M Backstrol 59 Rfs Nsw 1:  69 50 LC M Backstrol 66 QPS  1:00 LC Meter Butterf 24 WA Police 23 Nsw Police 1:0	89.25 18.68 16.72 (ce) 13.96 12.75 (ce) 31.45 (ce) 00.88 Fly 59.34 02.47
i-29 )-34 i-39	24 WA Police 23 Nsw Police 23 Victoria Police 25 OLC Meter Backs 25 QAS  50 LC Meter Backs 30 Nsw Ambulance  50 LC Meter Backs 36 QAS 35 WA Police 38 Victoria Police  50 LC Meter Backs 41 Nsw Police	29.96 32.16 36.89 stroke 33.79 stroke 35.56 stroke 37.73 39.72 39.88 stroke 36.46	1 Burns, Emma 2 Bloom, Diane 3 Rowe, Janet  Event 20 Women 50- 1 Jonson, Gail 2 Barrett, Vicki  Event 20 Women 55- 1 Hatcher, Sally  Event 20 Women 65- 1 Payne, Robyn  Event 21 Men 22-24 1 Henderson, Jake 2 McDonald, Ryan  Event 21 Men 30-34	46 NZ Police 48 Victoria Police 49 Vic Esta 5 54 50 LC M Backstrol 51 NZ Police 53 QPS 5 59 50 LC M Backstrol 59 Rfs Nsw 1: 69 50 LC M Backstrol 66 QPS 1:0 100 LC Meter Butterf 24 WA Police 23 Nsw Police 1:0 100 LC Meter Butterf	89.25 18.68 16.72 <b>ce</b> 13.96 12.75 <b>ce</b> 31.45 <b>ce</b> 00.88 <b>fly</b> 59.34 02.47
5-29 )-34 5-39 )-44	24 WA Police 23 Nsw Police 23 Victoria Police 25 OAS 25 OAS 25 OAS 26 OE Meter Backs 30 Nsw Ambulance 26 OAS 36 OAS 35 WA Police 38 Victoria Police 41 Nsw Police 42 OPS 42 St Johns	29.96 32.16 36.89 stroke 33.79 stroke 35.56 stroke 37.73 39.72 39.88 stroke 40.66 43.85	1 Burns, Emma 2 Bloom, Diane 3 Rowe, Janet  Event 20 Women 50- 1 Jonson, Gail 2 Barrett, Vicki  Event 20 Women 55- 1 Hatcher, Sally  Event 20 Women 65- 1 Payne, Robyn  Event 21 Men 22-24 1 Henderson, Jake 2 McDonald, Ryan	46 NZ Police 48 Victoria Police 49 Vic Esta 5 54 50 LC M Backstrol 51 NZ Police 53 QPS 5 59 50 LC M Backstrol 59 Rfs Nsw 1: 69 50 LC M Backstrol 66 QPS 1:0 100 LC Meter Butterf 24 WA Police 23 Nsw Police 1:0 100 LC Meter Butterf	89.25 18.68 16.72 <b>ce</b> 13.96 12.75 <b>ce</b> 31.45 <b>ce</b> 00.88 <b>fly</b> 59.34 02.47
5-29 )-34 5-39 )-44	24 WA Police 23 Nsw Police 23 Victoria Police 25 OAS 25 OAS 25 OAS 26 OE Meter Backs 30 Nsw Ambulance 26 OAS 36 OAS 35 WA Police 38 Victoria Police 41 Nsw Police 42 OPS 42 St Johns	29.96 32.16 36.89 stroke 35.56 stroke 37.73 39.72 39.88 stroke 36.46 40.66 43.85	1 Burns, Emma 2 Bloom, Diane 3 Rowe, Janet  Event 20 Women 50- 1 Jonson, Gail 2 Barrett, Vicki  Event 20 Women 55- 1 Hatcher, Sally  Event 20 Women 65- 1 Payne, Robyn  Event 21 Men 22-24 1 Henderson, Jake 2 McDonald, Ryan  Event 21 Men 30-34 Sinfield, Paul	46 NZ Police 48 Victoria Police 49 Vic Esta  54 50 LC M Backstrol 51 NZ Police 453 QPS  59 50 LC M Backstrol 59 Rfs Nsw 1:  69 50 LC M Backstrol 66 QPS  1:00 LC Meter Butterf 24 WA Police 23 Nsw Police 1:00 LC Meter Butterf 30 Nsw Ambulance	89.25 18.68 6.72 <b>Ke</b> 13.96 12.75 <b>Ke</b> 20.0.88 <b>Ke</b> 10.0.88 <b>Ke</b> 10.0.88 <b>Ke</b> 10.0.88
5-29 )-34 5-39 )-44	24 WA Police 23 Nsw Police 23 Victoria Police 25 OAS 25 OAS 25 OAS 26 OE Meter Backs 30 Nsw Ambulance 26 OAS 36 OAS 35 WA Police 38 Victoria Police 41 Nsw Police 42 OPS 42 St Johns	29.96 32.16 36.89 stroke 33.79 stroke 35.56 stroke 37.73 39.72 39.88 stroke 40.66 43.85	1 Burns, Emma 2 Bloom, Diane 3 Rowe, Janet  Event 20 Women 50- 1 Jonson, Gail 2 Barrett, Vicki  Event 20 Women 55- 1 Hatcher, Sally  Event 20 Women 65- 1 Payne, Robyn  Event 21 Men 22-24 1 Henderson, Jake 2 McDonald, Ryan  Event 21 Men 30-34 Sinfield, Paul  Event 21 Men 35-39	46 NZ Police 48 Victoria Police 49 Vic Esta 5  54 50 LC M Backstrol 51 NZ Police 43 QPS 5  59 50 LC M Backstrol 59 Rfs Nsw 1:  69 50 LC M Backstrol 66 QPS 1:0  100 LC Meter Butterf 24 WA Police 23 Nsw Police 1:0  100 LC Meter Butterf 30 Nsw Ambulance  100 LC Meter Butterf	89.25 88.68 6.72 <b>46</b> 33.96 22.75 <b>46</b> <b>40</b> 33.96 22.75 <b>46</b> <b>40</b> 30.88 <b>40</b> 30.88 <b>40</b> 30.88 <b>40</b> 30.88 <b>40</b> 30.88 <b>40</b> 30.88 <b>40</b> 30.88 <b>40</b> 30.88 <b>40</b> 30.88 <b>50</b> 30.88 <b>50</b> 30.88 <b>60</b> 30.88 <b>60</b> 30.88 <b>60</b> 30.88 <b>60</b> 30.88 <b>60</b> 30.88 <b>60</b> 30.88 <b>60</b> 30.88 <b>60</b> 30.88 <b>60</b> 30.88 <b>60</b> 30.88 <b>60</b> 30.88 <b>60</b> 30.88 <b>60</b> 30.88 <b>60</b> 30.88 <b>60</b> 30.88 <b>60</b> 30.88 <b>60</b> 30.88 <b>60</b> 30.88 <b>60</b> 30.88 <b>60</b> 30.88 <b>60</b> 30.88 <b>60</b> 30.88 <b>60</b> 30.88 <b>60</b> 30.88 <b>60</b> 30.88 <b>60</b> 30.88 <b>60</b> 30.88 <b>60</b> 30.88 <b>60</b> 30.88 <b>60</b> 30.88 <b>60</b> 30.88 <b>60</b> 30.88 <b>60</b> 30.88 <b>60</b> 30.88 <b>60</b> 30.88 <b>60</b> 30.88 <b>60</b> 30.88 <b>60</b> 30.88 <b>60</b> 30.88 <b>60</b> 30.88 <b>60</b> 30.88 <b>60</b> 30.88 <b>60</b> 30.88 <b>60</b> 30.88 <b>60</b> 30.88 <b>60</b> 30.88 <b>60</b> 30.88 <b>60</b> 30.88 <b>60</b> 30.88 <b>60</b> 30.88 <b>60</b> 30.88 <b>60</b> 30.88 <b>60</b> 30.88 <b>60</b> 30.88 <b>60</b> 30.88 <b>60</b> 30.88 <b>60</b> 30.88 <b>60</b> 30.88 <b>60</b> 30.88 <b>60</b> 30.88 <b>60</b> 30.88 <b>60</b> 30.88 <b>60</b> 30.88 <b>60</b> 30.88 <b>60</b> 30.88 <b>60</b> 30.88 <b>60</b> 30.88 <b>60</b> 30.88 <b>60</b> 30.88 <b>60</b> 30.88 <b>60</b> 30.88 <b>60</b> 30.88 <b>60</b> 30.88 <b>60</b> 30.88 <b>60</b> 30.88 <b>60</b> 30.88 <b>60</b> 30.88 <b>60</b> 30.88 <b>60</b> 30.88 <b>60</b> 30.88 <b>60</b> 30.88 <b>60</b> 30.88 <b>60</b> 30.88 <b>60</b> 30.88 <b>60</b> 30.88 <b>60</b> 30.88 <b>60</b> 30.88 <b>60</b> 30.88 <b>60</b> 30.88 <b>60</b> 30.88 <b>60</b> 30.88 <b>60</b> 30.88 <b>60</b> 30.88 <b>60</b> 30.88 <b>60</b> 30.88 <b>60</b> 30.88 <b>60</b> 30.88 <b>60</b> 30.88 <b>60</b> 30.88 <b>60</b> 30.88 <b>60</b> 30.88 <b>60</b> 30.88 <b>60</b> 30.88 <b>60</b> 30.88 <b>60</b> 30.88 <b>60</b> 30.88 <b>60</b> 30.88 <b>60</b> 30.88 <b>60</b> 30.88 <b>60</b> 30.88 <b>60</b> 30.88 <b>60</b> 30.88 <b>60</b> 30.88 <b>60</b> 30.88 <b>60</b> 30.88 <b>60</b> 30.88 <b>60</b> 30.88 <b>60</b> 30.88 <b>60</b> 30.88 <b>60</b> 30.88 <b>60</b> 30.88 <b>60</b> 30.88 <b>60</b> 30.88 <b>60</b> 30.88 <b>60</b> 30.88 <b>60</b> 30.88 <b>60</b> 30.88 <b>60</b> 30.88 <b>60</b> 30.88 <b>60</b> 30.88 <b>60</b> 30.88 <b>60</b> 30.88 <b>60</b> 30.88 <b>60</b> 30.88 <b>60</b> 30.88 <b>60</b> 30.88 <b>60</b> 30.88 <b>60</b> 30.88 <b>60</b> 30.88 <b>60</b> 30.88 <b>60</b> 30.88
5-29 )-34 5-39 )-44	24 WA Police 23 Nsw Police 23 Victoria Police 25 OAS 25 OAS 25 OAS 26 OE Meter Backs 30 Nsw Ambulance 26 OAS 35 WA Police 38 Victoria Police 27 OE Meter Backs 41 Nsw Police 42 OPS 42 St Johns 26 OLC Meter Backs 41 Nsw Police 42 OPS 42 St Johns	29.96 32.16 36.89 stroke 35.56 stroke 37.73 39.72 39.88 stroke 36.46 40.66 43.85	1 Burns, Emma 2 Bloom, Diane 3 Rowe, Janet  Event 20 Women 50- 1 Jonson, Gail 2 Barrett, Vicki  Event 20 Women 55- 1 Hatcher, Sally  Event 20 Women 65- 1 Payne, Robyn  Event 21 Men 22-24 1 Henderson, Jake 2 McDonald, Ryan  Event 21 Men 30-34 Sinfield, Paul	46 NZ Police 48 Victoria Police 49 Vic Esta  54 50 LC M Backstrol 51 NZ Police 453 QPS  59 50 LC M Backstrol 59 Rfs Nsw 1:  69 50 LC M Backstrol 66 QPS  1:00 LC Meter Butterf 24 WA Police 23 Nsw Police 1:00 LC Meter Butterf 30 Nsw Ambulance	89.25 18.68 6.72 <b>Ke</b> 13.96 12.75 <b>Ke</b> 20.0.88 <b>Ke</b> 10.0.88 <b>Ke</b> 10.0.88 <b>Ke</b> 10.0.88
5-29 )-34 5-39 )-44	24 WA Police 23 Nsw Police 23 Victoria Police 25 OLC Meter Backs 25 OAS 36 Nsw Ambulance  50 LC Meter Backs 36 OAS 35 WA Police 38 Victoria Police  50 LC Meter Backs 41 Nsw Police 42 OPS 42 St Johns  50 LC Meter Backs 41 Nsw Police 42 OPS 42 St Johns	29.96 32.16 36.89 stroke 33.79 stroke 37.73 39.72 39.88 stroke 40.66 43.85 stroke 35.25 39.17	1 Burns, Emma 2 Bloom, Diane 3 Rowe, Janet  Event 20 Women 50- 1 Jonson, Gail 2 Barrett, Vicki  Event 20 Women 55- 1 Hatcher, Sally  Event 20 Women 65- 1 Payne, Robyn  Event 21 Men 22-24 1 Henderson, Jake 2 McDonald, Ryan  Event 21 Men 30-34 Sinfield, Paul  Event 21 Men 35-39	46 NZ Police 48 Victoria Police 49 Vic Esta 5  54 50 LC M Backstrol 51 NZ Police 43 QPS 5  59 50 LC M Backstrol 59 Rfs Nsw 1:  69 50 LC M Backstrol 66 QPS 1:0  100 LC Meter Butterf 24 WA Police 23 Nsw Police 1:0  100 LC Meter Butterf 30 Nsw Ambulance  100 LC Meter Butterf	89.25 88.68 6.72 <b>46</b> 33.96 22.75 <b>46</b> <b>40</b> 33.96 22.75 <b>46</b> <b>40</b> 30.88 <b>40</b> 30.88 <b>40</b> 30.88 <b>40</b> 30.88 <b>40</b> 30.88 <b>40</b> 30.88 <b>40</b> 30.88 <b>40</b> 30.88 <b>40</b> 30.88 <b>50</b> 30.88 <b>50</b> 30.88 <b>60</b> 30.88 <b>60</b> 30.88 <b>60</b> 30.88 <b>60</b> 30.88 <b>60</b> 30.88 <b>60</b> 30.88 <b>60</b> 30.88 <b>60</b> 30.88 <b>60</b> 30.88 <b>60</b> 30.88 <b>60</b> 30.88 <b>60</b> 30.88 <b>60</b> 30.88 <b>60</b> 30.88 <b>60</b> 30.88 <b>60</b> 30.88 <b>60</b> 30.88 <b>60</b> 30.88 <b>60</b> 30.88 <b>60</b> 30.88 <b>60</b> 30.88 <b>60</b> 30.88 <b>60</b> 30.88 <b>60</b> 30.88 <b>60</b> 30.88 <b>60</b> 30.88 <b>60</b> 30.88 <b>60</b> 30.88 <b>60</b> 30.88 <b>60</b> 30.88 <b>60</b> 30.88 <b>60</b> 30.88 <b>60</b> 30.88 <b>60</b> 30.88 <b>60</b> 30.88 <b>60</b> 30.88 <b>60</b> 30.88 <b>60</b> 30.88 <b>60</b> 30.88 <b>60</b> 30.88 <b>60</b> 30.88 <b>60</b> 30.88 <b>60</b> 30.88 <b>60</b> 30.88 <b>60</b> 30.88 <b>60</b> 30.88 <b>60</b> 30.88 <b>60</b> 30.88 <b>60</b> 30.88 <b>60</b> 30.88 <b>60</b> 30.88 <b>60</b> 30.88 <b>60</b> 30.88 <b>60</b> 30.88 <b>60</b> 30.88 <b>60</b> 30.88 <b>60</b> 30.88 <b>60</b> 30.88 <b>60</b> 30.88 <b>60</b> 30.88 <b>60</b> 30.88 <b>60</b> 30.88 <b>60</b> 30.88 <b>60</b> 30.88 <b>60</b> 30.88 <b>60</b> 30.88 <b>60</b> 30.88 <b>60</b> 30.88 <b>60</b> 30.88 <b>60</b> 30.88 <b>60</b> 30.88 <b>60</b> 30.88 <b>60</b> 30.88 <b>60</b> 30.88 <b>60</b> 30.88 <b>60</b> 30.88 <b>60</b> 30.88 <b>60</b> 30.88 <b>60</b> 30.88 <b>60</b> 30.88 <b>60</b> 30.88 <b>60</b> 30.88 <b>60</b> 30.88 <b>60</b> 30.88 <b>60</b> 30.88 <b>60</b> 30.88 <b>60</b> 30.88 <b>60</b> 30.88 <b>60</b> 30.88 <b>60</b> 30.88 <b>60</b> 30.88 <b>60</b> 30.88 <b>60</b> 30.88 <b>60</b> 30.88 <b>60</b> 30.88 <b>60</b> 30.88 <b>60</b> 30.88 <b>60</b> 30.88 <b>60</b> 30.88 <b>60</b> 30.88 <b>60</b> 30.88 <b>60</b> 30.88 <b>60</b> 30.88 <b>60</b> 30.88 <b>60</b> 30.88 <b>60</b> 30.88 <b>60</b> 30.88 <b>60</b> 30.88 <b>60</b> 30.88 <b>60</b> 30.88 <b>60</b> 30.88 <b>60</b> 30.88 <b>60</b> 30.88 <b>60</b> 30.88 <b>60</b> 30.88 <b>60</b> 30.88 <b>60</b> 30.88 <b>60</b> 30.88 <b>60</b> 30.88 <b>60</b> 30.88 <b>60</b> 30.88 <b>60</b> 30.88 <b>60</b> 30.88 <b>60</b> 30.88 <b>60</b> 30.88 <b>60</b> 30.88 <b>60</b> 30.88 <b>60</b> 30.88 <b>60</b> 30.88 <b>60</b> 30.88 <b>60</b> 30.88 <b>60</b> 30.88 <b>60</b> 30.88 <b>60</b> 30.88 <b>60</b> 30.88 <b>60</b> 30.88 <b>60</b> 30.88 <b>60</b> 30.88 <b>60</b> 30.88 <b>60</b> 30.88 <b>60</b> 30.88
5-29 )-34 5-39 )-44	72 Victoria Police 14:52.83 25-29 800 LC Meter Freestyle 25 NZ Police 11:14.00 27 NZ Police 14:44.60 30-34 800 LC Meter Freestyle 32 Rfs Nsw 15:46.12 46.49 800 LC Meter Freestyle 46 NZ Police 11:52.35 49 Vic Esta 17:35.01 50-54 800 LC Meter Freestyle 51 NZ Police 11:11.32 55-59 800 LC Meter Freestyle 60 Worksafe Vic 13:18.42 65-69 800 LC Meter Freestyle 60 Worksafe Vic 13:18.42 65-69 800 LC Meter Freestyle 60 Worksafe Vic 13:18.42 65-69 800 LC Meter Freestyle 60 Worksafe Vic 13:18.42 65-69 800 LC Meter Freestyle 60 Worksafe Vic 13:18.42 65-69 800 LC Meter Freestyle 60 Worksafe Vic 13:18.42 65-69 800 LC Meter Freestyle 60 Worksafe Vic 13:18.42 65-69 800 LC Meter Freestyle 60 Worksafe Vic 13:18.42 65-69 800 LC Meter Backstroke 24 WA Police 29-96 23 Nsw Police 32.16 23 Victoria Police 36.89 33.79 50 LC Meter Backstroke 30 Nsw Ambulance 35.56 39 50 LC Meter Backstroke 30 Nsw Ambulance 35.56 39 50 LC Meter Backstroke 30 Nsw Ambulance 35.56 44 50 LC Meter Backstroke 30 Nsw Ambulance 35.56 44 50 LC Meter Backstroke 30 Nsw Ambulance 35.56 44 50 LC Meter Backstroke 30 Nsw Ambulance 35.56 44 50 LC Meter Backstroke 30 Nsw Ambulance 35.56 44 50 LC Meter Backstroke 30 Nsw Ambulance 35.56 44 50 LC Meter Backstroke 30 Nsw Ambulance 35.56 44 50 LC Meter Backstroke 30 Nsw Ambulance 35.56 44 50 LC Meter Backstroke 41 Nsw Police 36.46 42 QPS 40.66 42 St Johns 43.52 54 50 LC Meter Backstroke 45 CFA 35.25 45 CFA 35.25 45 50 LC Meter Backstroke 45 CFA 35.25 45 CFA 35.25 45 CFA 35.25 45 CFA 35.25 56 15 CFA 35.25 56		89.25 88.68 6.72 CE 83.96 12.75 CE 800.88 CHIPSE SCR		
5-29 )-34 5-39 )-44	24 WA Police 23 Nsw Police 23 Victoria Police 25 OAS 25 OAS 25 OAS 26 OE Meter Backs 30 Nsw Ambulance 26 OAS 35 WA Police 38 Victoria Police 27 Nsw Police 41 Nsw Police 42 OPS 42 St Johns 28 OE Meter Backs 45 CFA 45 OPS 45 Nsw Police 47 Nsw Police 47 Nsw Police	29.96 32.16 36.89 33.79 stroke 35.56 stroke 37.73 39.72 39.88 stroke 40.66 43.85 stroke 35.25 39.17 39.51 40.92	1 Burns, Emma 2 Bloom, Diane 3 Rowe, Janet  Event 20 Women 50- 1 Jonson, Gail 2 Barrett, Vicki  Event 20 Women 55- 1 Hatcher, Sally  Event 20 Women 65- 1 Payne, Robyn  Event 21 Men 22-24 1 Henderson, Jake 2 McDonald, Ryan  Event 21 Men 30-34 Sinfield, Paul  Event 21 Men 35-39 Fox, Adam  Event 21 Men 40-44	46 NZ Police 48 Victoria Police 49 Vic Esta 5 54 50 LC M Backstrol 51 NZ Police 43 QPS 5 59 50 LC M Backstrol 59 Rfs Nsw 1: 69 50 LC M Backstrol 66 QPS 1:0 100 LC Meter Butterf 24 WA Police 23 Nsw Police 1:0 100 LC Meter Butterf 30 Nsw Ambulance 100 LC Meter Butterf 36 QAS 100 LC Meter Butterf	89.25 88.68 66.72 <b>ce</b> 13.96 12.75 <b>ce</b> 31.45 <b>ce</b> 00.88 <b>ce</b> 10.00
5-29 )-34 5-39 )-44	24 WA Police 23 Nsw Police 23 Victoria Police 25 OLC Meter Backs 25 QAS  50 LC Meter Backs 30 Nsw Ambulance  50 LC Meter Backs 36 QAS 35 WA Police 38 Victoria Police  50 LC Meter Backs 41 Nsw Police 42 QPS 42 St Johns  50 LC Meter Backs 41 Nsw Police 42 QPS 42 St Johns	29.96 32.16 36.89 stroke 33.79 stroke 37.73 39.72 39.88 stroke 36.46 40.66 43.85 stroke 35.25 39.17 39.51	1 Burns, Emma 2 Bloom, Diane 3 Rowe, Janet  Event 20 Women 50- 1 Jonson, Gail 2 Barrett, Vicki  Event 20 Women 55- 1 Hatcher, Sally  Event 20 Women 65- 1 Payne, Robyn  Event 21 Men 22-24 1 Henderson, Jake 2 McDonald, Ryan  Event 21 Men 30-34 Sinfield, Paul  Event 21 Men 35-39 Fox, Adam  Event 21 Men 40-44 1 Watson, Mark	46 NZ Police 48 Victoria Police 49 Vic Esta 5 54 50 LC M Backstrol 51 NZ Police 53 QPS 5 59 50 LC M Backstrol 59 Rfs Nsw 1: 69 50 LC M Backstrol 66 QPS 1:0 100 LC Meter Butterf 24 WA Police 23 Nsw Police 1:0 100 LC Meter Butterf 30 Nsw Ambulance 100 LC Meter Butterf 30 Nsw Ambulance 100 LC Meter Butterf 41 Nsw Police 1:2	89.25 88.68 6.72 66 83.96 62.75 66 60 80 80 80 80 80 80 80 80 80 8
5-29 )-34 5-39 )-44	24 WA Police 23 Nsw Police 23 Victoria Police 25 OAS  50 LC Meter Backs 30 Nsw Ambulance  50 LC Meter Backs 35 WA Police 38 Victoria Police  50 LC Meter Backs 41 Nsw Police 42 QPS 42 St Johns  50 LC Meter Backs 41 Nsw Police 42 QPS 42 St Johns  50 LC Meter Backs 43 Nsw Police 44 QPS 45 CFA 45 QPS 45 Nsw Police 47 Nsw Police 49 Nsw Police	29.96 32.16 36.89 stroke 35.56 stroke 37.73 39.72 39.88 stroke 36.46 40.66 43.85 stroke 35.25 39.17 39.51 40.92 42.81	1 Burns, Emma 2 Bloom, Diane 3 Rowe, Janet  Event 20 Women 50- 1 Jonson, Gail 2 Barrett, Vicki  Event 20 Women 55- 1 Hatcher, Sally  Event 20 Women 65- 1 Payne, Robyn  Event 21 Men 22-24 1 Henderson, Jake 2 McDonald, Ryan  Event 21 Men 30-34 Sinfield, Paul  Event 21 Men 35-39 Fox, Adam  Event 21 Men 40-44	46 NZ Police 48 Victoria Police 49 Vic Esta 5 54 50 LC M Backstrol 51 NZ Police 53 QPS 5 59 50 LC M Backstrol 59 Rfs Nsw 1: 69 50 LC M Backstrol 66 QPS 1:0 100 LC Meter Butterf 24 WA Police 23 Nsw Police 1:0 100 LC Meter Butterf 30 Nsw Ambulance 100 LC Meter Butterf 30 Nsw Ambulance 100 LC Meter Butterf 41 Nsw Police 1:2	89.25 88.68 66.72 <b>ce</b> 13.96 12.75 <b>ce</b> 31.45 <b>ce</b> 00.88 <b>ce</b> 10.00
5-29 )-34 5-39 )-44	24 WA Police 23 Nsw Police 23 Victoria Police 25 OAS 25 OAS 25 OAS 26 OE Meter Backs 30 Nsw Ambulance 26 OAS 35 WA Police 38 Victoria Police 27 Nsw Police 41 Nsw Police 42 OPS 42 St Johns 28 OE Meter Backs 45 CFA 45 OPS 45 Nsw Police 47 Nsw Police 47 Nsw Police	29.96 32.16 36.89 stroke 35.56 stroke 37.73 39.72 39.88 stroke 36.46 40.66 43.85 stroke 35.25 39.17 39.51 40.92 42.81	1 Burns, Emma 2 Bloom, Diane 3 Rowe, Janet  Event 20 Women 50- 1 Jonson, Gail 2 Barrett, Vicki  Event 20 Women 55- 1 Hatcher, Sally  Event 20 Women 65- 1 Payne, Robyn  Event 21 Men 22-24 1 Henderson, Jake 2 McDonald, Ryan  Event 21 Men 30-34 Sinfield, Paul  Event 21 Men 35-39 Fox, Adam  Event 21 Men 40-44 1 Watson, Mark Hutchinson, Brad	46 NZ Police 48 Victoria Police 49 Vic Esta 5 54 50 LC M Backstrol 51 NZ Police 43 QPS 5 59 50 LC M Backstrol 59 Rfs Nsw 1: 69 50 LC M Backstrol 66 QPS 1:0 100 LC Meter Butterf 24 WA Police 23 Nsw Police 1:0 100 LC Meter Butterf 30 Nsw Ambulance 100 LC Meter Butterf 36 QAS 100 LC Meter Butterf 41 Nsw Police 1:2 42 St Johns 50	89.25 88.68 6.72 <b>66</b> 33.96 62.75 <b>66</b> 31.45 <b>66</b> 30.88 <b>67</b> 31.45 <b>69</b> 30.88 <b>69</b> 31.45 <b>69</b> 31.45 <b>69</b> 31.45 <b>69</b> 31.45 <b>69</b> 31.45 <b>69</b> 31.45 <b>69</b> 31.45 <b>69</b> 31.45 <b>69</b> 31.45 <b>69</b> 31.45 <b>69</b> 31.45 <b>69</b> 31.45 <b>69</b> 31.45 <b>69</b> 31.45 <b>69</b> 31.45 <b>69</b> 31.45 <b>69</b> 31.45 <b>69</b> 31.45 <b>69</b> 31.45 <b>69</b> 31.45 <b>69</b> 31.45 <b>69</b> 31.45 <b>69</b> 31.45 <b>69</b> 31.45 <b>69</b> 31.45 <b>69</b> 31.45 <b>69</b> 31.45 <b>69</b> 31.45 <b>69</b> 31.45 <b>69</b> 31.45 <b>69</b> 31.45 <b>69</b> 31.45 <b>69</b> 31.45 <b>69</b> 31.45 <b>69</b> 31.45 <b>69</b> 31.45 <b>69</b> 31.45 <b>69</b> 31.45 <b>69</b> 31.45 <b>69</b> 31.45 <b>69</b> 31.45 <b>69</b> 31.45 <b>69</b> 31.45 <b>69</b> 31.45 <b>69</b> 31.45 <b>69</b> 31.45 <b>69</b> 31.45 <b>69</b> 31.45 <b>69</b> 31.45 <b>69</b> 31.45 <b>69</b> 31.45 <b>69</b> 31.45 <b>69</b> 31.45 <b>69</b> 31.45 <b>69</b> 31.45 <b>69</b> 31.45 <b>69</b> 31.45 <b>69</b> 31.45 <b>69</b> 31.45 <b>69</b> 31.45 <b>69</b> 31.45 <b>69</b> 31.45 <b>69</b> 31.45 <b>69</b> 31.45 <b>69</b> 31.45 <b>69</b> 31.45 <b>69</b> 31.45 <b>69</b> 31.45 <b>69</b> 31.45 <b>69</b> 31.45 <b>69</b> 31.45 <b>69</b> 31.45 <b>69</b> 31.45 <b>69</b> 31.45 <b>69</b> 31.45 <b>69</b> 31.45 <b>69</b> 31.45 <b>69</b> 31.45 <b>69</b> 31.45 <b>69</b> 31.45 <b>69</b> 31.45 <b>69</b> 31.45 <b>69</b> 31.45 <b>69</b> 31.45 <b>69</b> 31.45 <b>69</b> 31.45 <b>69</b> 31.45 <b>69</b> 31.45 <b>69</b> 31.45 <b>69</b> 31.45 <b>69</b> 31.45 <b>69</b> 31.45 <b>69</b> 31.45 <b>69</b> 31.45 <b>69</b> 31.45 <b>69</b> 31.45 <b>69</b> 31.45 <b>69</b> 31.45 <b>69</b> 31.45 <b>69</b> 31.45 <b>69</b> 31.45 <b>69</b> 31.45 <b>69</b> 31.45 <b>69</b> 31.45 <b>69</b> 31.45 <b>69</b> 31.45 <b>69</b> 31.45 <b>69</b> 31.45 <b>69</b> 31.45 <b>69</b> 31.45 <b>69</b> 31.45 <b>69</b> 31.45 <b>69</b> 31.45 <b>69</b> 31.45 <b>69</b> 31.45 <b>69</b> 31.45 <b>69</b> 31.45 <b>69</b> 31.45 <b>69</b> 31.45 <b>69</b> 31.45 <b>69</b> 31.45 <b>69</b> 31.45 <b>69</b> 31.45 <b>69</b> 31.45 <b>69</b> 31.45 <b>69</b> 31.45 <b>69</b> 31.45 <b>69</b> 31.45 <b>69</b> 31.45 <b>69</b> 31.45 <b>69</b> 31.45 <b>69</b> 31.45 <b>69</b> 31.45 <b>69</b> 31.45 <b>69</b> 31.45 <b>69</b> 31.45 <b>69</b> 31.45 <b>69</b> 31.45 <b>69</b> 31.45 <b>69</b> 31.45 <b>69</b> 31.45 <b>69</b> 31.45 <b>69</b> 31.45 <b>69</b> 31.45 <b>69</b> 31.45 <b>69</b> 31.45 <b>69</b> 31.45 <b>69</b> 31.45 <b>69</b> 31.45 <b>69</b> 31.45 <b>69</b>
5-29 )-34 5-39 )-44	24 WA Police 23 Nsw Police 23 Victoria Police 25 OAS  50 LC Meter Backs 30 Nsw Ambulance  50 LC Meter Backs 35 WA Police 38 Victoria Police  50 LC Meter Backs 41 Nsw Police 42 QPS 42 St Johns  50 LC Meter Backs 41 Nsw Police 42 QPS 42 St Johns  50 LC Meter Backs 43 Nsw Police 44 QPS 45 CFA 45 QPS 45 Nsw Police 47 Nsw Police 49 Nsw Police	29.96 32.16 36.89 stroke 35.56 stroke 37.73 39.72 39.88 stroke 36.46 40.66 43.85 stroke 35.25 39.17 39.51 40.92 42.81	1 Burns, Emma 2 Bloom, Diane 3 Rowe, Janet  Event 20 Women 50- 1 Jonson, Gail 2 Barrett, Vicki  Event 20 Women 55- 1 Hatcher, Sally  Event 20 Women 65- 1 Payne, Robyn  Event 21 Men 22-24 1 Henderson, Jake 2 McDonald, Ryan  Event 21 Men 30-34 Sinfield, Paul  Event 21 Men 35-39 Fox, Adam  Event 21 Men 40-44 1 Watson, Mark Hutchinson, Brad  Event 21 Men 45-49	46 NZ Police 48 Victoria Police 49 Vic Esta 5 54 50 LC M Backstrol 51 NZ Police 43 QPS 5 59 50 LC M Backstrol 59 Rfs Nsw 1: 69 50 LC M Backstrol 66 QPS 1:0 100 LC Meter Butterf 24 WA Police 23 Nsw Police 1:0 100 LC Meter Butterf 30 Nsw Ambulance 100 LC Meter Butterf 36 QAS 100 LC Meter Butterf 41 Nsw Police 42 St Johns 50 100 LC Meter Butterf	89.25 88.68 66.72 <b>ce</b> 83.96 12.75 <b>ce</b> 831.45 <b>ce</b> 90.88 <b>fly</b> SCR <b>fly</b> SCR <b>fly</b> SCR
5-29 )-34 5-39 )-44	24 WA Police 23 Nsw Police 23 Victoria Police 25 OLC Meter Backs 25 QAS 25 LC Meter Backs 30 Nsw Ambulance 25 LC Meter Backs 36 QAS 35 WA Police 38 Victoria Police 25 LC Meter Backs 41 Nsw Police 42 QPS 42 St Johns 25 LC Meter Backs 45 CFA 45 QPS 45 Nsw Police 47 Nsw Police 47 Nsw Police 49 Nsw Police 49 Nsw Police 49 Nsw Police	29.96 32.16 36.89 stroke 33.79 stroke 35.56 stroke 37.73 39.72 39.88 stroke 40.66 43.85 stroke 35.25 39.17 39.51 40.92 42.81	1 Burns, Emma 2 Bloom, Diane 3 Rowe, Janet  Event 20 Women 50- 1 Jonson, Gail 2 Barrett, Vicki  Event 20 Women 55- 1 Hatcher, Sally  Event 20 Women 65- 1 Payne, Robyn  Event 21 Men 22-24 1 Henderson, Jake 2 McDonald, Ryan  Event 21 Men 30-34 Sinfield, Paul  Event 21 Men 35-39 Fox, Adam  Event 21 Men 40-44 1 Watson, Mark Hutchinson, Brad	46 NZ Police 48 Victoria Police 49 Vic Esta 5 54 50 LC M Backstrol 51 NZ Police 43 QPS 5 59 50 LC M Backstrol 59 Rfs Nsw 1: 69 50 LC M Backstrol 66 QPS 1:0 100 LC Meter Butterf 24 WA Police 23 Nsw Police 1:0 100 LC Meter Butterf 30 Nsw Ambulance 100 LC Meter Butterf 36 QAS 100 LC Meter Butterf 41 Nsw Police 42 St Johns 50 100 LC Meter Butterf	89.25 88.68 6.72 <b>66</b> 33.96 62.75 <b>66</b> 31.45 <b>66</b> 30.88 <b>67</b> 31.45 <b>69</b> 30.88 <b>69</b> 31.45 <b>69</b> 31.45 <b>69</b> 31.45 <b>69</b> 31.45 <b>69</b> 31.45 <b>69</b> 31.45 <b>69</b> 31.45 <b>69</b> 31.45 <b>69</b> 31.45 <b>69</b> 31.45 <b>69</b> 31.45 <b>69</b> 31.45 <b>69</b> 31.45 <b>69</b> 31.45 <b>69</b> 31.45 <b>69</b> 31.45 <b>69</b> 31.45 <b>69</b> 31.45 <b>69</b> 31.45 <b>69</b> 31.45 <b>69</b> 31.45 <b>69</b> 31.45 <b>69</b> 31.45 <b>69</b> 31.45 <b>69</b> 31.45 <b>69</b> 31.45 <b>69</b> 31.45 <b>69</b> 31.45 <b>69</b> 31.45 <b>69</b> 31.45 <b>69</b> 31.45 <b>69</b> 31.45 <b>69</b> 31.45 <b>69</b> 31.45 <b>69</b> 31.45 <b>69</b> 31.45 <b>69</b> 31.45 <b>69</b> 31.45 <b>69</b> 31.45 <b>69</b> 31.45 <b>69</b> 31.45 <b>69</b> 31.45 <b>69</b> 31.45 <b>69</b> 31.45 <b>69</b> 31.45 <b>69</b> 31.45 <b>69</b> 31.45 <b>69</b> 31.45 <b>69</b> 31.45 <b>69</b> 31.45 <b>69</b> 31.45 <b>69</b> 31.45 <b>69</b> 31.45 <b>69</b> 31.45 <b>69</b> 31.45 <b>69</b> 31.45 <b>69</b> 31.45 <b>69</b> 31.45 <b>69</b> 31.45 <b>69</b> 31.45 <b>69</b> 31.45 <b>69</b> 31.45 <b>69</b> 31.45 <b>69</b> 31.45 <b>69</b> 31.45 <b>69</b> 31.45 <b>69</b> 31.45 <b>69</b> 31.45 <b>69</b> 31.45 <b>69</b> 31.45 <b>69</b> 31.45 <b>69</b> 31.45 <b>69</b> 31.45 <b>69</b> 31.45 <b>69</b> 31.45 <b>69</b> 31.45 <b>69</b> 31.45 <b>69</b> 31.45 <b>69</b> 31.45 <b>69</b> 31.45 <b>69</b> 31.45 <b>69</b> 31.45 <b>69</b> 31.45 <b>69</b> 31.45 <b>69</b> 31.45 <b>69</b> 31.45 <b>69</b> 31.45 <b>69</b> 31.45 <b>69</b> 31.45 <b>69</b> 31.45 <b>69</b> 31.45 <b>69</b> 31.45 <b>69</b> 31.45 <b>69</b> 31.45 <b>69</b> 31.45 <b>69</b> 31.45 <b>69</b> 31.45 <b>69</b> 31.45 <b>69</b> 31.45 <b>69</b> 31.45 <b>69</b> 31.45 <b>69</b> 31.45 <b>69</b> 31.45 <b>69</b> 31.45 <b>69</b> 31.45 <b>69</b> 31.45 <b>69</b> 31.45 <b>69</b> 31.45 <b>69</b> 31.45 <b>69</b> 31.45 <b>69</b> 31.45 <b>69</b> 31.45 <b>69</b> 31.45 <b>69</b> 31.45 <b>69</b> 31.45 <b>69</b> 31.45 <b>69</b> 31.45 <b>69</b> 31.45 <b>69</b> 31.45 <b>69</b> 31.45 <b>69</b> 31.45 <b>69</b> 31.45 <b>69</b> 31.45 <b>69</b> 31.45 <b>69</b> 31.45 <b>69</b> 31.45 <b>69</b> 31.45 <b>69</b> 31.45 <b>69</b> 31.45 <b>69</b> 31.45 <b>69</b> 31.45 <b>69</b> 31.45 <b>69</b> 31.45 <b>69</b> 31.45 <b>69</b> 31.45 <b>69</b> 31.45 <b>69</b> 31.45 <b>69</b> 31.45 <b>69</b> 31.45 <b>69</b> 31.45 <b>69</b> 31.45 <b>69</b> 31.45 <b>69</b> 31.45 <b>69</b> 31.45 <b>69</b> 31.45 <b>69</b> 31.45 <b>69</b> 31.45 <b>69</b> 31.45 <b>69</b> 31.45 <b>69</b> 31.45 <b>69</b>
5-29 )-34 5-39 )-44	24 WA Police 23 Nsw Police 23 Victoria Police 25 OAS 25 OAS 25 OAS 25 LC Meter Backs 30 Nsw Ambulance 26 OAS 35 WA Police 38 Victoria Police 27 OPS 42 St Johns 26 OPS 45 OPS 45 Nsw Police 47 Nsw Police 47 Nsw Police 48 Nsw Police 49 Nsw Police 49 Nsw Police 47 Nsw Police 48 OPS 45 CFA 45 OPS 45 Nsw Police 47 Nsw Police 48 Nsw Police 49 Nsw Police 49 Nsw Police 50 LC Meter Backs 51 Ses Nsw 53 Victoria Police	29.96 32.16 36.89 stroke 33.79 stroke 37.73 39.72 39.88 stroke 36.46 40.66 43.85 stroke 35.25 39.17 39.51 40.92 42.81 stroke	1 Burns, Emma 2 Bloom, Diane 3 Rowe, Janet  Event 20 Women 50- 1 Jonson, Gail 2 Barrett, Vicki  Event 20 Women 55- 1 Hatcher, Sally  Event 20 Women 65- 1 Payne, Robyn  Event 21 Men 22-24 1 Henderson, Jake 2 McDonald, Ryan  Event 21 Men 30-34 Sinfield, Paul  Event 21 Men 35-39 Fox, Adam  Event 21 Men 40-44 1 Watson, Mark Hutchinson, Brad  Event 21 Men 45-49	46 NZ Police 48 Victoria Police 49 Vic Esta 5 54 50 LC M Backstrol 51 NZ Police 43 QPS 5 59 50 LC M Backstrol 59 Rfs Nsw 1: 69 50 LC M Backstrol 66 QPS 1:0 100 LC Meter Butterf 24 WA Police 23 Nsw Police 1:0 100 LC Meter Butterf 30 Nsw Ambulance 100 LC Meter Butterf 36 QAS 100 LC Meter Butterf 41 Nsw Police 42 St Johns 50 100 LC Meter Butterf	89.25 88.68 66.72 <b>ce</b> 83.96 12.75 <b>ce</b> 831.45 <b>ce</b> 90.88 <b>fly</b> SCR <b>fly</b> SCR <b>fly</b> SCR
5-29 )-34 5-39 )-44	24 WA Police 23 Nsw Police 23 Victoria Police 25 OAS 25 OAS 25 OLC Meter Backs 30 Nsw Ambulance 25 OLC Meter Backs 36 OAS 35 WA Police 38 Victoria Police 27 Nsw Police 41 Nsw Police 42 OPS 42 St Johns 26 OLC Meter Backs 45 CFA 45 OPS 45 Nsw Police 47 Nsw Police 49 Nsw Police 49 Nsw Police 49 Nsw Police 49 Nsw Police 51 Ses Nsw 53 Victoria Police 52 Old Frs	29.96 32.16 36.89 33.79 stroke 35.56 stroke 37.73 39.72 39.88 stroke 36.46 40.66 43.85 stroke 35.25 39.17 39.51 40.92 42.81 stroke 39.54 41.49 43.21	1 Burns, Emma 2 Bloom, Diane 3 Rowe, Janet  Event 20 Women 50- 1 Jonson, Gail 2 Barrett, Vicki  Event 20 Women 55- 1 Hatcher, Sally  Event 20 Women 65- 1 Payne, Robyn  Event 21 Men 22-24 1 Henderson, Jake 2 McDonald, Ryan  Event 21 Men 30-34 Sinfield, Paul  Event 21 Men 35-39 Fox, Adam  Event 21 Men 40-44 1 Watson, Mark Hutchinson, Brad  Event 21 Men 45-49 1 Jones, David	46 NZ Police 48 Victoria Police 48 Victoria Police 49 Vic Esta 5  54 50 LC M Backstrol 51 NZ Police 43 QPS 5  59 50 LC M Backstrol 59 Rfs Nsw 1:3  69 50 LC M Backstrol 66 QPS 1:0  100 LC Meter Butterf 24 WA Police 23 Nsw Police 1:0  100 LC Meter Butterf 30 Nsw Ambulance  100 LC Meter Butterf 36 QAS  100 LC Meter Butterf 41 Nsw Police 42 St Johns 50  100 LC Meter Butterf 42 St Johns 50  100 LC Meter Butterf 41 Nsw Police 50  100 LC Meter Butterf 42 St Johns 50  100 LC Meter Butterf 49 NZ Police 1:	89.25 88.68 66.72 <b>ce</b> 33.96 12.75 <b>ce</b> 31.45 <b>ce</b> 00.88 <b>ce</b> 10.00
5-29 )-34 5-39 )-44	24 WA Police 23 Nsw Police 23 Victoria Police 25 OAS  50 LC Meter Backs 30 Nsw Ambulance  50 LC Meter Backs 36 OAS 35 WA Police 38 Victoria Police  50 LC Meter Backs 41 Nsw Police 42 OPS 42 St Johns  50 LC Meter Backs 45 CFA 45 OPS 45 Nsw Police 47 Nsw Police 47 Nsw Police 49 Nsw Police 51 Ses Nsw 53 Victoria Police 52 Old Frs 53 PSBA	29.96 32.16 36.89 stroke 33.79 stroke 35.56 stroke 37.73 39.72 39.88 stroke 36.46 40.66 43.85 stroke 35.25 39.17 39.51 40.92 42.81 stroke 39.54 41.49 43.21 45.54	1 Burns, Emma 2 Bloom, Diane 3 Rowe, Janet  Event 20 Women 50- 1 Jonson, Gail 2 Barrett, Vicki  Event 20 Women 55- 1 Hatcher, Sally  Event 20 Women 65- 1 Payne, Robyn  Event 21 Men 22-24 1 Henderson, Jake 2 McDonald, Ryan  Event 21 Men 30-34 Sinfield, Paul  Event 21 Men 35-39 Fox, Adam  Event 21 Men 40-44 1 Watson, Mark Hutchinson, Brad  Event 21 Men 45-49 1 Jones, David  Event 21 Men 50-54	46 NZ Police 48 Victoria Police 49 Vic Esta 5 54 50 LC M Backstrol 51 NZ Police 43 QPS 5 59 50 LC M Backstrol 59 Rfs Nsw 1: 69 50 LC M Backstrol 66 QPS 1:0 100 LC Meter Butterf 24 WA Police 23 Nsw Police 1:0 100 LC Meter Butterf 30 Nsw Ambulance 100 LC Meter Butterf 41 Nsw Police 42 St Johns 50 100 LC Meter Butterf 42 St Johns 50 100 LC Meter Butterf 49 NZ Police 1: 100 LC Meter Butterf	89.25 88.68 66.72 <b>66</b> 33.96 31.45 <b>66</b> 600.88 <b>69</b> 900.88 <b>69</b> 900.88 <b>69</b> 900.88 <b>69</b> 900.88 <b>69</b> 900.88 <b>19</b> 900.88 <b>19</b> 900.88 <b>19</b> 900.88 <b>19</b> 900.88 <b>19</b> 900.36 9000.36 900.36 900.36 900.36 900.36 900.36 9000.36 9
5-29 )-34 5-39 )-44	24 WA Police 23 Nsw Police 23 Victoria Police 25 OLC Meter Backs 25 OAS 25 LC Meter Backs 30 Nsw Ambulance 25 LC Meter Backs 36 OAS 35 WA Police 38 Victoria Police 26 OLC Meter Backs 41 Nsw Police 42 OPS 42 St Johns 26 LC Meter Backs 45 CFA 45 OPS 45 Nsw Police 47 Nsw Police 49 Nsw Police 49 Nsw Police 49 Nsw Police 51 Ses Nsw 53 Victoria Police 52 Old Frs 53 PSBA 54 Victoria Police	29.96 32.16 36.89 stroke 33.79 stroke 37.73 39.72 39.88 stroke 36.46 40.66 43.85 stroke 35.25 39.17 39.51 40.92 42.81 stroke 39.54 41.49 43.21 45.54 49.27	1 Burns, Emma 2 Bloom, Diane 3 Rowe, Janet  Event 20 Women 50- 1 Jonson, Gail 2 Barrett, Vicki  Event 20 Women 55- 1 Hatcher, Sally  Event 20 Women 65- 1 Payne, Robyn  Event 21 Men 22-24 1 Henderson, Jake 2 McDonald, Ryan  Event 21 Men 30-34 Sinfield, Paul  Event 21 Men 35-39 Fox, Adam  Event 21 Men 40-44 1 Watson, Mark Hutchinson, Brad  Event 21 Men 45-49 1 Jones, David  Event 21 Men 50-54 1 Stubbs, Michael	46 NZ Police 48 Victoria Police 48 Victoria Police 49 Vic Esta 5  54 50 LC M Backstrol 51 NZ Police 53 QPS 5  59 50 LC M Backstrol 59 Rfs Nsw 1:3  69 50 LC M Backstrol 66 QPS 1:0  100 LC Meter Butterf 24 WA Police 23 Nsw Police 1:0  100 LC Meter Butterf 30 Nsw Ambulance  100 LC Meter Butterf 41 Nsw Police 42 St Johns 100 LC Meter Butterf 41 Nsw Police 42 St Johns 100 LC Meter Butterf 41 Nsw Police 1:2 42 St Johns 100 LC Meter Butterf 49 NZ Police 1:1  100 LC Meter Butterf 49 NZ Police 1:2  100 LC Meter Butterf 51 Ses Nsw 1:2	89.25 88.68 6.72 68 83.96 62.75 68 600.88 600.
5-29 )-34 5-39 )-44	24 WA Police 23 Nsw Police 23 Victoria Police 25 OAS  50 LC Meter Backs 30 Nsw Ambulance  50 LC Meter Backs 36 OAS 35 WA Police 38 Victoria Police  50 LC Meter Backs 41 Nsw Police 42 OPS 42 St Johns  50 LC Meter Backs 45 CFA 45 OPS 45 Nsw Police 47 Nsw Police 47 Nsw Police 49 Nsw Police 51 Ses Nsw 53 Victoria Police 52 Old Frs 53 PSBA	29.96 32.16 36.89 stroke 33.79 stroke 35.56 stroke 37.73 39.72 39.88 stroke 36.46 40.66 43.85 stroke 35.25 39.17 39.51 40.92 42.81 stroke 39.54 41.49 43.21 45.54	1 Burns, Emma 2 Bloom, Diane 3 Rowe, Janet  Event 20 Women 50- 1 Jonson, Gail 2 Barrett, Vicki  Event 20 Women 55- 1 Hatcher, Sally  Event 20 Women 65- 1 Payne, Robyn  Event 21 Men 22-24 1 Henderson, Jake 2 McDonald, Ryan  Event 21 Men 30-34 Sinfield, Paul  Event 21 Men 35-39 Fox, Adam  Event 21 Men 40-44 1 Watson, Mark Hutchinson, Brad  Event 21 Men 45-49 1 Jones, David  Event 21 Men 50-54	46 NZ Police 48 Victoria Police 48 Victoria Police 49 Vic Esta 5  54 50 LC M Backstrol 51 NZ Police 53 QPS 5  59 50 LC M Backstrol 59 Rfs Nsw 1:3  69 50 LC M Backstrol 66 QPS 1:0  100 LC Meter Butterf 24 WA Police 23 Nsw Police 1:0  100 LC Meter Butterf 30 Nsw Ambulance  100 LC Meter Butterf 41 Nsw Police 42 St Johns 100 LC Meter Butterf 41 Nsw Police 42 St Johns 100 LC Meter Butterf 41 Nsw Police 1:2 42 St Johns 100 LC Meter Butterf 49 NZ Police 1:1  100 LC Meter Butterf 49 NZ Police 1:2  100 LC Meter Butterf 51 Ses Nsw 1:2	89.25 88.68 66.72 <b>66</b> 33.96 31.45 <b>66</b> 600.88 <b>69</b> 900.88 <b>69</b> 900.88 <b>69</b> 900.88 <b>69</b> 900.88 <b>69</b> 900.88 <b>19</b> 900.88 <b>19</b> 900.88 <b>19</b> 900.88 <b>19</b> 900.88 <b>19</b> 900.36 9000.36 900.36 900.36 900.36 900.36 900.36 9000.36 9





#### Brisbane SA Open Water Championship Meet Australasian Police & Emergency Serv Games - 13/10/2016 to 14/10/2016 Results Cont

Results Cont.								
Event 22 Women 50-5	4 100 LC Meter Bu	utterfly	Event 24 Women 50	0-54 50 LC MBreas	tstroke	Event 27 Men 25-29	9 100 LC Meter Fr	eestyle
1 Jonson, Gail	51 NZ Police	1:21.17	1 Jonson, Gail	51 NZ Police	47.83	3 Southern, Trevor	25 QAS	1:04.74
			2 Barrett, Vicki	53 QPS	57.57	4 Weller, Ross	27 Nsw Police	1:12.00
Event 22 Women 55-5	9 100 LC Meter Bu	utterfly						
1 Hatcher, Sally	59 Rfs Nsw	2:50.43	Event 24 Women 55	5-59 50 LC M Breas	ststroke	Event 27 Men 30-34	4 100 LC Meter Fr	eestyle
. ,			1 Hatcher, Sally	59 Rfs Nsw	1:09.39	1 Sinfield, Paul	30 Nsw Ambulan	
Event 22 Women 65-6	9 100 LC Meter Bu	utterfly						
1 Payne, Robyn	66 QPS	2:40.46	Event 24 Women 65	5-69 50 LC M Brea	ststroke	Event 27 Men 35-39	9 100 LC Meter Fr	eestyle
, , ,			1 Payne, Robyn	66 QPS	1:12.39	1 Fox, Adam	36 QAS	1:08.50
Event 23 Men 22-24 5	0 LC Meter Breast	stroke				2 Petersen, Jeremy	35 WA Police	1:15.00
1 Henderson, Jake	24 WA Police	33.64	Event 24 Women 70	0-74 50 LC MBreas	tstroke	3 Smith, Michael	36 Ses Qld	1:15.85
			1 Coghill, Wendy	70 Maroochy	1:39.55	4 Rowe, Paul	38 Victoria Police	e 1:16.56
2 McDonald, Ryan 23	Nsw Police 35.71					5 Rutledge, Michael	35 Nsw Police	1:19.19
4 Bennett, Jack	23 Victoria Police	38.38	Event 25 Men 22-24	4 200 LC Meter IM				
1 Berniett, odek	20 Victoria i Olice	00.00	1 McDonald, Ryan	23 Nsw Police	2:31.99	Event 27 Men 40-4	4 100 LC Meter Fr	eestyle
Event 23 Men 25-29 5	O I C Motor Broast	ctroko				1 Watson, Mark	41 Nsw Police	1:06.75
	25 QAS	35.97	Event 25 Men 25-29	200 LC Meter IM		2 Settree, Marty	41 Nsw Police	1:09.6
3 Southern, Trevor			2 Southern, Trevor	25 QAS	2:37.56	3 Stephens, Phillip	42 QPS	1:13.02
5 Weller, Ross	27 Nsw Police	43.23				4 Hutchinson, Brad	42 St Johns	1:23.00
			Event 25 Men 35-39	9 200 LC Meter IM				
Event 23 Men 35-39 5			1 Fox Adam	36 QAS	2:57.79	Event 27 Men 45-49	9 100 LC Meter Fr	eestyle
1 Petersen, Jeremy	35 WA Police	40.65	2 Smith, Michael	36 Ses Qld	3:04.51	1 Jones, David	49 NZ Police	1:01.12
2 Fox, Adam	36 QAS	42.35	Powe Paul	38 Victoria Poli	ice DQ	2 Edwards, Paul	45 Nsw Police	1:11.07
3 Rowe, Paul	38 Victoria Police	46.09	Petersen, Jeremy	35 WA Police	NS	3 Jocumsen, Michael	45 QPS	1:11.83
		_				4 Schultz, Anthony	45 CFA	1:11.85
Event 23 Men 40-44 5			Event 25 Men 40-44	4 200 I C Meter IM		5 Hill, Graham	49 Nsw Police	1:22.07
1 Hutchinson, Brad	42 St Johns	41.08	1 Watson, Mark	41 Nsw Police	2:58.31	6 Panaho, Shane	48 QPS	1:26.94
2 Watson, Mark	41 Nsw Police	42.80	2 Hutchinson, Brad	42 St Johns	3:28.16	Baker, Stephen	47 Nsw Police	NS
3 Stephens, Phillip	42 QPS	43.53	3 Stephens, Phillip	42 QPS	3:30.98	Garner, Derek	49 QPS	NS
			3 Stephens, minip	42 (21 3	3.30.70			
Event 23 Men 45-49 5			Event 25 Men 45-49	200 I C Matar IM		Event 27 Men 50-54	4 100 LC Meter Fr	eestvle
1 Schultz, Anthony	45 CFA	42.09	1 Schultz, Anthony	45 CFA	3:06.78	1 Brown, Phillip	51 Nsw Police	1:06.87
2 Jocumsen, Michael	45 QPS	43.68	2 Hill, Graham	49 Nsw Police		2 Holt, Greg	52 Qld Frs	1:07.90
3 Hill, Graham	49 Nsw Police	44.12	Z I IIII, Grananii	47 INSW I Office	3.33.10	3 Stubbs, Michael	51 Ses Nsw	1:10.28
4 Edwards, Paul	45 Nsw Police	46.44	F 25 Mar. 50 F/	4 200   C M-+ IN		4 Brayley, Gary	51 QPS	1:12.25
5 Baker, Stephen	47 Nsw Police	47.14	Event 25 Men 50-54			5 Wendt, Terrence	53 PSBA	1:18.36
			1 Stubbs, Michael 2 Gibson, Glenn	51 Ses Nsw 53 Victoria Pol	3:09.70	6 Jakubans, Stephen	50 WA Police	1:29.94
Event 23 Men 50-54 5			· ·	33 VICTORIA FO	iice 3.37.90	Joon, Ombir	54 Cap Correctio	on NS
1 Gibson, Glenn	53 Victoria Police	43.92		0.04.0001.6.84	15.4	·	'	
2 Wendt, Terrence	53 PSBA	47.68				Event 27 Men 55-59	9 100 LC Meter Fr	eestyle
3 Jakubans, Stephen	50 WA Police	50.20	2 Thompson, Jade	24 QPS	2:52.27	1 Mellor, Peter	56 QPS	1:06.27
4 Keltie, Adrian	54 Victoria Police	53.93		- 00 000   6 14		2 Jacobson, Brett	55 Nsw FR	1:10.81
		_	Event 26 Women 25			3 Ballard, Gary	56 Nsw Police	1:12.23
Event 23 Men 55-59 5			1 Reidy, Kendall	25 NZ Police	2:33.41			
1 Mellor, Peter	56 QPS	43.77				Event 27 Men 60-64	4 100 LC Meter Fr	eestyle
2 Murphy, Kenneth	55 Nsw FR	46.98				1 Cleves, Phil	60 WA Police	1:12.20
		_	1 Carr, Erin	34 WA Police	3:28.02	2 McMurray, Bryan	63 NZ Dcs	1:20.74
Event 23 Men 65-69 5			2 Hatcher, Chloe	32 Rfs Nsw	4:14.06			
1 Smith, Bruce	65 QFES	49.84				Event 27 Men 65-69	9 100 LC Meter Fr	eestyle
Shannon, Richard	65 Nsw Retired P	NS	Event 26 Women 40			1 Smith, Bruce	65 QFES	1:27.64
			1 Stewart, Donna	40 QPS	3:35.08			
Event 24 Women 22-2			Fuller, Toni	40 Nsw Police	· NS	Event 27 Men 70-74	4 100 LC Meter Fr	eestyle
2 Thompson, Jade	24 QPS	37.23				1 Harris, Leonard	70 Sls Qld	1:19.89
			(Event 26 Women 4		•	2 Gayther, Bill	72 Victoria Police	e 1:29.7
Event 24 Women 25-2	9 50 LC M Breasts	troke	Pyke, Melinda	43 QPS	NS	3 Mathews, Stephen	72 Nsw Police	1:43.36
1 Reidy, Kendall	25 NZ Police	35.46						
3 Kruger, Leigh	27 PSBA	44.34	Event 26 Women 45	5-49 200 LC Meter		Event 27 Men 80-8	4 100 LC Meter Fr	eestvle
			1 Burns, Emma	46 NZ Police	3:04.71	1 Anstee, Ron	81 Victoria Police	
Event 24 Women 30-3	4 50 LC M Breasts	troke				, -		
1 Saville, Lucy	31 QPS	39.53	Event 26 Women 50	0-54 200 LC Meter	IM	Event 28 Women 2	2-24 100 LC Mtr F	reestyle
2 Hatcher, Chloe	32 Rfs Nsw	1:00.03	1 Jonson, Gail	51 NZ Police	3:03.36	1 Thompson, Jade	24 QPS	1:09.91
•						3 Martin, Caroline	24 WA Police	1:40.1
Event 24 Women 40-4	4 50 LC M Breasts	troke	Event 26 Women 55	5-59 200 LC Meter	IM	,,		
1 Stewart, Donna	40 QPS	44.41	1 Hatcher, Sally	59 Rfs Nsw	5:43.46	Event 28 Women 2	5-29 100 LC Mtr F	reestyle
2 Pyke, Melinda	43 QPS	51.40				2 Kruger, Leigh	27 PSBA	1:12.78
Fuller, Toni	40 Nsw Police	NS	Event 26 Women 65	5-69 200 LC Meter	IM		2, . 55, (	2./ 0
. unor, rom	10 14344 1 01100	143	1 Payne, Robyn	66 QPS	4:54.73	Event 28 Women 3	0-34 100 LC M+r E	reestyle
Event 24 Women 45-4	0 50 I C M Prosets	troko				1 Nevell, Belinda	33 QPS	1:03.43
1 Bloom, Diane	48 Victoria Police		Event 27 Men 22-24	4 100 LC Meter Fre	eestyle	2 Saville, Lucy	31 QPS	1:06.11
2 Stubbs, Michelle	49 Woolgoolga	55.92		24 WA Police	56.29	3 Carr, Erin	34 WA Police	1:25.13
3 Rowe, Janet	49 Vic Esta	1:52.52	2 Bennett, Jack	23 Victoria Police		4 Hatcher, Chloe	32 Rfs Nsw	1:43.41
J NOWE, Janet	T/ VIC LSIA	1.52.52	McDonald, Ryan	23 Nsw Police	NS	Devereux, Kristy	33 WA Police	NS
						Develoux, Initially	00 ++A   Olice	. 43



Brisbane SA Open Water Championship Meet Australasian Police & Emergency Serv Games - 13/10/2016 to 14/10/2016 Results Cont.

1 Minor, Katie 37 WA Police 1:	tyle
	12.91
Event 28 Women 40-44 100 LC Mtr Frees	tvle

1 Fuller, Toni	40 Nsw Police	1:16.87
2 Stewart, Donna	40 QPS	1:19.54
3 Pyke, Melinda	43 QPS	1:31.19
Event 28 Women 45-49	100 LC Mtr Fre	estyle
1 Burns, Emma	46 NZ Police	1:13.69
2 Bloom, Diane	48 Victoria Polic	e 1:27.66
3 Stubbs, Michelle	49 Woolgoolga	1:34.94
4 Rowe, Janet	49 Vic Esta	
1:51.94		

Event 28 Women 5	50-54 100 LC Meter	Freestyle
1 Jonson, Gail	51 NZ Police	1:15.00
2 Barrett, Vicki	53 QPS	1:42.58

Event 28 Women 55-5	59 100 LC Meter Fi	eestyle
1 Hasemann, Marie	59 Alex Head Sls	1:31.74
2 Hatcher, Sally	59 Rfs Nsw	2:06.76

100 LC Meter	Freestyle
66 QPS	1:50.92
100 LC Meter	Freestyle
70 Maroochy	3:12.53
200 LC M Free	style Relay
В	2:03.30
Α	2:06.90
Α	2:10.48
Α	2:16.46
Α	2:23.78
	66 QPS 100 LC Meter 70 Maroochy 200 LC M Free B A A

Event 29 Men 24	Ю-279 200 LC M F	reestyle Relay
1 Nsw FR	Α	2:11.55

Event 29 Men 280	-319 200 LC M Fr	eestyle Relay
1 Victoria Police	В	3:20.76

FAGUE 20 MADINE	1 200-237 200 LC	ivi rieestyle
Relay		
1 NZ Police	Α	2:16.

	Event 30 Wome	n 240-279 200	LC M Freestyle
	Relay		
	1 Rfs Nsw	Α	
	2:51.88		
	Event 31 Mixed	160-199 200 L	СМ
	Freestyle Relay		
	1 WASHA	Α	2:03.40
	2 TEAMA	Α	2:07.31
	3 WADOL	Α	2:40.72
	Event 31 Mixed	1 200-239 200 1	СМ
	Freestyle Relay		<b>•</b>
	1 KIWIS	Α	2:10.68
	2 SCPOP	Ā	2:15.86
,	3 BLUEB	A	2:28.56
	3 BLOLD	A	2.20.30

Freestyle Relay			
1 ANZAC	Α	2:13.16	
2 QLDBE	Α	2:21.42	

Event 31 Mixed 240-279 200 LC M



### Learn English or French and connect with the world



ILSC Language Schools has been offering language training programs to International students from more than 100 countries since 1991, and is the largest and longest running of ILSC Education Group's 5 divisions, which also include Colleges, Teacher Training, Corporate Training, and Continuing Education.

PROUDLY SUPPORTING THE QUEENSLAND POLICE AND EMERGENCY SERVICES SPORTING GAMES

www.ilsc.com