

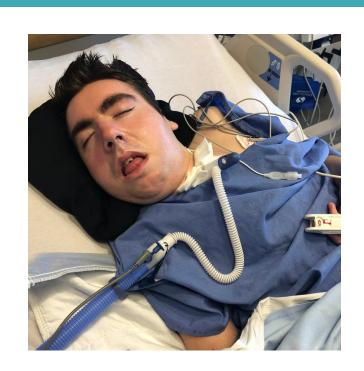
KCNTI gene mutations can result in debilitating seizures and profound developmental stagnation.

Most children never learn to walk or talk.













Urgent Need for Better Treatments

Treatments that relieve signs and symptoms and improve quality of life

Treatments that do not sedate infants during key developmental periods

Disease-modifying treatments that allow children to...

- Use their hands
- Lift their heads
- Interact with their families Communicate their basic needs
 - Continue to learn
 - Smile for their families



Our Mission

Accelerate Drug Development for KCNTI-Related Epilepsies

Create a clinical trial-ready community



Patient identification, education and support

De-risk research by providing...



Longitudinal patient data



Biorepository



Funding

Roundtable Agenda

Speaker	Topic
Sophie Hill, PhD	Reduction of Kcnt1 is therapeutic in mouse models of SCN1A and SCN8A
Children's Hospital of Philadelphia / University of Michigan	epilepsy
Dr. Jitendra Kumar Sahu, DM	KCNT1-related Infantile Epileptic Spasms Syndrome
Professor, Pediatric Neurology Unit,	
Postgraduate Institute of Medical Education & Research, India	
Dr. David Bearden	Natural History of KCNT1-related Epilepsy
Department of Neurology and Pediatrics,	
University of Rochester Medical Center	
Rebecca Schapiro, M.S. Candidate	Cardiovascular Risks for Individuals with KCNT1-Related Epilepsy
Human Genetics and Genetic Counseling,	
Stanford University School of Medicine	
Jay Pathmanathan, MD, PhD	Longitudinal EEG data acquisition for the development of EEG
Neurology and Epilepsy, Beacon Biosignals	biomarkers of KCNT1
Dr. Michael Alber	Pimozide therapy of single patients with KCNT1 encephalopathy
University Hospital and Faculty of Medicine Tübingen	
Jacopo C. DiFrancesco, M.D., Ph.D.	Precision medicine approach with fluoxetine in a patient with KCNT1-
Neurology, Fondazione IRCCS San Gerardo dei Tintori,	related drug-resistant focal epilepsy
University of Milano-Bicocca, Monza	
Professor Rima Nabbout	 EGG biomarkers in KCNT1 related epilepsy infancy with migrating
Hôpital Necker - Enfants Malades	focal seizures
	 Systematic review of therapies in KCNT1-related epilepsies
Dr. David Bearden,	KCNT1-related Epilepsy: Where are we now, and where are we going?
Department of Neurology and Pediatrics,	
University of Rochester Medical Center	
All	Open Q and A to all speakers, discussion

Please Participate!

- Captions are available live
 - Click the three dots in lower right corner > "More" > "Captions"
 - Choose your language
- Please use the chat during the presentations
 - Add comments, questions, discussion items, useful resources, desires to collaborate, kudos to speakers
- Create community
 - Foundation can make connections for you

KCNTI Epilepsy Foundation Update: Population



Our Families and Estimated Prevalence

300 families in 38 countries¹

Estimated 1,000 - 2,500 individuals in U.S.

and 33,000 worldwide¹



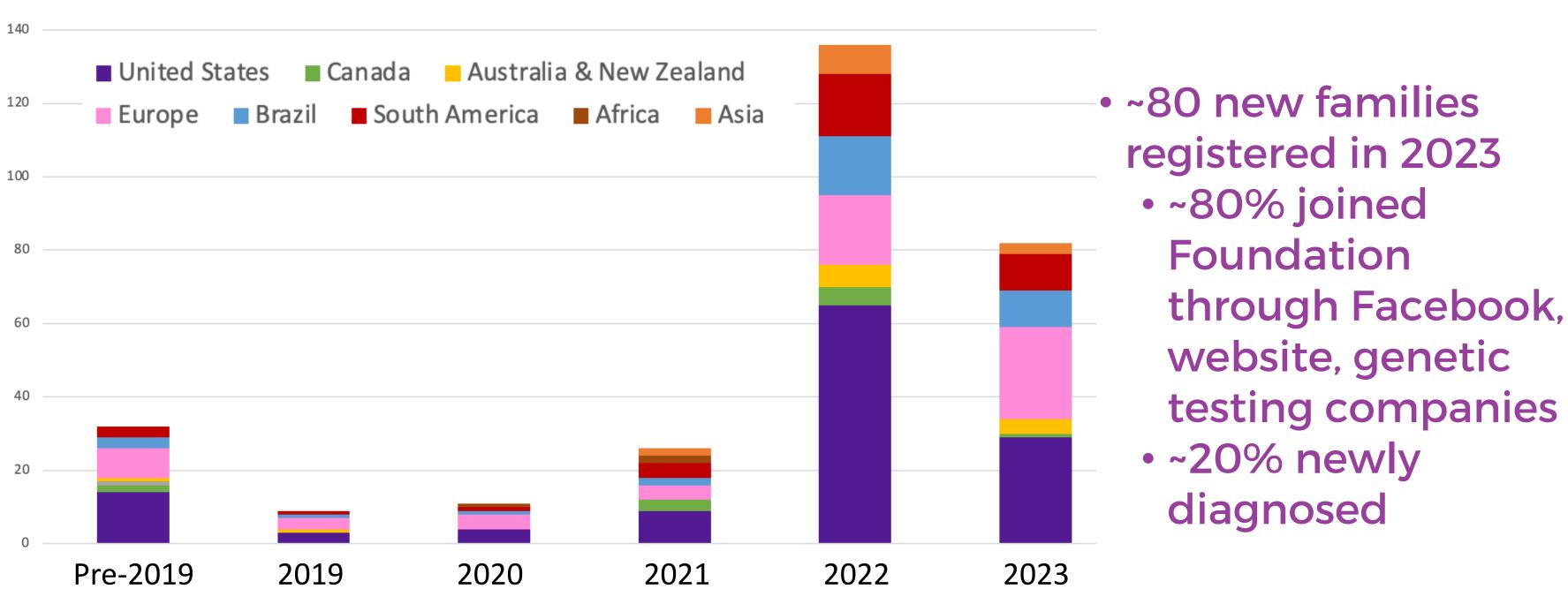
 24 known deaths since tracking started in 2021

• 7 deaths in 2023



New Families Identified Around the World





KCNTI Epilepsy Foundation Update: Initiatives



Data Initiatives

Electronic Medical Record Analysis

- Patient families allow import of electronic medical records through Invitae's Ciitizen platform
- 62 patients from USA enrolled
- Upcoming: analysis by Foundation and CHOP
- Data available by request for your own analysis!



Facebook data analysis by Trend Community

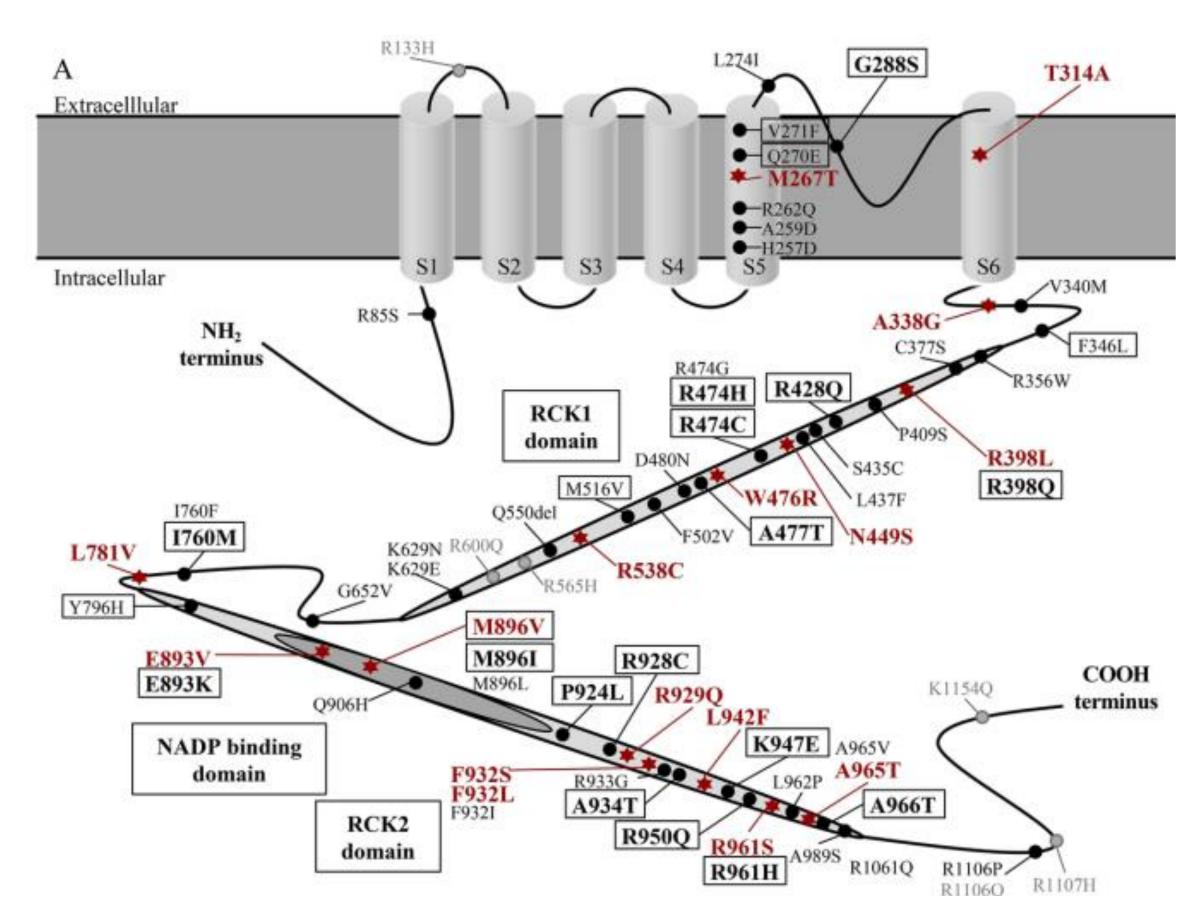
- Deidentified data
- Consent from private group admins

Electronic seizure diary

- Chosen in collaboration with other developmental epilepsies
- Familiarize families with use as part of Clinical Trial Readiness program

KCNTI Variants of Unknown Significance Need Classification

- 248 individuals
- 64 mutations identified
 - 24 recurrent mutations represent nearly half of cohort
 - G288S, A934T, R474H,
 R428Q, R398Q, R950Q
- Many reported variants are VUS
- Seeking approaches to recategorize VUS
 - Important for clinical trial initiation



KCNTI Assets: Patient-Derived Samples

Clinical Research ID

Variant	Biosample type	Location
c.2797 C>G; p.Arg993Gly	PBMCs, plasma, and white blood cell pellets	Van Andel Institute
c.1421 G>A; p.Arg474His	PBMCs, plasma, and white blood cell pellets	Van Andel Institute
c.1421 G>A; p.Arg474His	PBMCs, plasma	Van Andel Institute
	PBMCs, plasma, whole blood	Van Andel Institute
c.2849G>A; p.Arg950Gln		
c.1421 G>A; p.Arg474His		
c.1283G>A; p.Arg428Gln		
c.820C>A; p.Leu274Ile		
c.1421 G>A; p.Arg474His		
c.1193G>A; p.Arg398Gln		
c.862G>A; p.Gly288Ser		
	Post-mortem brain tissue	University of Maryland Brain Bank

KCNTI Assets: Human Cell Lines


Variant	Cell line type	Location
c.1283G>A; p.Arg428Gln	fibroblast	Tim Yu, BCH
c.1661G>A; p.Gly554Glu	fibroblast	Tim Yu, BCH
c.2849G>A; p.Arg950Gln	fibroblast	Tim Yu, BCH
c.1421 G>A; p. Arg474His	IPSC, fibroblast	Tim Yu, BCH
c.1421 G>A; p. Arg474His	IPSC, fibroblast	Tim Yu, BCH
c.862G>A; p.Gly288Ser	IPSC	Al George, Northwestern
c.2849G>A; p.Arg950Gln	IPSC	Al George, Northwestern
c.2800 G>A; c.Ala934Thr	IPSC	Yucai Chen, Shanghai Children's Hospital
Pro924Leu	Engineered IPSC	Leonard Kaczmarek, Yale

Working to transfer lines to Van Andel Institute

KCNTI Assets: Mouse Models

Mouse variant	Human variant equivalent	Location
L437F	L456F	Tracey Gertler, Lurie Children's
R455H	R474H	Matt Weston, Virginia Tech
Y777H	Y796H	Matt Weston, Virginia Tech
R409Q	R428Q	Matt Weston, Virginia Tech
P905L	P924L	Steve Petrou, Florey Institute
Y777H	Y796H	Leonard Kaczmarek, Yale
R409Q	R428Q	Jon Lippiat, Leeds
Knockout		Christopher Lingle, Washington University
Conditional KO		Christopher Lingle, Washington University

Requesting Assets



https://combinedbrain.org/biorepository-sample-request/

Foundation Grant Initiatives

- Million Dollar Bike Ride 2023
 - June Ride in Philadelphia
 - Call for Grants September
 - Announcing winner in December
 - Repeat in 2024
- Internal grant- to launch in Q1 of 2024







Other 2024 Foundation Projects

Research/Medicine Directed

- Consensus treatment recommendations
- Investigate cardiac involvement in KCNT1
- Applied for FDA patient Listening Session
- Conceptual model development

Patient/Family Facing

- Enhancing parent support programs
 - Bereavement support group
- Clinical Trial readiness education programs

Shared

Family meeting/Conference

THANKYOU!





Roundtable Agenda

Speaker	Topic
Sophie Hill, PhD	Reduction of Kcnt1 is therapeutic in mouse models of SCN1A and SCN8A
Children's Hospital of Philadelphia / University of Michigan	epilepsy
Dr. Jitendra Kumar Sahu, DM	KCNT1-related Infantile Epileptic Spasms Syndrome
Professor, Pediatric Neurology Unit,	
Postgraduate Institute of Medical Education & Research, India	
Dr. David Bearden	Natural History of KCNT1-related Epilepsy
Department of Neurology and Pediatrics,	
University of Rochester Medical Center	
Rebecca Schapiro, M.S. Candidate	Cardiovascular Risks for Individuals with KCNT1-Related Epilepsy
Human Genetics and Genetic Counseling,	
Stanford University School of Medicine	
Jay Pathmanathan, MD, PhD	Longitudinal EEG data acquisition for the development of EEG
Neurology and Epilepsy, Beacon Biosignals	biomarkers of KCNT1
Dr. Michael Alber	Pimozide therapy of single patients with KCNT1 encephalopathy
University Hospital and Faculty of Medicine Tübingen	
Jacopo C. DiFrancesco, M.D., Ph.D.	Precision medicine approach with fluoxetine in a patient with KCNT1-
Neurology, Fondazione IRCCS San Gerardo dei Tintori,	related drug-resistant focal epilepsy
University of Milano-Bicocca, Monza	
Professor Rima Nabbout	EGG biomarkers in KCNT1 related epilepsy infancy with migrating
Hôpital Necker - Enfants Malades	focal seizures
	 Systematic review of therapies in KCNT1-related epilepsies
Dr. David Bearden,	KCNT1-related Epilepsy: Where are we now, and where are we going?
Department of Neurology and Pediatrics,	
University of Rochester Medical Center	
All	Open Q and A to all speakers, discussion

THANKYOU!



