

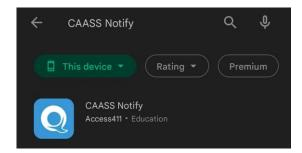



Parent/Guardian app install and setup guide



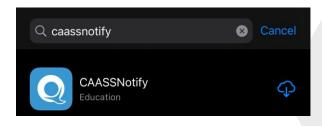


Google Play Store





Apple Store



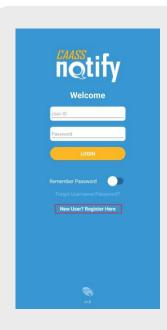


Step 1: Install the application



Step 2: Register inside the application

 The registration key is unique to each student and will be provided by the schools CAASS Administrator.







Welcome

Here are your notifications:

Tardy



Smith, Jeremy

Jeremy arrived to school tardy today on Dec 29 2020 9:18AM.

Received 12/29/2020 9:20:28 AM

Present, On-Time Jones, A'miyah



Jones, A'miyah A'miyah arrived to school on-time today on Dec 29 2020 7:23AM.

Received 12/29/2020 7:28:01 AM

Absent



Jones, A'miyah

A'miyah is absent from school on Dec 28 2020 3:00PM.

Received 12/28/2020 3:00:00 PM

School Exit



Smith, Darron

Darron has exited school today on Dec 28 2020 7:23AM.

Received 12/28/2020 2:01:52 PM

Absent



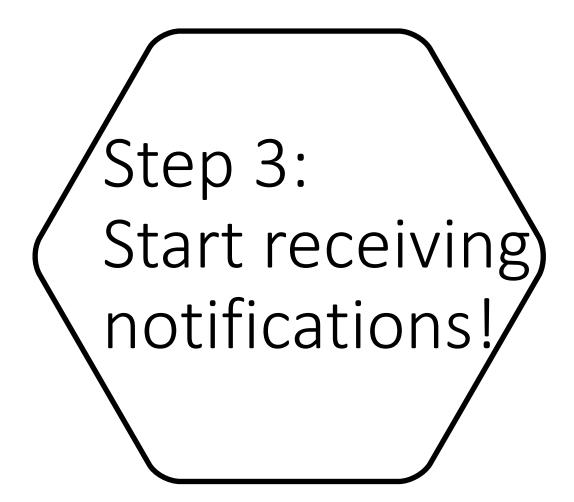
Smith, Jeremy

Jeremy is absent from school on Dec 28 2020 3:00PM.












Frequently Asked Questions

- Q: Where do I get a registration key for my child?
- A: The registration key is provided by the school CAASS Admin.
- Q: How many students can I register at a time?
- A: As many as you like. Click the person icon to register additional students.
- Q: Can I register my children who attend different schools?
- A: Yes, the app supports multi-school use.
- Q: Does my child's school need CAASS to use Notify?
- A: Yes, CAASS is required to use Notify.
- Q: How long will I see notifications in the app?
- A: Notifications are active for 30 days.
- Q: What devices are supported?
- A: Devices that support Android 5.0 Lollipop and Apple 14.0 iOS and newer.





Support

- Please contact our support team to assist you!
- Access411.com
- 800-574-0236 ext: 5
- Support@Access411.com
- Available Monday-Friday
- 6:30am to 6pm est.

