
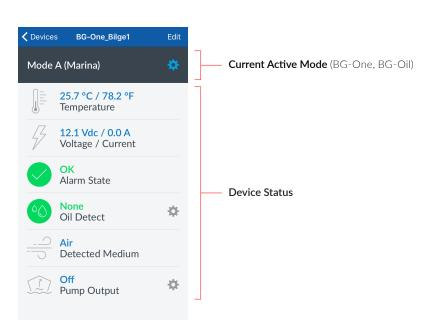
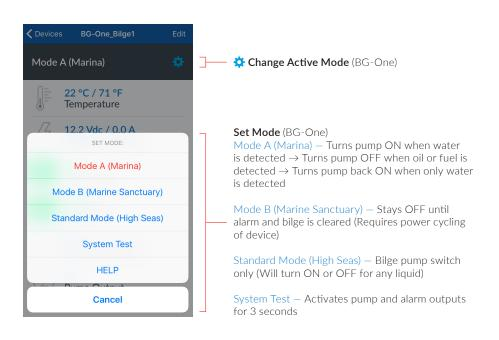
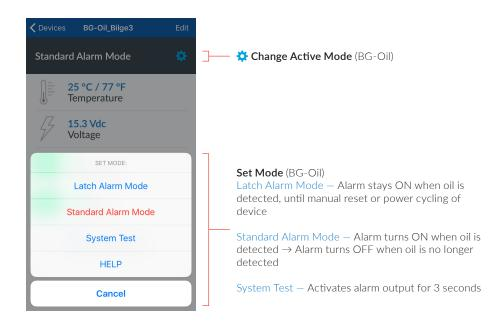


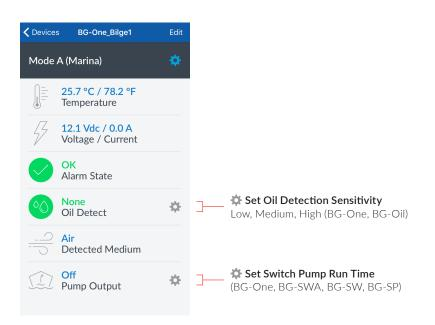
Note: System test, device name, and mode changes are only allowed within the first (1) minute upon power up.

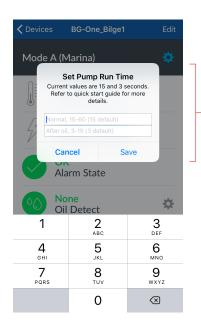












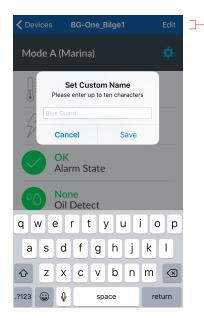
Set Switch Pump Run Time*

(BG-One, BG-SWA, BG-SW, BG-SP) After Water Detection Event (Normal) — Set pump run time (15-60 seconds). Factory default is 15 seconds

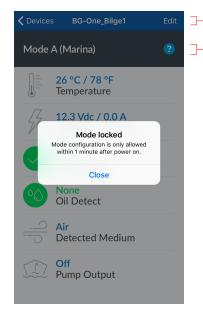
After Oil Detection Event — Set pump run time after oil detection (3-15 seconds). Factory default is 3 seconds (BG-One Only)

*After water is detected or water is detected for five seconds after oil is detected, the pump will be activated. The pump timer set above will start when the sensor detects air during pump activation. As long as the BG-One is sensing water, the switch/pump will be on.



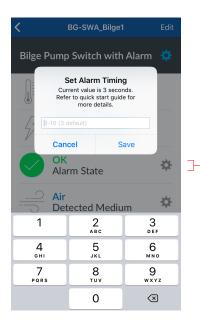


"Edit" Set Custom Name (Up to 10 Characters)



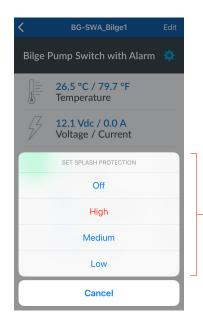
Edit Locked Locks after 1 minute (Requires power cycling of device to unlock)
Mode Locked Locks after 1 minute (Requires

? Mode Locked Locks after 1 minute (Requires power cycling of device to unlock)



Set Alarm Timing* 3-10 seconds (BG-SWA)

*If the sensor continues to see water while the pump is on for the set alarm time, the high water alarm will activate. Factory default is 3 seconds.



Set Splash Protection (BG-SWA, BG-SP) Off, Low, Medium, High

