









BLOCK

LIT - DIFFUSE

DATE	PROJECT	CAT#	FIXTURE TYPE

OVERVIEW

BLOCK can do it all. The lightweight body is made entirely of recycled PET acoustic material using custom cuts and folds engineered by Sabin. This design enables full recyclability at end-of-life and accommodates light engines by others. With a production and shipping time as quick as two weeks, BLOCK, both lit and unlit, is a great choice for arrays and cloud configurations within any project restraint.

QUICK FACTS

- · Direct, indirect, or bidirectional light output
- Available in 2700 / 3000 / 3500 / 4000 CCT at 90+ Color Rendering Index (CRI)
- Length/width in preset dimensions ranging from 13 x 13 IN to 48 x 24 IN
- · Custom heights between 8 36 IN
- · Optional integration of motion sensors, Wi-Fi, and/or speakers
- Quick ship in 2 weeks
- NRC rating of .85+



SPECIFICATIONS

SERIES LENGTH/WIDTH ¹			HEIGHT ¹ D		DIREC	DIRECT OUTPUT/SIZE					
BLK-L-DF 13" X 13" (321 MM X 321 MM) 24" X 13" (621 MM X 321 MM) 48" X 13" (1231 MM X 321 MM) 24" X 24" (621 MM X 621 MM) 48" X 24" (1231 MM X 621 MM)		12" (300 MM) 24" (600 MM) 30" (750 MM) 36" (925 MM) CH2		DLP DMP DHP	13" X 13" 1000 LM 1500 LM 2000 LM	13" X 24" 2000 LM 2250 LM 2500 LM	24" X 24" 3000 LM 4000 LM 5000 LM	3000 LM 4000 LM 5000 LM	4000 LM 5000 LM		
INDIRECT OUTPU	INDIRECT OUTPUT ³ CCT CIRCUIT		CIRCUIT	CONTRO	DL VO	VOLTAGE		FELT COLOR (9 MM)		TRIM COLOR	
INA NO OUTPUT 1750 750 LM 1000 1000 LM 1500 1500 LM 13000 3000 LM ⁴ CIO CUSTOM OUTPUT ⁵		27K 30K 35K 40K	SC SINGLE CIRCUIT DC DUAL CIRCUIT (SHARED DIMMING	10 O-10V	UNV	UNV 120/2		9 REPLACE "" WITH DESIRED COLOR CODE FROM SWATCHES		T RE	O TRIM PLACE "" WITH SIRED COLOR CODE OM SWATCHES
CORD COLOR ⁶ MOUNTING			•	CA	CANOPY 8			FACTORY OPTIONS 9			
PC REPLACE "" WITH		CODE)7	RBK	RWH ROUND WHITE RBK ROUND BLACK SWH SQUARE WHITE SBK SQUARE BLACK		CK ITE	EM I SGC STGC CT CCP I FLT SCF	CUSTOM SUSPENSION LENGTH 24" - 120" 10 EMERGENCY BATTERY STANDARD GRID CLIP TEGULAR GRID CLIP CUSTOM THREAD + (COLOR CODE) 7 INCLUDE 2" CANOPIES SHIP FLAT " CENTER FEED BABA COMPLIANT			

- IMPERIAL DIMENSIONS ARE NOMINAL. ACTUAL DIMENSIONS ARE METRIC. CUSTOM HEIGHTS AVAILABLE BETWEEN 8" 36" (200 925MM). ONLY AVAILABLE IN LAMBERTIAN DISTRIBUTION.
- AT LEAST ONE DIMENSION (LENGTH OR WIDTH) MUST BE 24" (600 MM) FOR OUTPUT >1500 LM. CONSULT FACTORY.
- POWER CABLE IS 18" LONGER THAN SUSPENSION LENGTH, CONSULT FACTORY FOR LONGER LENGTHS
- REPLACE "__"WITH DESIRED COLOR CODE FROM SWATCHES.
 5" (127MM) CANOPY PROVIDED FOR FEED. 2" (50.8MM) CANOPY FOR NON-FEED PROVIDED UPON REQUEST.
- LEAVE BLANK IF NOT APPLICABLE. STRING TOGETHER MULTIPLE SELECTIONS.

 REPLACE "__" WITH LENGTH OF DESIRED SUSPENSION.

 BY DEFAULT, FIXTURES WILL SHIP ASSEMBLED SHIPPING FLAT WILL REDUCE SHIPPING VOLUME.

EXAMPLE PART NUMBER: BLK-L-DF-13(321)-13(321)-30(750)-DHP-11500-30K-SC-10-UNV-9JD-NT-PCWH-ACBLK-RWH

COLOR SWATCHES

BLK-L-DF





BISQUE - BS


CANARY - CN

FLINT - FL



SUSPENSION STRAP

BEETROOT - BT BIRCH - BH1



POWER CORD/SUSPENSION CABLE



AZURE - AZ BLUFF - BF CITRUS - CI CLAY - CY CURRANT - CN DUNE - DU EMERALD - EM FERN - FE FROST-FS HIBISCUS - HI INDIGO - IN IRIS - IR ONYX - OX SAGE - SG LIME - LM OLIVE - OL POPPY - PO SHELL-SH

STONE - ST

THREAD

SLATE - SL

SPRUCE - SU

SKY-SK



Colors are subject to slight variation from your screen or paper to the finished product. Contact the factory for additional color options.





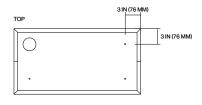


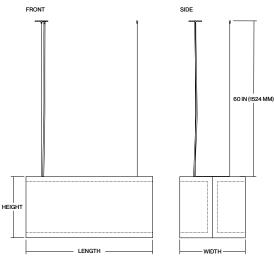


LIT - DIFFUSE

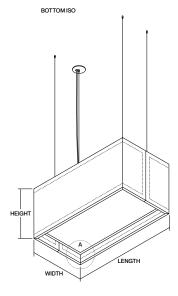
DATE	PROJECT	CAT#	FIXTURE TYPE

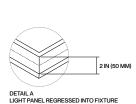
DIMENSIONS

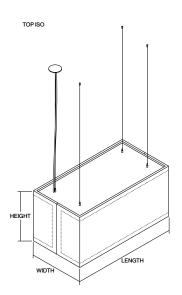












- IMPERIAL DIMENSIONS ARE NOMINAL. ACTUAL DIMENSIONS ARE METRIC.
 ALL STANDARD DIMENSIONS ARE ECO-CONSCIOUS, MAXIMIZING MATERIAL USE AND MINIMIZING WASTE.
 CUSTOM DIMENSIONS RESULT IN EXCESS MATERIAL WASTE.
 PLEASE CONSULT THE FACTORY FOR WEIGHTS SPECIFIC TO CONFIGURATION.









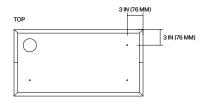


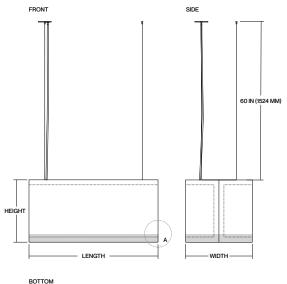


LIT - DIFFUSE

DATE	PROJECT	CAT#	FIXTURE TYPE

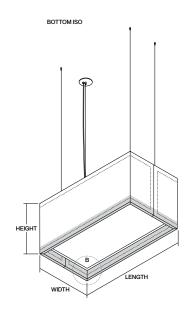
DIMENSIONS - WITH TRIM

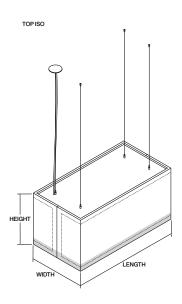


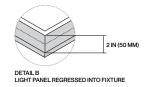


















IMPERIAL DIMENSIONS ARE NOMINAL. ACTUAL DIMENSIONS ARE METRIC.
ALL STANDARD DIMENSIONS ARE ECO-CONSCIOUS, MAXIMIZING MATERIAL USE AND MINIMIZING WASTE.
CUSTOM DIMENSIONS RESULT IN EXCESS MATERIAL WASTE.
PLEASE CONSULT THE FACTORY FOR WEIGHTS SPECIFIC TO CONFIGURATION.

NOTES

BLK-L-DF

DATE	PROJECT	CAT#	FIXTURE TYPE

ACOUSTIC MATERIAL

OUR PET (POLYESTER) FELT PANELS CONTAIN MINIMUM 60% POST-CONSUMER RECYCLED POLYESTER STAPLE FIBER. IT IS MOISTURE RESISTANT, FIRE RATED, RECYCLABLE, AND AN OUTSTANDING ABSORBER OF ACOUSTIC ENERGY.

- FIRE RETARDANT: ASTEM E84 CLASS A . EN13501 CLASS B
- DECORATIVE: 18 STANDARD COLORS OF 1.5 MM & 16 STANDARD COLORS OF 9 MM
- CONSTRUCTION: 100% POLYESTER FIBER (PET)

CONSTRUCTION

ACOUSTIC LUMINAIRE COMPRISED OF ≥ 60% RECYCLED PET MATERIAL UTILIZING SEWN CONSTRUCTION TO MAXIMIZE STRENGTH, DURABILITY AND SOUND ABSORBENCY.

CERTIFICATES/LISTING

TESTED IN ACCORDANCE WITH NEC. ANSI/NFPA 70 STANDARDS, INDOOR USE ONLY. SUITABLE FOR DRY LOCATIONS, IP20, ROHS COMPLIANT. TITLE 24 JA8-2016 FOR 90 CRI CONFIGURATIONS ONLY

FOR LIT UNITS, ETL LISTED IN ACCORDANCE WITH UL STANDARDS.

ESTIMATED LIFETIME (LIT ONLY)

70 = >60.000 HOURS

LUMINOUS FLUX MAINTENANCE LIFE L⁷⁰(9K) BASED ON IES TM-28-147 9000-HOUR TEST $AT TA = 45^{\circ}C$

OPTICS (LIT ONLY)

INJECTION MOLDED, CUT OR EXTRUDED ACRYLIC LENS DESIGNED FOR EFFICIENT AND HOMOGENEOUS LIGHT DISTRIBUTION WITH SUPERIOR COLOR OVER ANGLE PERFORMANCE. BEAM CONTROL AVAILABLE ON SELECT CONFIGURATIONS DOWN TO 15° AND UP TO +90°. OPTICS ARE FIELD CHANGEABLE.

LED LIGHT ENGINE (LIT ONLY)

LIGHT MODULE INCORPORATES PREMIUM LEDS WITH HEAT SINK TO MAXIMUM LIFETIME AVAILABLE IN 2700K, 3000K, 3500K OR 4000K CCT WITH >90 CRI, COLOR ACCURACY = MINIMUM 2.2X SDCM @ 3000K ±66K ΔUV +0.0004 STANDARD DEVIATION COLOR MATCHING (SDCM) BASED ON ANSI STANDARD C78.377A INDICATING THE VISIBLE VARIANCE IN CORRELATED COLOR TEMPERATURE, ALSO REFERRED TO AS "MACADAM ELLIPSE."

MOUNTING

SUSPENDED BY VARIOUS METHODS INCLUDING 1/16" AIRCRAFT CABLE, STRAPS, GRID CLIPS OR 3/8" THREADED ROD (ADAPTERS PROVIDED, THREADED ROD BY OTHERS), AIRCRAFT CABLE IS AVAILABLE IN PRECUT LENGTHS OF 60" (1524 MM) OR CUSTOM LENGTH FROM 24" (600 MM) TO 120" (3048 MM).

FOR LIT UNITS, FABRIC-COVERED POWER CORD IS PROVIDED ALONG WITH A 5" (127 MM) FEED

CARE

ACOUSTIC PET FELT: REMOVE DUST WITH COMPRESSED AIR, A VACUUM OR LINT ROLLER.

ALUMINUM & POLYMER COMPONENTS: REMOVE DUST AND DEBRIS WITH A CLEAN, DRY, LINT-FREE CLOTH.

WARRANTY

FIXTURE RATED FOR OPERATION IN CONDITIONED ENVIRONMENTS UP TO 77°F (25°C). FIXTURE IS WARRANTIED TO BE FREE FROM DEFECTS AND/OR FAILURE UNDER NORMAL USE AND PROPER STORAGE FOR FIVE (5) YEARS FROM DATE OF SHIPMENT.

DIMMING (LIT ONLY)

STANDARD 120-277V CONSTANT CURRENT DRIVER INCLUDES 0-10V ANALOG DIMMING TO 1%

OPTIONS FOR LUTRON ECOSYSTEM AT 120/277V, TRIAC/ELV DALI, DMX, AND WARM DIM AVALIABLE ON SELECT PRODUCTS, CONSULT FACTORY.

ELECTRICAL (LIT ONLY)

HIGH QUALITY CLASS PISOLATED POWER SUPPLY WITH UNIVERSAL (120-277VAC) AND 347V INPLIT VOLTAGE MEETS UL OPERATION RATING DRY & DAMP (IP40) MAX 185°F (85°C) FOR 50,000 HOUR LIFE. LUMINARIES ARE PRE-WIRED WITH FACTORY INSTALLED BRANCH CIRCUIT WIRING

POWER FACTOR:

- 0.95 @ 120VAC - 0.90 @ 277VAC
- 0.90 @ 347VAC

FOR FIXTURES SPECIFIED WITH AN EMERGENCY BATTERY/DRIVER: 6W-20W INTEGRAL BATTERY (OUTPUT DEPENDENT) WITH SELF-TESTING/METAL TEST SWITCH/INDICATOR LIGHT (BI-COLOR). UP TO 15% OF TOTAL LUMEN OUTPUT FOR A MINIMUM OF 90 MINUTES. LISTED TO UL924 AND TESTED TO CSA 22.2 NO.141 FIELD OR FACTORY INSTALLATION (INDOOR AND DAMP). OUTPUT CLASS 2 COMPLIANT. INPUT CEC TITLE 20 COMPLIANT.

CONSULT FACTORY FOR SPECIFIC PRODUCT CONFIGURATIONS.









