# LAYER DISC

# LYR-D-L-DL

### **LIT - DOWNLIGHT**

DATE	PROJECT	CAT#	FIXTURE TYPE

#### **OVERVIEW**

LAYER is a system for forming planes and activating space. It's designed to layer with other products, create visual hierarchy, or suspend as a pendant. It excels with lower ceilings, serves as an excellent build-in option for a space requiring more visual structure and sound absorption, and can adapt to other existing units. LAYER's versatility allows for discovery throughout the design process. There are 4 shapes in the LAYER family: DISC, OBROUND, TRIANGLE, and RECTANGLE.

#### **QUICK FACTS**

- · Direct, indirect, or bidirectional light output
- Downlights have multiple beam spreads: 15°, 25°, 40°, 60°, and 90°
- Available in 2700/3000/3500/4000 CCT at 90+ Color Rendering Index (CRI)
- Flexible mounting options for simple retrofit installation
- Custom diameters available between 12 47 IN
- NRC rating of .85+



## **SPECIFICATIONS**

SERIES	DIAMETER1		DIRECT OUTPUT 3		DIRE	DIRECT OPTIC			DIRECT TRIM	
LYR-D-L-DL	24" (600 MM) 35" (900 MM) 47" (1200 MM) CD2		D750 750 LM D1500 1500 LM D2000 2000 LM D2500 2500 LM D3000 3000 LM		DNS DSP DFL DWF DGA	P 25° SPOT - 40° FLOOD F 60° WIDE FLOOD			LRW ROUND WHITE LRB ROUND BLACK	
CCT CIRCUIT			CONTROL			VOLTAGE FE		FELT C	FELT COLOR (1.5 MM)	
27K SC SINGLE CIRCUIT 30K 35K 40K		10 0-10V TO 1%			UNV 120V/277V 15_			REPLACE "" WITH DESIRED COLOR CODE FROM SWATCHES		
CORD COLOR 5 MOUNTING		(		CANOPY 7		FACTORY OPTIONS 8				
PC REPLACE "_" WITH  DESIRED COLOR CODE  FROM SWATCHES		ST 60" S TRD 3/8" DTS DIRE	60" STRAP + (COLOR CODE) 6 D 3/8" THREADED ROD S DIRECT TO STRUT			RBK ROUND BLACK SWH SQUARE WHITE SBK SQUARE BLACK		CUSTOM SUSPENSION LENGTH 24" - 120"  EMERGENCY BATTERY C STANDARD GRID CLIP C TEGULAR GRID CLIP C CUSTOM THREAD + (COLOR CODE)  P INCLUDE 2" CANOPIES C CENTER FEED BABA COMPLIANT		

- IMPERIAL DIMENSIONS ARE NOMINAL. ACTUAL DIMENSIONS ARE METRIC. CUSTOM DIAMETERS AVAILABLE BETWEEN 24" 47" (600 1200 MM). 24" (600 MM) DIAMETER MINIMUM FOR OUTPUT >1500 LM.
- GENERAL AMBIENT ONLY AVAILABLE LIP TO 2000 LM
- POWER CABLE IS 18" LONGER THAN SUSPENSION LENGTH. CONSULT FACTORY FOR LONGER LENGTHS.
- REPLACE "\_\_" WITH DESIRED COLOR CODE FROM SWATCHES.
  5" (127 MM) CANOPY PROVIDED FOR FEED. 2" (50.8 MM) CANOPIES FOR NON-FEED UPON REQUEST.
  LEAVE BLANK IF NOT APPLICABLE. STRING TOGETHER MULTIPLE SELECTIONS.

REPLACE "\_\_" WITH LENGTH OF DESIRED SUSPENSION.

EXAMPLE PART NUMBER: LYR-D-L-DL-35(900)-D3000-DNS-LRW-27K-SC-10-UNV-15MY-PCGY-ACSLV-RWH











# **COLOR SWATCHES**

# LYR-D-L-DL





#### SUSPENSION STRAP



#### POWER CORD/SUSPENSION CABLE



#### **TRIM**



#### **THREAD**



Colors are subject to slight variation from your screen or paper to the finished product. Contact the factory for additional color options.









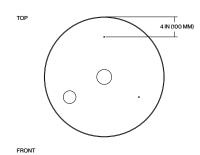
# LAYER DISC

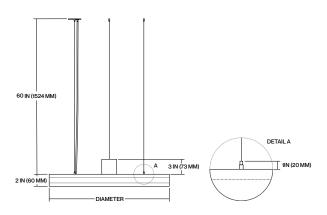
# LYR-D-L-DL

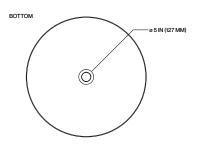
### **LIT - DOWNLIGHT**

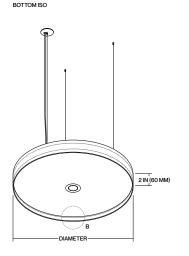
DATE	PROJECT	CAT#	FIXTURE TYPE

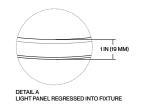
## **DIMENSIONS**

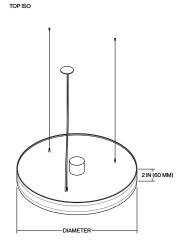












- IMPERIAL DIMENSIONS ARE NOMINAL. ACTUAL DIMENSIONS ARE METRIC.
  ALL STANDARD DIMENSIONS ARE ECO-CONSCIOUS, MAXIMIZING MATERIAL USE AND MINIMIZING WASTE.
  CUSTOM DIMENSIONS RESULT IN EXCESS MATERIAL WASTE.
  PLEASE CONSULT THE FACTORY FOR WEIGHTS SPECIFIC TO CONFIGURATION.





**NOTES** 

# LYR-D-L-DL

DATE	PROJECT	CAT#	FIXTURE TYPE

## ACOUSTIC MATERIAL

OUR PET (POLYESTER) FELT PANELS CONTAIN MINIMUM 60% POST-CONSUMER RECYCLED POLYESTER STAPLE FIBER. IT IS MOISTURE RESISTANT, FIRE RATED, RECYCLABLE, AND AN OUTSTANDING ABSORBER OF ACOUSTIC ENERGY.

- FIRE RETARDANT: ASTEM E84 CLASS A . EN13501 CLASS B
- DECORATIVE: 18 STANDARD COLORS OF 1.5 MM & 16 STANDARD COLORS OF 9 MM
- CONSTRUCTION: 100% POLYESTER FIBER (PET)

## CONSTRUCTION

ACOUSTIC LUMINAIRE COMPRISED OF ≥ 60% RECYCLED PET MATERIAL UTILIZING SEWN CONSTRUCTION TO MAXIMIZE STRENGTH, DURABILITY AND SOUND ABSORBENCY.

## CERTIFICATES/LISTING

TESTED IN ACCORDANCE WITH NEC. ANSI/NFPA 70 STANDARDS, INDOOR USE ONLY. SUITABLE FOR DRY LOCATIONS, IP20, ROHS COMPLIANT. TITLE 24 JA8-2016 FOR 90 CRI CONFIGURATIONS ONLY

FOR LIT UNITS. ETL LISTED IN ACCORDANCE WITH UL STANDARDS.

## **ESTIMATED LIFETIME (LIT ONLY)**

70 = >60.000 HOURS

LUMINOUS FLUX MAINTENANCE LIFE L<sup>70</sup>(9K) BASED ON IES TM-28-147 9000-HOUR TEST  $AT TA = 45^{\circ}C$ 

# **OPTICS (LIT ONLY)**

INJECTION MOLDED, CUT OR EXTRUDED ACRYLIC LENS DESIGNED FOR EFFICIENT AND HOMOGENEOUS LIGHT DISTRIBUTION WITH SUPERIOR COLOR OVER ANGLE PERFORMANCE. BEAM CONTROL AVAILABLE ON SELECT CONFIGURATIONS DOWN TO 15° AND UP TO +90°. OPTICS ARE FIELD CHANGEABLE.

## LED LIGHT ENGINE (LIT ONLY)

LIGHT MODULE INCORPORATES PREMIUM LEDS WITH HEAT SINK TO MAXIMUM LIFETIME AVAILABLE IN 2700K, 3000K, 3500K OR 4000K CCT WITH >90 CRI, COLOR ACCURACY = MINIMUM 2.2X SDCM @ 3000K ±66K ΔUV +0.0004 STANDARD DEVIATION COLOR MATCHING (SDCM) BASED ON ANSI STANDARD C78.377A INDICATING THE VISIBLE VARIANCE IN CORRELATED COLOR TEMPERATURE, ALSO REFERRED TO AS "MACADAM ELLIPSE."

#### MOUNTING

SUSPENDED BY VARIOUS METHODS INCLUDING 1/16" AIRCRAFT CABLE, STRAPS, GRID CLIPS OR 3/8" THREADED ROD (ADAPTERS PROVIDED, THREADED ROD BY OTHERS), AIRCRAFT CABLE IS AVAILABLE IN PRECUT LENGTHS OF 60" (1524 MM) OR CUSTOM LENGTH FROM 24" (600 MM) TO 120" (3048 MM).

FOR LIT UNITS, FABRIC-COVERED POWER CORD IS PROVIDED ALONG WITH A 5" (127 MM) FEED

### CARE

ACOUSTIC PET FELT: REMOVE DUST WITH COMPRESSED AIR, A VACUUM OR LINT ROLLER.

ALUMINUM & POLYMER COMPONENTS: REMOVE DUST AND DEBRIS WITH A CLEAN, DRY, LINT-FREE CLOTH.

### WARRANTY

FIXTURE RATED FOR OPERATION IN CONDITIONED ENVIRONMENTS UP TO 77°F (25°C). FIXTURE IS WARRANTIED TO BE FREE FROM DEFECTS AND/OR FAILURE UNDER NORMAL USE AND PROPER STORAGE FOR FIVE (5) YEARS FROM DATE OF SHIPMENT.

# **DIMMING (LIT ONLY)**

STANDARD 120-277V CONSTANT CURRENT DRIVER INCLUDES 0-10V ANALOG DIMMING TO 1%

OPTIONS FOR LUTRON ECOSYSTEM AT 120/277V, TRIAC/ELV DALI, DMX, AND WARM DIM AVALIABLE ON SELECT PRODUCTS, CONSULT FACTORY.

## **ELECTRICAL (LIT ONLY)**

HIGH QUALITY CLASS PISOLATED POWER SUPPLY WITH UNIVERSAL (120-277VAC) AND 347V INPLIT VOLTAGE MEETS UL OPERATION RATING DRY & DAMP (IP40) MAX 185°F (85°C) FOR 50,000 HOUR LIFE. LUMINARIES ARE PRE-WIRED WITH FACTORY INSTALLED BRANCH CIRCUIT WIRING

POWER FACTOR:

- 0.95 @ 120VAC
- 0.90 @ 277VAC - 0.90 @ 347VAC

FOR FIXTURES SPECIFIED WITH AN EMERGENCY BATTERY/DRIVER: 6W-20W INTEGRAL BATTERY (OUTPUT DEPENDENT) WITH SELF-TESTING/METAL TEST SWITCH/INDICATOR LIGHT (BI-COLOR). UP TO 15% OF TOTAL LUMEN OUTPUT FOR A MINIMUM OF 90 MINUTES. LISTED TO UL924 AND TESTED TO CSA 22.2 NO.141 FIELD OR FACTORY INSTALLATION (INDOOR AND DAMP). OUTPUT CLASS 2 COMPLIANT. INPUT CEC TITLE 20 COMPLIANT.

CONSULT FACTORY FOR SPECIFIC PRODUCT CONFIGURATIONS.











