


FOUR STEPS TO HAIR COLOR CERTIFICATION:

Ask your salon owner to endorse you Submit owner's form on PurePro™ with your audition application. STEP 2 Apply for a regional audition Ask your SDP or local Technical Education Specialist for the unique link to register. Brush up on the curriculum for your learning path See reverse side for the recommended progression of Hair Color courses. STEP 4 _____ Audition!

Auditions are planned based on a regional "as-needed" basis.

HAIR COLOR

Master the Aveda Hair Color categories and learn the technical knowledge and skills you need. This path consists of four levels of self-guided, virtual and live training. Here's your starting point! Complete as many as you can to set yourself up for success in your pursuit of mastery toward your goal to PurefessionalTM.



HAIR COLOR

Level One: Aveda Foundations

Connect Aveda

Beyond the Salon

Texture for Retail

Texture Talk

Level Two: Domain Proficiency

Styling Essentials

Hair Color Systems

Hair Color Solutions

Full Spectrum Deep

Art and Science of Hair Color Set

Level Three: Mastery

Balayage Unlimited

Master your Mix

Alchemy of Hair Color

Color Craft

Texture Color

Educator Path:

YOUR NEXT LEVEL:

AVEDA PUREFESSIONAL™ CERTIFICATION

Are you a natural mentor?
A passionate artist who loves Aveda?
A team player who is always learning?
Enrolled in an Aveda educator path?

Join this community and watch more doors open.







FOUR STEPS TO HAIR CUT & STYLE CERTIFICATION:

STEP 1

Ask your salon owner to endorse you

Submit owner's form on PurePro™ with your audition application.

STEP 2

Apply for a regional audition

Ask your SDP or local Technical Education Specialist for the unique link to register.

STEP 3 _____

Brush up on the curriculum for your learning path

See reverse side for the recommended progression of Hair Cut & Style courses.


STEP 4 _____

Audition!

Auditions are planned based on a regional "as-needed" basis.

HAIR CUT & STYLE

Focus on the key principles required to create classic haircuts and the blow-drying and styling techniques for a perfect finish. In this learning path, you will complete four levels of self-guided, virtual and live training.



HAIR CUT & STYLE

Level One: Aveda Foundations

Connect Aveda

Beyond the Salon

Texture for Retail

Texture Talk

Level Two: Domain Proficiency

Styling Essentials

Core Cutting I

Texture Cut

Level Three: Mastery

Core Creative Cutting

Curl Contemporary

Core Cutting II

Educator Path:




FOUR STEPS TO TEXTURE CERTIFICATION:

Ask your salon owner to endorse you Submit owner's form on PurePro™ with your audition application. STEP 2 Apply for a regional audition Ask your SDP or local Technical Education Specialist for the unique link to register. STEP 3 Brush up on the curriculum for your learning path See reverse side for the recommended progression of Texture courses. STEP 4 _____ Audition!

Auditions are planned based on a regional "as-needed" basis.

TEXTURE

This four-course series—an exclusive in the industry—features the most sought-after results in styling natural hair from Aveda's top texture experts. You'll gain the knowledge and technical skills you need to create beautiful styles for guests embracing their natural texture and living their best curly life.



TEXTURE

Level One: Aveda Foundations

Connect Aveda

Beyond the Salon

Texture for Retail

Texture Talk

Level Two: Domain Proficiency

Styling Essentials

Texture Essentials

Texture Style

Texture Cut

Texture Color

Level Three: Mastery

Braids, Knots & Rods

Educator Path:



FOUR STEPS TO SKIN CARE CERTIFICATION:

STFP 1

Ask your salon owner to endorse you

Submit owner's form on PurePro™ with your audition application.

STEP 2

Apply for a regional audition

Ask your SDP or local Technical Education Specialist for the unique link to register.

STEP 3 _____

Brush up on the curriculum for your learning path

See reverse side for the recommended progression of Skin care courses.

STEP 4 _____

Audition!

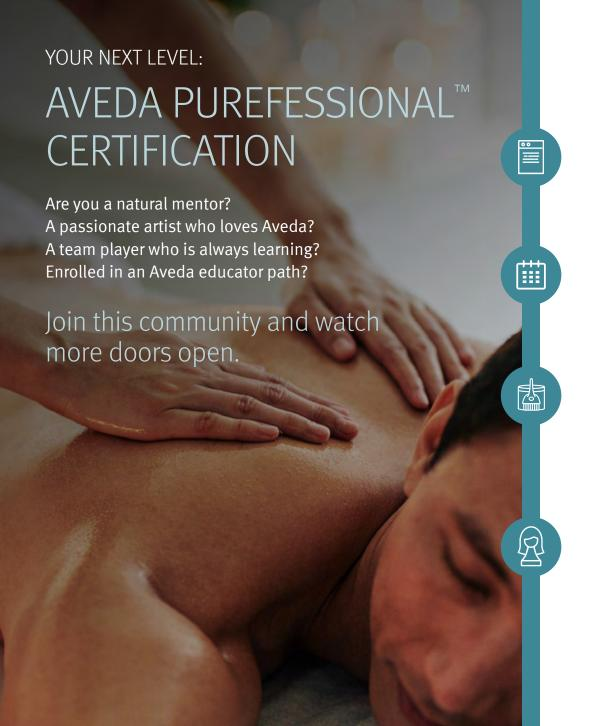
Auditions are planned based on a regional "as-needed" basis.

SKIN

Focus on the key principles required to understand and care for skin care needs to best service within the treatment rooms. In this learning path, you will complete four levels of self-guided, virtual and live training.



SKIN Level One: Aveda Foundations Connect Aveda Beyond the Salon Level Two: Domain Proficiency Professional Service Foundations Deconstructing the Facial Professional Product Knowledge Level Three: Mastery Exfoliation Design **Design Theory** Plant Stem Cell Acid Facials Energizing Eye Treatment Five Phase Face Massage **Educator Path:** Adult Learning and Facilitation Principles of Education



FOUR STEPS TO MASSAGE CERTIFICATION:

STEP 1

Ask your salon owner to endorse you

Submit owner's form on PurePro™ with your audition application.

STEP 2

Apply for a regional audition

Ask your SDP or local Technical Education Specialist for the unique link to register.

STEP 3

Brush up on the curriculum for your learning path

See reverse side for the recommended progression of Massage courses.


STEP 4 _____

Audition!

Auditions are planned based on a regional "as-needed" basis.

MASSAGE

Focus on the key principles required to provide professional massage services tailored to your guests' unique needs. In this learning path, you will complete four levels of self-guided, virtual and live training.



MASSAGE

Level One: Aveda Foundations

Connect Aveda

Beyond the Salon

Level Two: Domain Proficiency

Professional Service Foundations

Level Three: Mastery

Stress-Fix™ Body Massage

Chakra™ Balancing Massage

Advanced Massage Techniques Foot Reflexology I

Advanced Massage Techniques Foot Reflexology II

Educator Path:



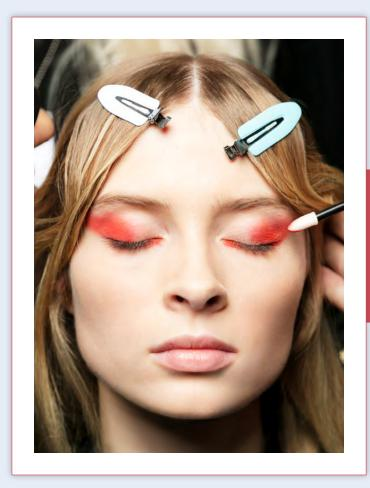
FOUR STEPS TO MAKEUP CERTIFICATION:

Ask your salon owner to endorse you Submit owner's form on PurePro™ with vour audition application. STEP 2 Apply for a regional audition Ask your SDP or local Technical Education Specialist for the unique link to register. STEP 3 Brush up on the curriculum for your learning path See reverse side for the recommended progression of Makeup courses. STEP 4 ______ Audition!

Auditions are planned based on a regional "as-needed" basis.

MAKEUP

Focus on the key principles required to enhance natural beauty and create runway-ready makeup looks. In this learning path, you will complete four levels of self-guided, virtual and live training.



MAKEUP

Level One: Aveda Foundations

Connect Aveda

Beyond the Salon

Texture for Retail

Texture Talk

Level Two: Domain Proficiency

Face to Face

Brows that Wow

Level Three: Mastery

Advanced Face to Face

Color Connections

Ageless Beauty

Techniques for the Bride

Balancing Beauty

Educator Path:



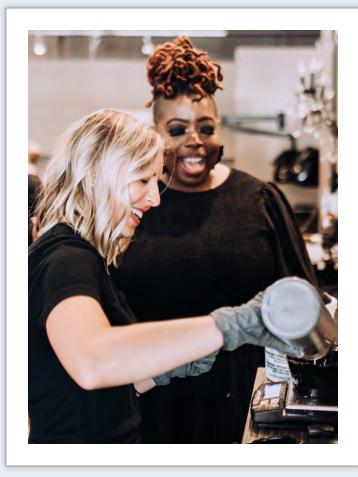
FOUR STEPS TO CULTURE AND LEADERSHIP CERTIFICATION:

STEP 1 Ask your salon owner to endorse you Submit owner's form on PurePro™ with your audition application.	
STEP 2 Apply for a regional audition Ask your SDP or local Technical Education Specialist for the unique link to register.	
STEP 3 Brush up on the curriculum for your learning path See reverse side for the recommended progression of Culture and Leadership courses.	
STEP 4Audition!	

Auditions are planned based on a regional "as-needed" basis.

CULTURE AND LEADERSHIP

Focus on the key principles required to create a strong Aveda culture and foster leadership within your salon team. In this learning path, you will complete four levels of self-guided, virtual and live training.



CULTURE AND LEADERSHIP

Level One: Aveda Foundations

Connect Aveda

Beyond the Salon

Texture for Retail

Texture Talk

Level Two: Domain Proficiency

Behind the Scenes: Haircare

Behind the Scenes: Hair Styling

Behind the Scenes: Skincare

Level Three: Mastery

Aveda Service: Points of Difference

Aveda Service: Customizing your Guest Conversation

Aveda Service: Effective Consultations

Aveda Service: Holistic Recommendations

Educator Path: