

Total Area:

282 sqm - 3030 sqft

Ground floor:

7.38 x 12.70 mt / 24.21 x 41.66 ft

ceiling height: 3.33 m / 10.92 ft

First floor:

10.90 x 12.70 mt / 35.76 x 41.66 ft

ceiling height 11 m / 36.08 ft

Second floor mezzanine:

10.90 x 4.20 mt / 35.76 x 13.77 ft

Power:

Ground floor:

4x 13, 1x 32 and 1x 63 amp power outlets Illumination adjustable gallery spot lights

First floor:

8x 13amp, 3x 16 amp, 2x 32 amp, and 1x 63 amp illumination vintage lamps / daylight

Second floor mezzanine:

10x 13 amp and 6x USB charge power outlets. illumination adjustable gallery spot lights / daylight

Access:

Ground floor:

double door on street level

Upper floors:

via stairs only

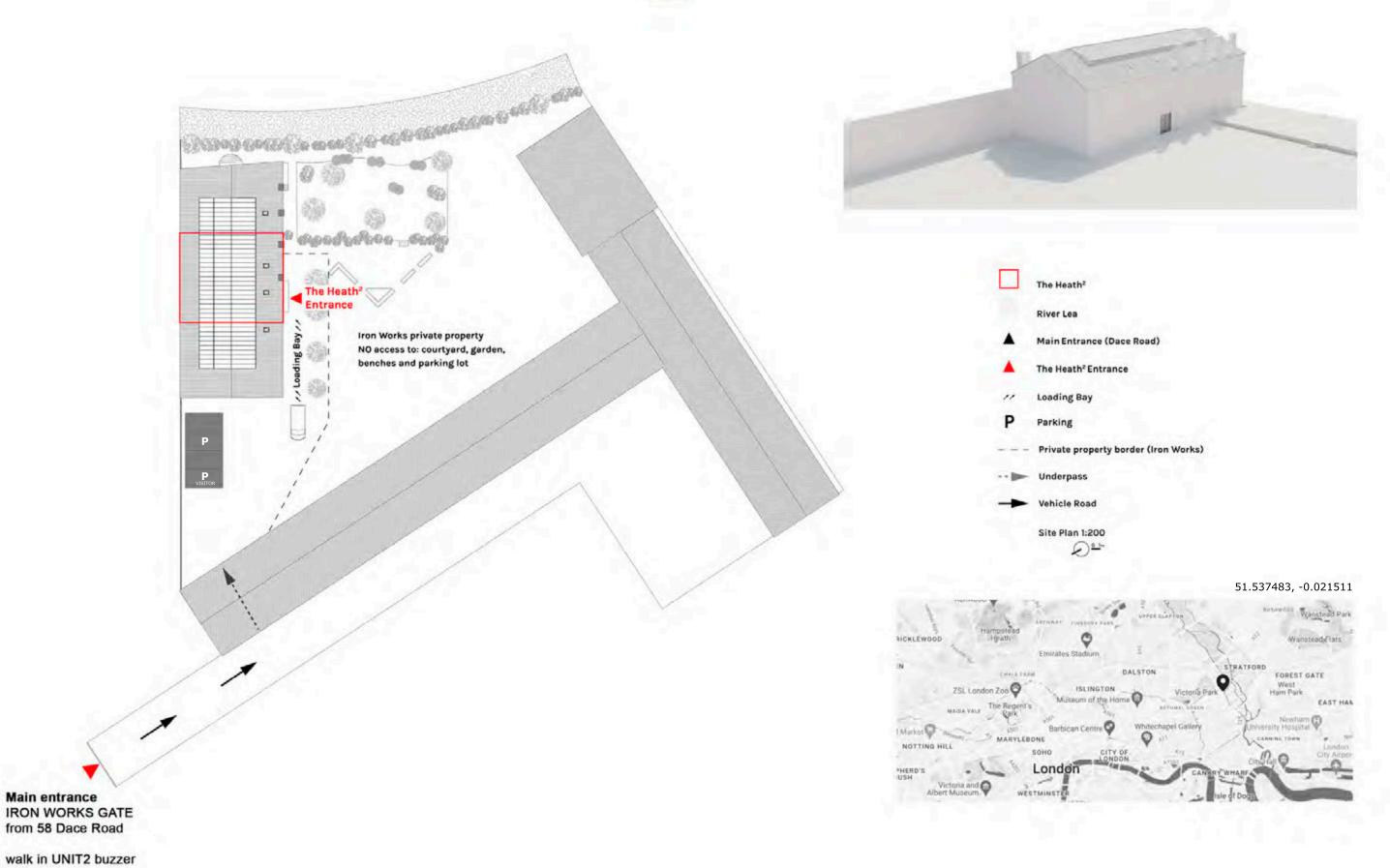
Studio Capacity:

30 / 60 people

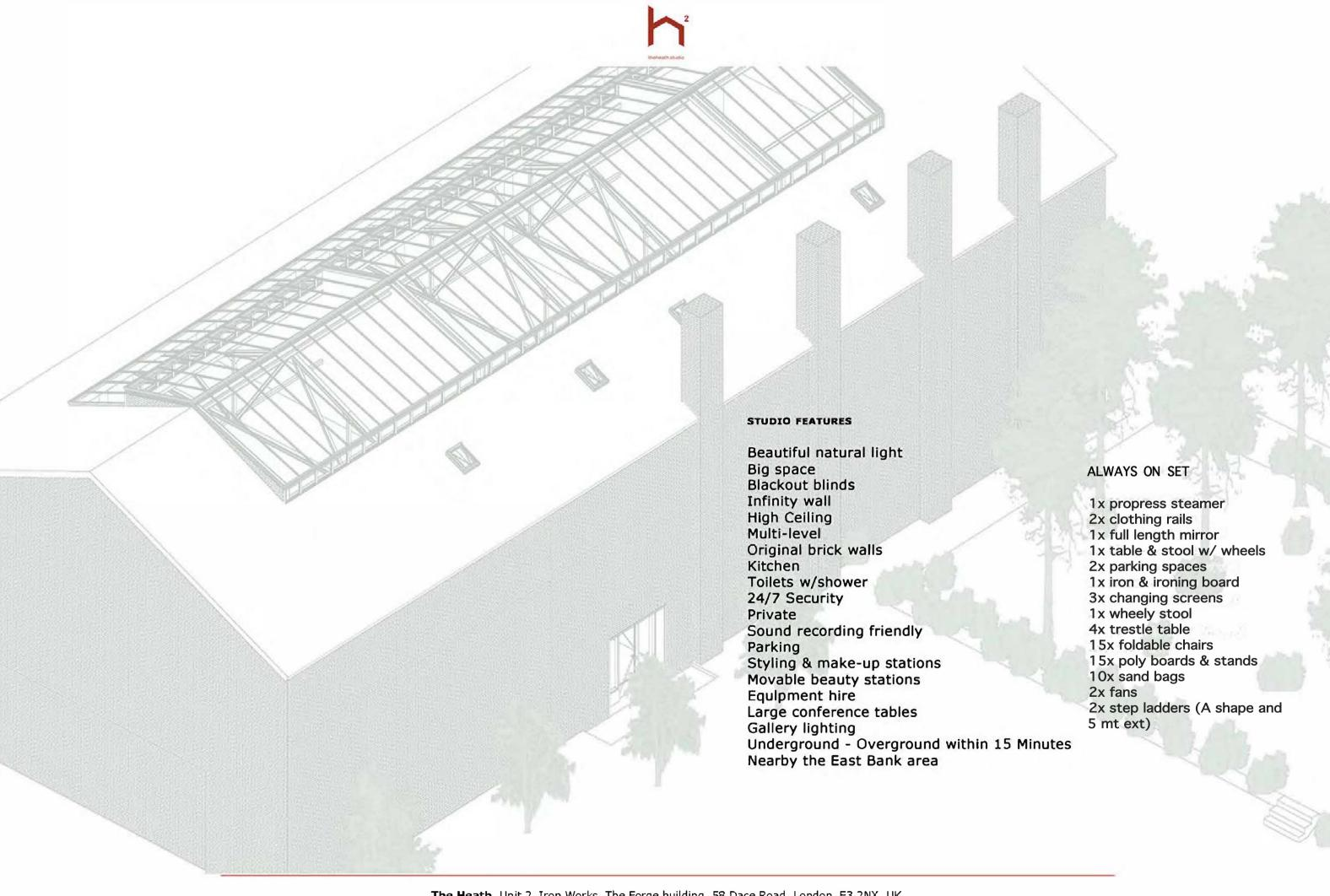
Internet:

500MB / 500MB fiber - wifi connection





Main entrance





THE HEATH²

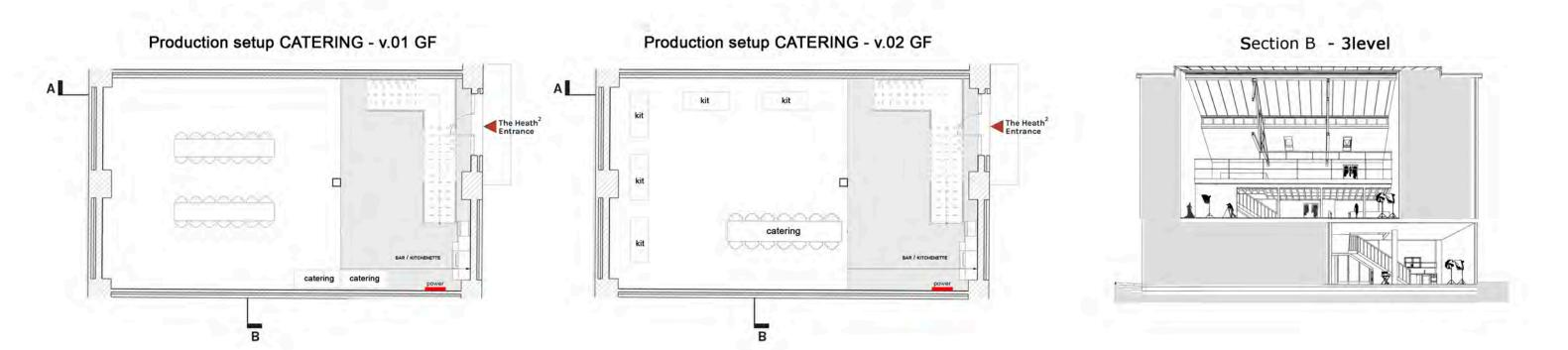
GROUND FLOOR STUDIO - AREA SETUP

94 sqm - 1009 sqft

 $7.38 \times 12.70 \text{ mt} / 24.21 \times 41.66 \text{ ft}$ ceiling height: 3.33 m / 10.92 ft

Power:

4x 13, 1x 32 and 1x 63 amp power outlets adjustable spot lights.





hard trude

Power:

10x 13 amp and 6x USB charge power outlets.

power link to 32 amp on 1st floor.

adjustable spot lights.

THE HEATH²

MEZZANINE 2ND FLOOR - AREA SETUP

46 sqm - 493 sqft

10.90 x 4.20 mt / 35.76 x 13.77 ft

ceiling height: 3.33 m / 10.92 ft

Production setup CATERING - v.06 M Production setup CATERING - v.07 M Section B - 3level Production setup STYLING & BEAUTY - v.08 M Production setup STYLING & BEAUTY - v.09 M Production setup GREENROOM - v.10 M beauty area Second Floor Plan