Visual Design Concepts for ui designers

Hierarchy

Visual hierarchy helps designers organize and prioritize content in a way that makes it easy for viewers to understand. By combining design elements such as size, color, contrast, typography, spacing, and composition you can create a visual flow that guides the viewer's eye through the content. This helps ensure that the most important information is presented first and that secondary content is presented in a way that is easy to understand.

To create an effective visual hierarchy, think about what information is most important to your viewers and then use tools such as size, color, contrast, and negative space to structure your content.



Heading Heading Heading

Body copy

Typography


Headings are an important part of any design. Choose fonts that are easy to read on screen. It's a good idea to start with three levels in your typographic hierarchy and add others as you need them. Choose typeface categories and styles carefully and make sure that your text is large enough; 14px is a good starting point for body copy.

Balance is how elements such as shapes, colors, and

Balance & Scale

text are distributed to create a sense of equilibrium and coherence. It helps ensure that no single element dominates the design, but rather, there is an overall visual equilibrium. In UI design we're most focused on symmetry. **Scale** is responsible for creating a visual hierarchy

among elements of your design. It tells viewers which elements to look at, in what order to look at them, and what's most important to focus on.



Negative space, also known as white space, is the

Negative Space


empty area around, between, and inside design elements. It helps create balance, contrast, and visual hierarchy in a design. Negative space can be any color, texture, or pattern, and it can be used to guide the viewer's eye through the content. In UI design, negative space is a big factor in high usability and navigability of the interface.


Proximity refers to the placement of elements close to one another to create a visual relationship between them. It helps organize information and create a

Proximity & Repetition

sense of hierarchy in the design. Proximity can be used to group related elements together and separate unrelated elements. Repetition involves repeating visual elements such as color, shape, or typography to create a sense of unity

and consistency in the design. Repetition can be used to create patterns, and establish a visual rhythm.





elements relative to one another or a common baseline to achieve a structured, cohesive, and easily navigable

Alignment

interface. UI designers may use a column or grid system to help with alignment; this is particularly helpful when designing responsive interfaces.

Alignment is a way for designers to create a sense of order, balance, and visual appeal. It involves positioning


visual hierarchy, establish brand identity, and evoke emotions. However, it is important to use color with caution, as too many colors or poor color choices can

lead to visual clutter and confusion. Contrast refers to the difference between two elements in a design, such as between text and background.

Color and contrast are two critical components to a successful UI design. Color can be used to create a

High contrast can improve readability and accessibility, while low contrast can make it difficult for users to distinguish between different elements. When choosing colors you should always check to make sure that your colors meet WCAG accessibility requirements using the WebAIM color contrast checker or a similar tool.

https://webaim.org/resources/contrastchecker/



$\overline{\mathbb{I}}$ 面 面

Cancel

Consistency Consistency refers to maintaining uniformity in various elements across a digital platform. This uniformity includes colors, fonts, icons, navigation, and even terminology. The consistency design principle states

that a user interface should be consistent in its language, look and feel, and behavior. This means that the user should be able to use the same language, terminology, and interactions throughout the product, without having to learn new things every time they encounter a new screen or feature. Consistent designs can reduce cognitive load,

increase efficiency, build trust, and support scalability.