

Team Manager Matchday Guide

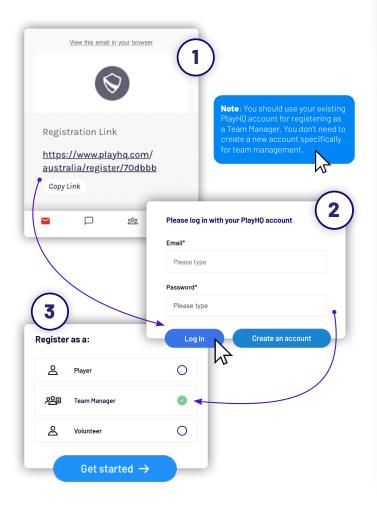
APRIL 2022

	Public View	Manage			
🔒 Manage	nent access is open. Open fro	m 06 Apr 2022, 10:00AM uni	til 09 Apr 2022, 10:00AM		
SENIORS				FINAL	
Bulldog	s — 51 8.3	44 7.2	Lions		
10:00 AM, Wednesday, 06 Apr 2022	Tatura Park / Tatura Par	rk 🍸 Tatura Footba League, 2022	ll Netball 🛃 Down	load Game Sheet	·
PERIOD SCORES				0	
END OF PERIOD	01	02	03	04	
e Bulldogs	-	-	-	-	

Thank you so much for putting your hand up to be a Team Manager, it's people like you that keep clubs running.

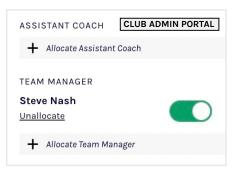
This document is designed to guide you through using PlayHQ to successfully complete your Team Manager tasks on matchday.

Before we tackle your matchday day to-do list, you'll need to ensure you've registered as a **Team Manager** to PlayHQ.



Checklist **Pre Game** Login to PlayHQ Select your team for matchday Allocate player positions Print your team sheet Delegate person to cut oranges **During Game** Enter quarter by quarter scores Post Game Enter game result Enter best players Enter goal kickers Enter club award votes

Pre Game



Admin allocates Team Manager

Ensure that your club administrator has allocated you as Team Manager.

The Team Manager toggle O must be turned on to enable management access.



Select your team for matchday

Navigate to your upcoming match and toggle to Manage. You'll be granted access to Select Team ahead of matchday.

🛕 Important

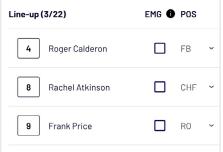
- If you do not have this access, you'll need to touch base with your club administrator to enable team management access.
- 2. Administrators must have allocated players to your team in order for you to select players to match line-up.
- **3.** Adding players to a line-up must be done each game.
- **4.** You may not have access to edit opposition team line-ups. This is a league setting.

Please type		
Password*		
Please type		

Login to PlayHQ

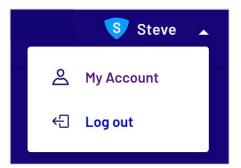
Login via **playhq.com/login** using your PlayHQ credentials.

Yet to sign up? Revert back to the previous page for step by step guide on signing up as a Team Manager.



Allocate player positions

Under the **POS** heading, drop down the position of each player. If player positions option is unavailable, the likely scenario is that your league wouldn't have activated the player positions setting. Same applies for emergency players.



Navigate to My Teams

In the top right hand corner, drop down the menu and click My Account. Find the team you are managing then proceed to the upcoming match.



Print your team sheet

Select **Download Game Sheet** to export as a printable PDF. Don't forget that games can also be scored electronically.

You're all ready, now it's time to delegate the orange cutting before the big game.

Checklist

- Pre Game
- 🗹 Login to PlayHQ
- Select your team for matchday
- MIlocate player positions
- Print your team sheet
- ☑ Delegate person to cut oranges



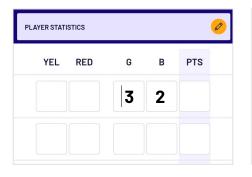
During and Post Game



Uowni Lowni	oad Game Sheet
	Ø
Q3	Q4
-	-

Enter quarter by quarter scores

You have the option to enter quarter by quarter scores however if you're too entrenched in the match, it's fine to just enter the scores at the games end. Within team management game centre, enter in the qtr by qtr results. Click the \swarrow icon that's adjacent to **Period Scores**. If using electronic scoring, there is no need to do this.



Enter goal kickers

Click on the edit icon \swarrow that is adjacent to the **Player Statistics** heading. Enter the goals and behind for each player. If using electronic scoring, there is no need to do this.

		Edit Game	Results 🖉		
		Bulldogs	Lions		
8	3	51	7	2	44
TOTAL GOALS	TOTAL BEHINDS	PTS	TOTAL GOALS	TOTAL BEHINDS	PTS
		Update Changes	Cancel		

Enter game result

Once the game is complete, click Edit Game Results to enter final scores. Even if you have entered the quarter by quarter scores, you will need to finalise the match via Edit Game Results. It's important to note that your league will set how many hours after game start time that the scores can be entered. If using electronic scoring, there is no need to do this.

BEST PLAYERS (0/6)	Ø
Best Players (1/6)	
Select best players from the lineup in order of best (position 1), second best (position 2), the public participant site.	() and so on. Best players will be published to
Roger Calderon	÷
Player 2	
Please select	
Nayer 3	
Please select	

Enter best players

Click on the edit icon \checkmark that's adjacent to **Best Players** heading. select the best players from the game in order of best, second best and so on. The league deciphers how many best players can be entered ranging from 1 to 6.



Enter club award votes

if your club has enabled club awards, click the three dots : that appear in the top right of team management game centre. Click the 🖉 icon to give votes to players.

Do note that club awards is different to best players. Awards can only be viewed by club admins whilst best players is public.



You're all done, canteen time

Dim sims, hot dogs, killer pythons, whatever tickles your fancy, treat yourself, you've earned it.

by	Checklist
	During Game
	🗹 Enter quarter by quarter scores
	Post Game
	🗹 Enter game result
6	🗹 Enter best players
	🗹 Enter goal kickers
	M Enter club award votes





Electronic scoring guide

SCORE.PLAYHQ.COM

< Back	Pieyt© 3rd Quarter 11:26				Pause /				
Team A		8	0	48	Team B		7	1 Z	43
Line-Up	YELLOW	RED	GOAL	BEHIND	Line-Up	YELLOW	RED	GOAL	BEHIND
10 Keith Travis	0	0	1	0	2 Len Mclean	0	0	1	1
1) Whitney Odom	0	0	4	0	5 Georgia Weber	0	0	0	0
22 Karyn Berg	0	0	2	0	11 Christina Cohen	0	0	2	0
24 Louis Benson	0	0	0	0	22 Jo Jacobs	0	0	1	0
32 Kalia Lee	0	0	1	0	23 Kimberley Bartlett	0	0	2	0
45 Ava Jarvis	1	0	0	0	35 Amy Frost	0	0	0	0
C Edit					C Edit				
Coaching Staff					Coaching Staff				
+ Add					+ Add				
Event Log			6	1	Card				

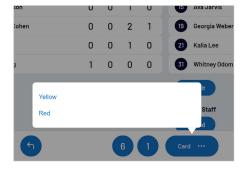
Cancel	Add P		
		Sharks	
Roster	Refresh	Line-up	
Kimberley Bartlett	•	Select players from the roster to add them to the line-up.	
C Louis Benson	•		
Karyn Berg	•		
Christina Cohen	•		
Amy Frost	•		
Jo Jacobs	0		

Managing the lineup

Select + Add or real on a team to bring up the lineup editor.

Click on \bigcirc or \bigcirc to move players in and out of the lineup.

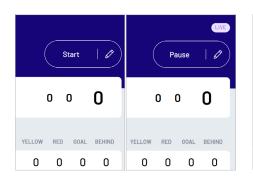
To add a fill-in, click **ADD FILL-IN** and provide required player information.



Adding cards

Cards can be added by:

- Clicking on a player or team, then selecting the card type, OR
- Clicking on the card type, then selecting a player or team.

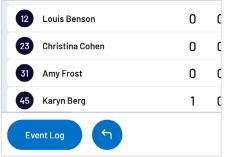


Editing the clock & starting periods

Click **START** to kick-off the next period. The clock will automatically begin counting down. The current period will show next to the clock.

Edit the clock by clicking the 🧪 icon.

When the clock has run down the period will automatically end.



Undo and event log

Click on **EVENT LOG** to view a full history of the games events.

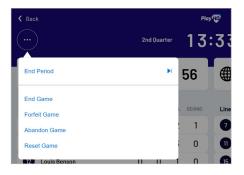
Click on the 숙 to undo the last score or card.

W				~~	¥	
Line-Up	YELLOW	RED	GOAL	BEHIND	Line-	Up
8 Jo Jacobs	0	0	2	1	7	Len Mclea
10 Kimberley Bartlett	0	0	3	0	0	Keith Tra
12 Louis Benson	0	0	1	0	15	Ava Jarvi
23 Christina Cohen	0	0	2	1	19	Georgia V
31 Amy Frost	0	0	1	0	21	Kalia Lee
45 Karyn Berg	1	0	0	0	31	Whitney (
Event Log			6	1	Carc	

Adding scores

Scores can be added by:

- Clicking on a player or team, then selecting the score OR
- Clicking on the score type, then selecting a player or team.



Finalising a game

Click on the menu on the top left of screen, and select **END GAME**.

Click **SUBMIT** to confirm the result and enter the Pin to complete the match.